

System Preferences Tool Rights

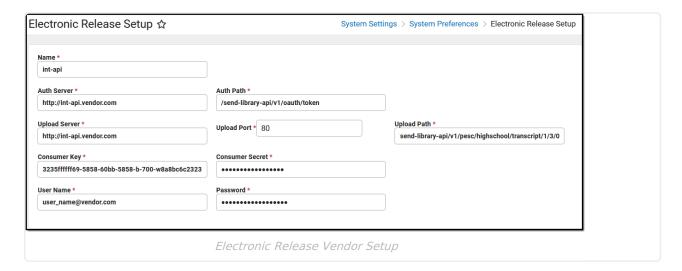
Last Modified on 06/11/2025 9:56 am CDT

The **System Preferences** module contains a variety of tools primarily used by system administrators to perform functions such as selecting how various options in Campus function (student numbers, enrollment behaviors, etc.). Grade reporting related tools might also be used by curriculum managers to perform tasks such as defining different types of report cards and the comments teachers can use when reporting grades.

To learn more about these tools and how they are used, see the articles in the <u>System Preferences</u> category.

Electronic Release Setup

Administrators configure Electronic Release Setup to work with eTranscript vendors that use electronic release API to establish connections for electronic release of student transcripts.

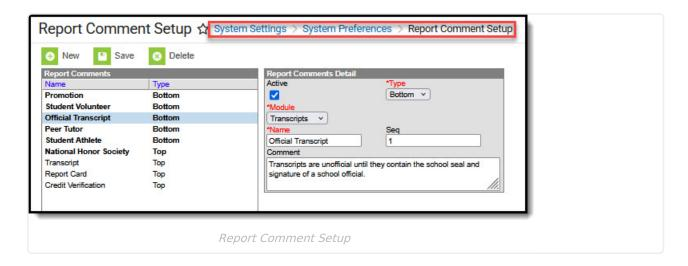


Grade Reporting Related Tools

Report Comment Setup

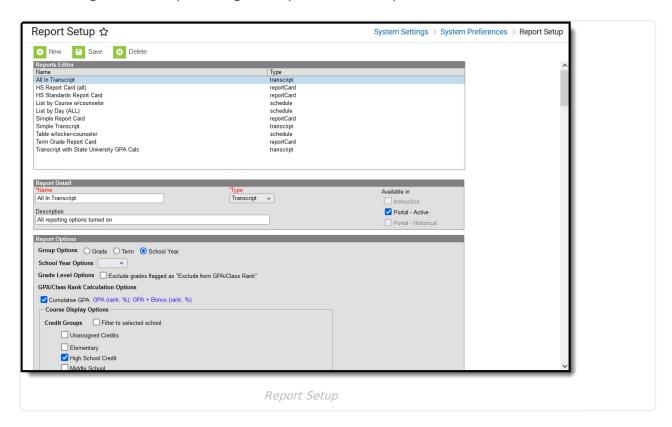
The Report Comments tool allows districts to add customized text that will appear on printed student reports. These comments can be school or district specific, or even state specific.





Report Setup

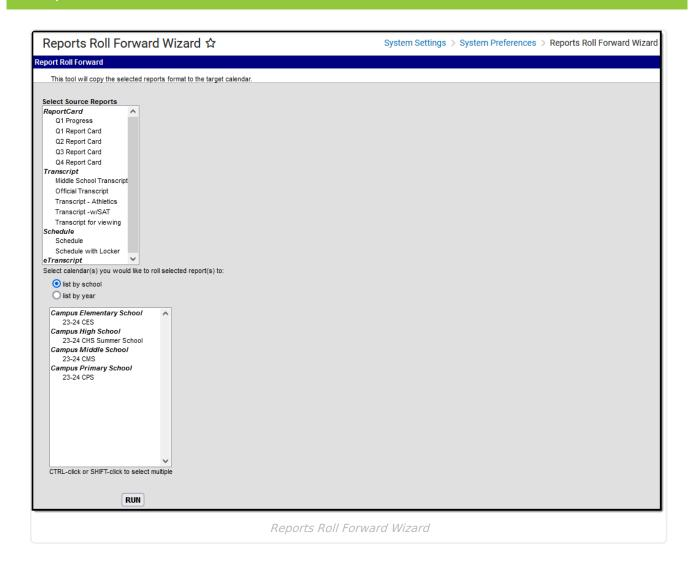
Districts can use this tool to pre-select options for Report Cards, Transcripts and Schedules. Users select and generate the pre-configured reports from a drop list.



Reports Roll Forward Wizard

Administrators use this tool to select reports created in Report Setup and copy them to other calendars within the district.

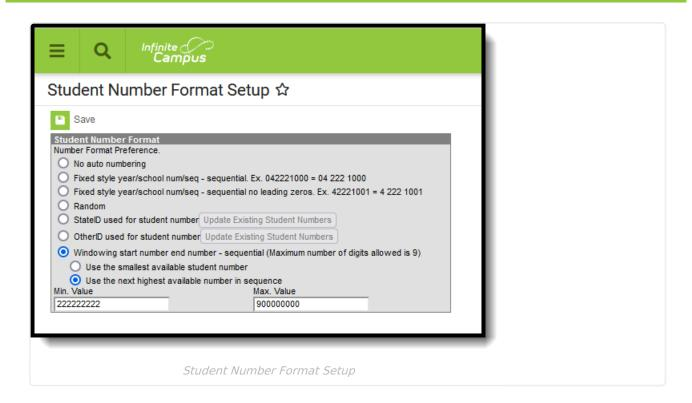




Student Number Format Setup

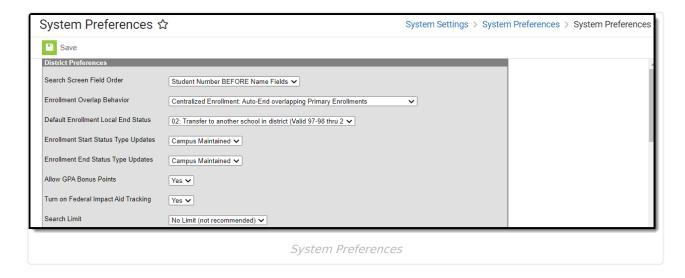
Administrators use this tool to select the local student number format to be used when a student is enrolled in the district.





System Preferences

System Preferences allow for the configuration of settings for general use of Infinite Campus. These preferences should only be modified by a district administrator, as modifications affect system operations. Additional preferences may be contained within the module to which they relate.



Available Tool Rights

Typically, only system administrators use these tools and already have administrator level access.

▶ Click here to expand...



•	System Preferences	☐ All	Read	Write	Add	Delete
	Acceptable Use Policy	☐ All	Read	Write	Add	Delete
	Electronic Release Setup	☐ All	Read	☐ Write	\Box Add	Delete
	Report Comment Setup	☐ All	Read	☐ Write	\bigcirc Add	Delete
	Report Setup	☐ All	Read	Write	Add	Delete
	Reports Roll Forward Wizard	☐ All	Read	Write	Add	Delete
	Student Number Format Setup	☐ All	Read	☐ Write	\Box Add	Delete
	System Preferences	☐ All	Read	Write	☐ Add	Delete

Tool	R	w	A	D
Electronic Release Setup	View existing values.	Modify existing values.	N/A	N/A
Report Comment Setup	View existing comments.	N/A	Modify and create new report comments.	Delete report comments.
Report Setup	View existing reports.	Modify existing reports.	Create new reports.	Delete reports.
Reports Roll Forward (users must also have calendar rights to source and destination calendars)	Roll forward reports.	N/A	N/A	N/A
Student Number Format Setup	3		N/A	N/A
System Preferences	View existing values.	Modify preferences.	N/A	N/A

Suggested User Groups

Typically, users of this tool have already been assigned one or more Product Security Roles that grant administrative-level access; therefore, a user group assignment is not necessary.

If your district's needs are different, you may choose to create a group that meets those needs.

See <u>User Groups and Suggested Roles</u> for more information.

