

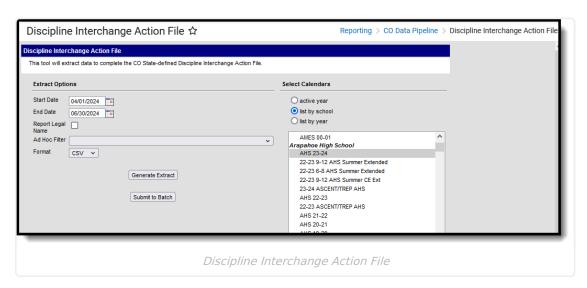
# Discipline Interchange Action File (Colorado)

Last Modified on 07/24/2025 3:32 pm CDT

Report Logic | Report Editor | Generate the Report | Report Layout

Tool Search: Discipline Interchange Action File

The Discipline Interchange Action File captures students who have a Behavior incident in the selected calendar and includes information on the behavior event and the resulting disciplinary action (behavior resolution) for each incident.



**Read** - Access and generate the Discipline Interchange Action File.

Write - N/A

Add - N/A

Delete - N/A

For more information about Tool Rights and how they function, see the **Tool Rights** article.

### **Report Logic**

Information reports from the student's primary enrollment record as of the entered Effective Date.

- When the student does not have an active enrollment in the selected calendar, the most recent primary enrollment record is used.
- When there is more than one primary enrollment in the selected calendar, the latest Enrollment Start Date determines which enrollment reports.
- When the start dates are all the same, the enrollment with the highest enrollmentID reports.
- All Enrollment Service Types (Primary, Partial, Special Ed) report.

One record per student per resolution ID reports.



State Exclude logic is enforced. Students are not reported, even when they meet the above requirements when:

- The Enrollment is marked as State Exclude or No Show.
- The Grade level of enrollment is marked as State Exclude.
- The selected Calendar is marked as State Exclude.

Only state-mapped resolutions are reported for the student listed as the Offender in the Behavior Event Participant editor.

Only Behavior Responses with a value of M: Mechanical Restraint, P: Physical Restraint and S: Seclusion report.

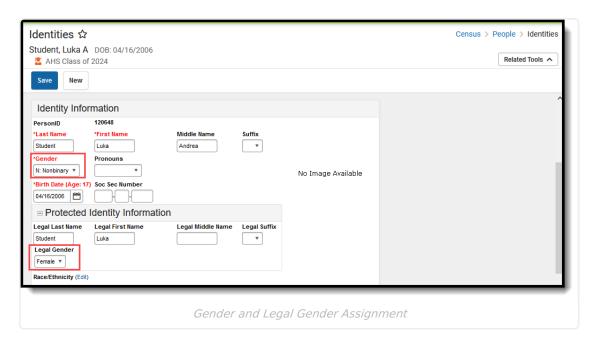
#### **Non-Binary Reporting**

Schools can assign students a gender of M: Male, F: Female or N: Non-binary. This is done on the <u>Identities</u> tool and/or the <u>Demographics</u> tool.

Data Pipeline Extracts and other required extracts use the Legal Gender field included in the Protected Identity Information to report student identity information.

To properly record a gender of N: Non-Binary, on the Identities tool:

- 1. Assign the **Gender of N: Non-Binary** in the standard identify fields.
- 2. Assign the **Protected Identity Information Legal Gender** field to M: Male, F: Female or N: Non-Binary.
- 3. Save the record when finished.





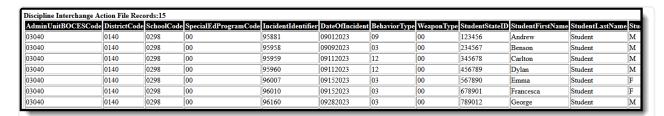
# **Report Editor**

Data Element	Description
Start Date	Indicates the start date by which to report behavior events. At least one day of the Behavior Incident must fall within or on the start and end date.
	Dates are entered in <i>mmddyy</i> format or use the calendar icon to select a date.
End Date	Indicates the end date by which to report behavior events. At least one day of the Behavior Incident must fall within or on the start and end date.
	Dates are entered in <i>mmddyy</i> format or use the calendar icon to select a date.
Report Legal Name	When marked, reports the student names from the Protected Identity Information entered on the student's Identity record.
Ad hoc Filter	When chosen, only those students included in the selected ad hoc filter are reported in the extract, if they meet the requirements of the extract.
Format	Determines the layout of the report. Choose either CSV or HTML.
Calendar Selection	Select at least one calendar from which to report student discipline information.
Report Generation	Use the <b>Generate Extract</b> button to display the results of the extract immediately. When there is a larger data set being reported, use the <b>Submit to Batch</b> option to choose when the extract generates (after or before school hours, etc.). See the <u>Batch Queue</u> article for more information.

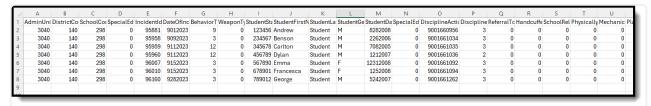
## **Generate the Report**

- 1. Enter a **Start Date** and **End Date**.
- 2. Mark the **Report Legal Name** checkbox, if desired, to return the student's Legal Name.
- 3. If desired, select an **Ad hoc Filter** to report only those students included in that filter.
- 4. Select the desired Format, either CSV or HTML, from the dropdown list.
- 5. Select at least one **Calendar** from which to report discipline records. Calendars can be chosen by active year, by school name or by year.
- 6. Click the **Generate Extract** button or the **Submit to Batch** button. The report displays in the selected format.





Discipline Interchange Action File - HTML Format



Discipline Interchange Action File - CSV Format

# **Report Layout**

All name fields (student names, guardian names, staff names) and Course Names can only include alphabetic letters, numbers, periods, hyphens, and apostrophes. Any special characters (accent marks, etc.) will be removed and replaced with the corresponding letter.

Data Element	Description	Location
Admin Unit/BOCES Code	The Administrative Unit Code assigned to the school by the Colorado Department of Education.  This must be a valid Administrative Unit/State Operated Program Code and be the 5-digit code representing the AU/SOP submitting the data.  This code must match the Administrative Unit/State Operated Code referred to in the file name.  When this field is not populated, 00000 reports.  Numeric, 5 digits	School Information > School Detail > Admin Unit Code  School.adminUnitCode



Data Element	Description	Location
District Code	Reports the district number assigned to the school district by the Colorado Department of Education.  Numeric, 4 digits	District Information > District Information > State District Number  District.number
School Code	Reports the number assigned to the school building by the Colorado Department of Education.  This value reports from the student's active enrollment on the date of the incident. When the student has more than one active enrollment, the value reports from the Primary enrollment.  When a student has a Special Education Attendance Code of 31: Administrative Unit OR 32: State-Operated Program, the four-digit code reports from the Serving District field.  For all other students:  The Service Agency/Facility code reports, when populated.  When the Service Agency/Facility code field is not populated, the School of Accountability reports, if populated.  When the School of Accountability field is not populated, the School Number reports.  When all of these fields are	Enrollments > State Reporting Fields > Serving District  Enrollment.serviceDistrict  Enrollments > Special Education Fields > Service Agency/Facility Code  Enrollment.serviceFacility  Student Information > General > Enrollments > State Reporting Fields > School of Accountability  Enrollment.residentSchool  School Information > School Editor > State School Number  School.number
	not populated, a value of 0000 reports.  Numeric, 4 digits	



Data Element	Description	Location
Special Education Program Code	Reports the code assigned to the special education program, as noted on the student's most recent IEP or from the Special Ed Program Code on the student's Enrollment record.	Special Education Documents > Plan > IEP > State Special Ed Program Code  SEPlan.programCode
	A student must have an IEP with a date that continues in the date range chosen in the extract editor. The IEP start date can be before July 1 of the reporting year.  When there is no assigned program code, this field reports 0000.  Numeric, 4 digits (padded on the left)	Enrollments > Special Ed Fields > State Special Ed Program Code  Enrollment.spedProgramCode
Incident Identifier	A unique number assigned to each behavior incident by each reporting entity (either administrative unit or school district).  Numeric, 10 digits (padded on the left)	Behavior Management > Incident Detail Information > Incident ID  BehaviorIncident.incidentID
Date of Incident	Reports the date the behavior incident occurred.  Date field, 8 characters (MMDDYYYY)	Behavior Management > Incident Detail > Date of Incident  BehaviorIncident.timestamp



Data Element	Description	Location
Behavior Type	Reports the State Event Code assigned to the Behavior Incident.  When there is no state code assigned to the behavior event, a value of 00 reports.  When the Special Education Action Flag reports 00 AND the Behavior Type is 17-22, 31-33, the Discipline Action Type field reports 00.  When the Special Education Action Flag reports 00 and the Behavior Type is 41-43, a second record for the same incident reports with a Behavior Type of 11. Two records for one incident report.  When the Special Education Action Flag is 01 AND the Behavior Type is 17-43 AND the Resolution Type is State Code 01, the Discipline Action Type reports 00. AND a second record reports for the same incident with a Behavior Type of 11 and a Discipline Action Type of 00.  Numeric, 2 digits	Event Type Setup > Behavior Event Type Detail > State Event Code (Mapping)
Weapon Type	Reports the weapon code associated with the event.  • 01: Handgun.  • 02: Rifle/Shotgun.  • 03: Other Firearms (multiple firearms).  Numeric, 2 digits	Behavior Management > Events and Participant Details > Participant Details > GFSA Weapon BehaviorWeapon.weaponType
Student State ID	The unique 10-digit number assigned to each student by the Colorado Department of Education.  Numeric, 10 digits	Demographics > Person Identifiers > Student State ID  Person.stateID



Data Element	Description	Location
Student First Name	·	Demographics > Person Information > First Name Identity.first Name Identities > Protected Identity
	field.  Alphanumeric, 30 characters	Information > Legal First Name  Identity.legalFirstName
Student Last Name	Reports the student's last name.  When the Report Legal Name checkbox is marked on the report editor, the student's Last Name reports from the Legal Last Name field.  Alphanumeric, 30 characters	Demographics > Person Information > Last Name Identity.last Name
		Identities > Protected Identity Information > Legal Last Name Identity.legalLastName
Student Gender	Reports the student's gender.  • 01: Female  • 02: Male  • 03: Non-Binary	Demographics > Person Information > Gender Identity.gender
	When the Report Legal Name checkbox is marked on the report editor, the student's Gender reports from the Legal Gender field.	Identities > Protected Identity Information > Legal Gender Identity.legalGender
	Numeric, 1 digit	
Student Date of Birth	The student's date of birth.  Date field, 8 characters (MMDDYYYY)	Identities > Birth Date  Identity.birthDate



Data Element	Description	Location
Special Education Action Flag	When the incident date falls within the Special Ed Start Date and Special Ed End Date, a value of 1 reports.	Behavior Management > Incident Detail > Date of Incident  BehaviorIncident.timestamp
	When the student has an active and locked IEP at the time of the incident/resolution, a value of 1 reports.	Behavior Management > Events and Participants > Resolution > Resolution Start Date, Resolution End Date
	All other instances report a value of zero (0).	BehaviorResolution.startDate BehaviorResolution.endDate
	When the Special Education Action Flag reports 00 AND the Behavior Type is 17-22, 31-33, the Discipline Action Type field reports 00.	
	When the Special Education Action Flag reports 00 and the Behavior Type is 41-43, a second record for the same incident reports with a Behavior Type of 11. Two records for one incident report.	
	When the Special Education Action Flag is 01 AND the Behavior Type is 17-43 AND the Resolution Type is State Code 01, the Discipline Action Type reports 00. AND a second record reports for the same incident with a Behavior Type of 11 and a Discipline Action Type of 00.	
	Numeric, 1 character (1 or 0)	



Data Element	Description	Location
Discipline Action Identifier	Reports the Resolution ID.  This number must be unique and unduplicated, unless the student had a unilateral removal for two removal reasons.  For Behavior Responses, the Response ID reports left-zero padded to 9 digits, with an 8 added to the front of the number (e.g., 8000001234).  For Behavior Resolutions, the Response ID reports left-zero padded to 9 digits, with a 9 added to the front (e.g., 9000001234).  Numeric, 10 digits	Behavior Management > Events and Participants > Resolution Detail, Resolution ID  BehaviorResolution.resolutionID  Behavior Management > Events and Participants > Response Detail > Response ID  BehaviorResponse.responseID
Discipline Action Type	Indicates whether the student was suspended, expelled, etcReports the Resolution Type assigned to the student.  • A value of 00 reports when there is no resolution assigned to the behavior incident.  • A value of 00 reports when the student was unilaterally removed and the Special Education Removal Type is:  • 01: Unilateral Removal by School Personnel,  • 02: Unilateral Removal based on a Hearing Officer, OR  • Behavior Types 17-43 are reported.  Numeric, 2 digits	Behavior Management > Incident Detail Information > Events and Participants > Resolution Details > Resolution Type  BehaviorResolution.type



Data Element	Description	Location
Data Element  Referral to Law Enforcement	Reports a value of 1 when the Referral to Law Enforcement is marked on the Resolution Detail editor.  For Behavior Responses, a value of zero (0) reports.  According to Department of Education guidance, Referral to Law Enforcement means a communication between a school administrator, teacher, or other school employee and law	Behavior Management > Incident Detail Information > Events and Participants > Resolution Details > Referral to Law  Enforcement BehaviorResolution.arrest
	enforcement that: Is initiated by the school administrator, teacher, or other school employee; and concerns behavior by a student that the school administrator, teacher, or other school employee believes may constitute a violation of the school conduct and discipline code or a criminal or delinquent offense, and for which the school administrator, teacher, or other school employee requests an investigation or other involvement by law enforcement.	



Data Element	Description	Location
Handcuffed Status	Indicates the student was handcuffed as a result of the behavior event. This only reports for Behavior Responses.  When the Behavior Response Type Code is HC (capital letter) AND the Response Type is M: Mechanical Restraint, reports a value of 1 for this field and for Mechanically Restrained. Otherwise, a value of 0 reports.  When the Behavior Response Type Code is H (capital letter) AND the Response Type is M: Mechanical Restraint, reports a value of 1 for this field only.  Numeric, 1 digit	Incident Detail Information > Events and Participants > Response Details > Response Type  BehaviorResponse.responseType
School-Related Arrest Status	Indicates the offender was arrested for any activity conducted on school grounds, during off-campus school activities, or due to a referall by any school official.  Reports a value of 1 when marked for <b>Behavior Resolutions</b> .  Reports a value of 0 for <b>Behavior Responses</b> .  Numeric, 1 character	Behavior Management > Incident Detail Information > Events and Participants > Resolution Details > School-Related Arrest  BehaviorResolution.arrest
Physically Restrained	Indicates the student was physically restrained as a response to the behavior incident.  Reports a value of 1 when P: Physical Restraint is assigned as the Behavior Response.  This only reports for a Behavior Response.  Numeric, 1 digit	Behavior Management > Incident Detail Information > Events and Participants > Response Details > Response Type BehaviorResponse.responseType



Data Element	Description	Location
Mechanically Restrained	Indicates the student was mechanically restrained as a response to the behavior incident. This only reports for a Behavior Response.  When the Behavior Response Type Code is HC (capital letter) AND the Response Type is M: Mechanical Restraint, reports a value of 1 for this field and for Handcuffed Status. Otherwise, a value of 0 reports.  When the Response Type is M: Mechanical Restraint, reports a value of 1 for this field only.  Numeric, 1 digit	Behavior Management > Incident Detail Information > Events and Participants > Response Details > Response Type  BehaviorResponse.responseType
Placed in Seclusion	Indicates the student was placed in seclusion as part of the response to this incident. <b>This only reports for a Behavior Response.</b> Reports a value of 1 when S: Seclusion is assigned as the Behavior Response. <b>Numeric, 1 digit</b>	Behavior Management > Incident Detail Information > Events and Participants > Response Details > Response Type  BehaviorResponse.responseType
Received Education Services During Expulsion	Indicates the student received services during their expulsion.  Reports a value of 1 when Services During Expulsion is marked for <b>Behavior Resolutions</b> .  Reports a value of 0 for <b>Behavior Responses</b> .  Numeric, 1 character	Behavior Management > Incident Detail Information > Events and Participants > Resolution Details > Services During Expulsion  BehaviorResolution.serviceProvided



Data Element	Description	Location
Transferred to Alternative School (for Disciplinary Actions)	Indicates the student was transferred to another school as a result of their behavior.  Reports a value of 1 when	Behavior Management > Incident Detail Information > Events and Participants > Resolution Details > Transferred to Alternative School
Actions	Transferred to Alternative School (for Disciplinary Reasons) is marked for <b>Behavior Resolutions.</b>	BehaviorResolution.transferOption
	Reports a value of 0 for <b>Behavior Responses.</b>	
	Numeric, 1 character	



Data Element	Description	Location
Discipline Action Length	Reports the length in school days of the assigned resolution, as noted in the Duration in School Days field.	Behavior Management > Incident Management Editor > Events and Participants > Resolution Details > Duration in School Days, Resolution Start Date, Resolution End Date
	Reports the number of school days missed, between a half day and 260 days (0005 and 2600). Half days included in 4th position and must either be a 0 or a 5.	Behavior.schoolDaysDuration BehaviorResolution.startDate BehaviorResolution.endDate
	When the Discipline Action Type is 10 or 14, this field reports as zero-filled.	
	When Duration in School Days field is NULL, calculates the number of instructional days between the behavior start date and behavior end date.  • When the start date and end date falls on same day, calculates as 1.  • When the end date is NULL, the last instructional day on the Day Setup tool is used.  When the Duration in School Days is filled in with half days, reports half day (0005). Otherwise, reports a value of 0000.	
	Numeric, 4 digits (XXXX)	
Discipline Start  Date	Reports the Start Date of the Behavior Resolution.  This field is required for Special Education records.	Behavior Management > Incident Management Editor > Events and Participants > Resolution Details > Resolution Start Date, Resolution End Date
	When the Discipline Action Type is 10 or 14, this field reports as zero-filled.	BehaviorResolution.startDate BehaviorResolution.endDate
	Date field, 8 characters (MMDDYYYY)	



Data Element	Description	Location
Special Education Removal Type	Indicates the reason the Special Education student was removed from the school as a result of the behavior incident. This reports for Special Education students only.	Behavior Management > Incident Management Editor > Events and Participants > Resolution Details > Resolution Type: 01, 02  BehaviorResolution.type
	Reports a value of 01 when the Behavior Resolution assigned to the event is 01: Unilateral Removal by School Personnel.	
	Reports a value of 02 when the Behavior Resolution assigned to the event is 02: Removal Based on a Hearing Officer's Determination.	
	Otherwise, a value of 00 reports.	
	Behavior Response always report a value of 0.	
	Numeric, 2 digits	



Data Element	Description	Location
Special Education Removal Reason	Indicates the reason the Special Education student was removed from the school. This is required for Special Education students ONLY when the student was unilaterally removed by school personnel.	Behavior Management > Incident Management Editor > Events and Participants > Resolution Details > Resolution Type  BehaviorResolution.resolutionType
	Report the following codes based on the State Event Code and State Resolution codes selected:  Reports a value of 01 when the State Behavior Event is 01: Drug Violation AND the State Behavior Resolution is 01: Unilateral Removal by School Personnel.  Reports a value of 02 when the State Behavior Event is 04: 1st, 2nd Degree or Vehicular Assault AND the State Behavior Resolution is 01: Unilateral Removal by School Personnel.  Reports a value of 03 when the State Behavior Event is 05: Dangerous Weapons AND the State Behavior Resolution is 01: Unilateral Removal by School Personnel  Otherwise, reports a value of 00.  Behavior Responses always report a value of 0.	Behavior Management > Incident Management Editor > Events and Participants > Event Details > Event Type  BehaviorEvent.eventType
	ivainenc, 2 aigits	