

Overall Staff Rating Report

Last Modified on 10/21/2024 8:22 am CD7

Staff Evaluations will no longer be available after June 30th, 2025. For more information, visit the Human Resources and Staff Evaluation Deprecation FAQ.

Summary Report Example | Detail Report Example

Tool Search: Overall Staff Rating Report

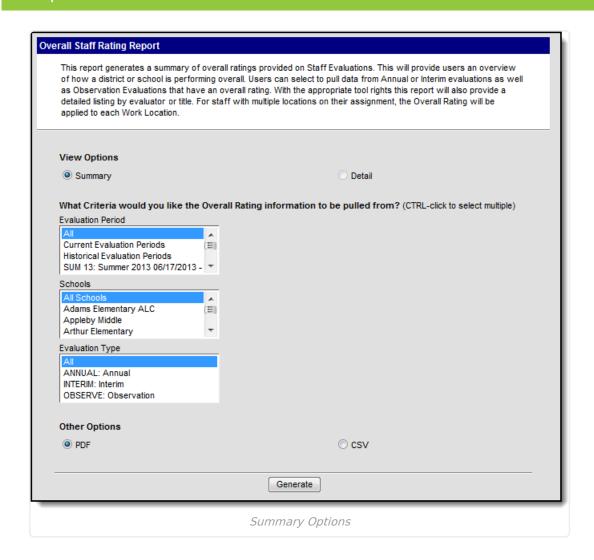
Use this report to generate a summary of the overall ratings from completed Staff Evaluations. You can report from Annual or Interim evaluations as well as Observation Evaluations that have an overall rating.

The report results can be used to assess how a district or school is performing.

For staff with multiple locations on their assignment, the Overall Rating is applied to each Work Location.

To generate the report, select report options from the report editor and click the **Generate** button. You may select to report on specific Evaluation Periods, Schools and Evaluation Types. The report will display in the format that you choose; i.e. PDF or CSV.





Summary Report Example



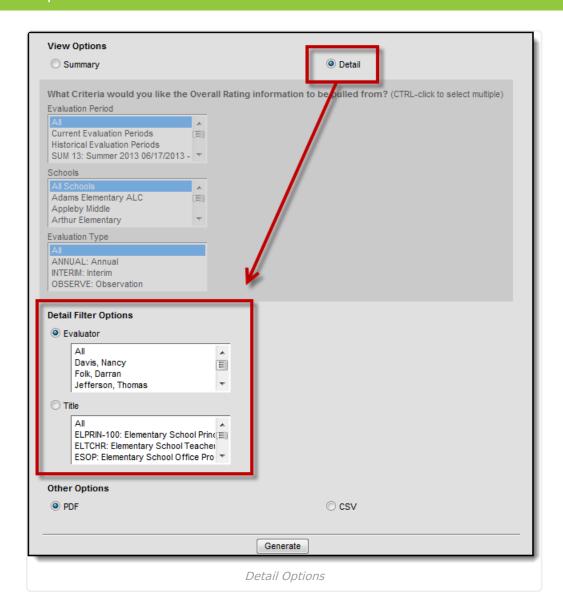
100 Plainview Schools Generated on 10/15/2013 09:28:32 Al	Overall Staff Rating Repo	Rating Report - Summary		
luation Period				
L 13: Fall 2013 10/01/2013 -				
Location	Rating Scale	Annual	Interim	Observe
Eisenhower Elementary				
Licensia Licinomary	PROF: Professionalism			
	VP: Very Poor	0.00%	0.00%	0.00%
	P: Poor	0.00%	0.00%	0.009
	G: Good	100.00%	0.00%	33.339
	VG: Very Good	0.00%	0.00%	66.679
Harrison High				
· ·	EFFECT: Effectiveness			
	E: Excellent	0.00%	66.67%	0.009
	S: Satisfactory	0.00%	33.33%	0.009
	U: Unsatisfactory	0.00%	0.00%	0.009
	PLAN: Planning			
	VP: Very Poor	0.00%	0.00%	0.009
	P: Poor	16.67%	16.67%	16.679
	G: Good	50.00%	50.00%	50.00%
	VG: Very Good	33.33%	33.33%	33.339
	PROF: Professionalism			
	VP: Very Poor	0.00%	0.00%	0.009
	P: Poor	33.33%	16.67%	33.339
	G: Good	66.67%	50.00%	66.679
	VG: Very Good	0.00%	33.33%	0.009

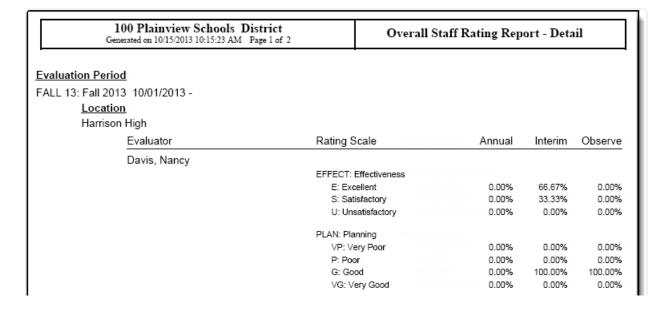
Overall Staff Rating Report - Summary

Detail Report Example

If you have the appropriate tool rights, this report can provide a detailed listing by evaluator or title. The Detail view also includes a summary by Location and Evaluation Period.









	PROF: Professionalism			
	VP: Very Poor	0.00%	0.00%	0.00%
	P: Poor	0.00%	0.00%	33.33%
	G: Good	0.00%	0.00%	66.67%
	VG: Very Good	0.00%	0.00%	0.00%
	vo. very good	0.00%	0.00%	0.00%
Richtor, Richard				
	PLAN: Planning			
	VP: Very Poor	0.00%	0.00%	7.69%
	P: Poor	0.00%	0.00%	23.08%
	G: Good	0.00%	0.00%	38.46%
	VG: Very Good	0.00%	0.00%	30.77%
Summary by Location:				
Harrison High				
	EFFECT: Effectiveness			
	E: Excellent	0.00%	66.67%	0.00%
	S: Satisfactory	0.00%	33.33%	0.00%
	U: Unsatisfactory	0.00%	0.00%	0.00%
	PLAN: Planning	0.000/	0.000/	7.440/
	VP: Very Poor	0.00%	0.00%	7.14%
	P: Poor	0.00%	0.00%	21.43%
	G: Good	0.00%	100.00%	42.86%
	VG: Very Good	0.00%	0.00%	28.57%
	PROF: Professionalism			
	VP: Very Poor	0.00%	0.00%	0.00%
	P: Poor	0.00%	0.00%	33.33%
	G: Good	0.00%	0.00%	66.67%
	VG: Very Good	0.00%	0.00%	0.00%
Summary by Period:				
FALL 13: Fall 2013				
	EFFECT: Effectiveness	0.000/	00.070/	0.000/
	E: Excellent	0.00%	66.67%	0.00%
	S: Satisfactory	0.00%	33.33%	0.00%
	U: Unsatisfactory	0.00%	0.00%	0.00%
	PLAN: Planning			
	VP: Very Poor	0.00%	0.00%	7.14%
	P: Poor	0.00%	0.00%	21.43%
	G: Good	0.00%	100.00%	42.86%
	VG: Very Good	0.00%	0.00%	28.57%
	•			
	PROF: Professionalism	0.00%	0.00%	0.00%
	VP: Very Poor	0.00%	0.00%	33.33%
	P: Poor	0.00%	0.00%	66.67%
	G: Good	0.00%	0.00%	0.00%
	VG: Very Good			

Overall Staff Rating Report - Detail