

Enrollments (New Jersey)

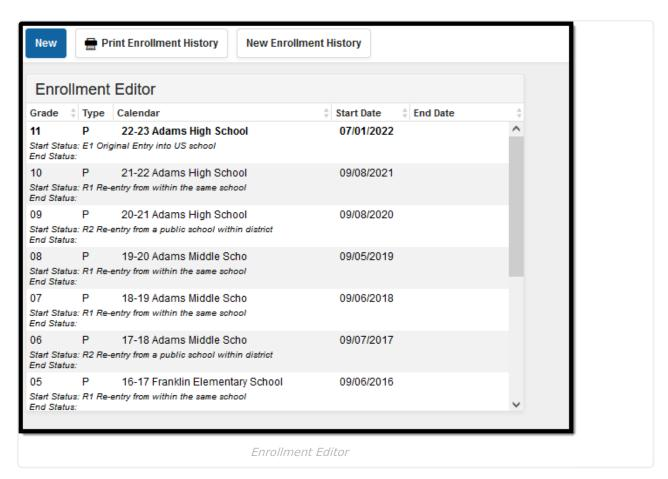
Last Modified on 10/21/2024 8:20 am CDT

Tool Search: Enrollments

General Enrollment Information | State Reporting Fields | Assessment Reporting Fields

This article highlights the Enrollment fields that are specific to the state of **New Jersey**. See the core Enrollments article for general enrollment information including necessary tool rights, available Ad hoc fields, and guidance on adding and printing Enrollment records.

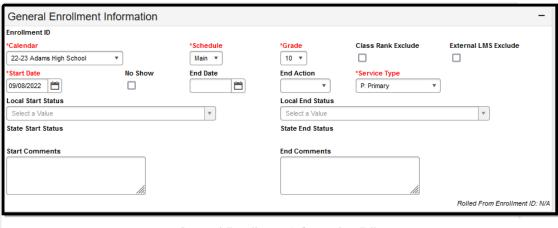
The Enrollment tool displays all occurrences of a student's enrollment in the district. Enrollments are first sorted by grade level, then by the enrollment start date. To reorder the list of enrollments, click the headers in the Enrollments Editor list. The list of enrollments can be sorted by Grade, Calendar, Start Date, or End Date.



General Enrollment Information

The General Enrollment Information editor identifies the calendar, schedule, grade, start /end date, and reason for the creation or ending of the enrollment record.





General Enrollment Information Editor

General Enrollment Information Fields

The following table describes each field within the General Enrollment Information editor:

Code	Description	Location
Calendar	The calendar assigned to the enrollment record.	Enrollment.calendarID
Schedule	The schedule assigned to the enrollment record.	Enrollment.structureID
Grade <i>Required</i>	The student's grade level.	Enrollment.grade
Class Rank Exclude	Excludes the enrollment record from being included in class rank calculations.	Enrollment.classRankExclude
External LMS Exclude	When marked, the enrollment is not included in shared Campus data with an external learning management system.	Enrollment.externalLMSExclude
Start Date Required	The start date of the enrollment record.	Enrollment.startDate
No Show	Indicates the student was a no show. This field will often exclude the enrollment record from being included in state reports.	Enrollment.noShow
End Date	The end date of the enrollment record.	Enrollment.endDate
End Action	Indicates whether the student was promoted, demoted or retained following the end of the enrollment record.	Enrollment.endAction

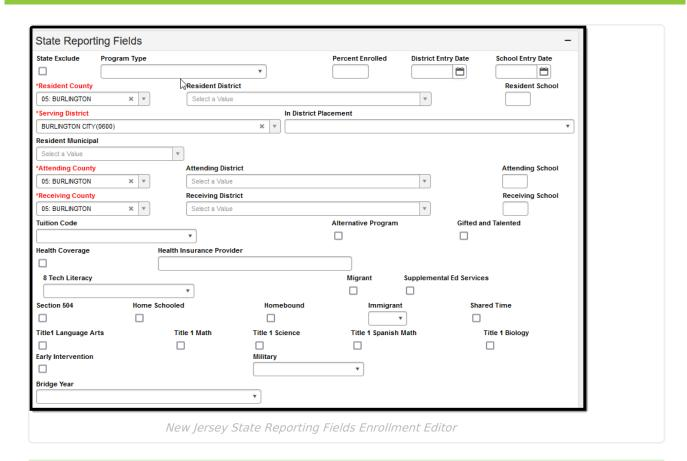


Code	Description	Location
Service Type Required	Indicates the type of service the student receives.	Enrollment.serviceType
Local Start Status	Indicates the reason for starting a new enrollment record.	Enrollment.localStartStatusID
Local End Status	Indicates the reason for ending the enrollment record.	Enrollment.localEndStatusID
State Start Status	Displays the state start status mapped to the assigned local start status.	Enrollment.startStatus
State End Status	Displays the state end status mapped to the assigned local end status.	Enrollment.endStatus
Start Comments	Comments about creating the enrollment record.	Enrollment.startComments
End Comments	Comments about ending the enrollment record.	Enrollment.endComments

State Reporting Fields

The State Reporting Fields editor contains data elements used in state reporting extracts and federal reporting.





Homeless information can be entered on the Program Participation Homeless tool.

State Reporting Field Options

Field	Description	Location
State Exclude	Excludes the enrollment record from being included in state and federal reports.	Enrollment.stateExclude
Program Type	Reports the primary program of instruction for the student.	EnrollmentNJ.program Type
Percent Enrolled	Reports the student's total enrollment by percentage.	Enrollment.fte
District Entry Date	The date on which the student enrolled in the district.	Enrollment. districtEntryDate
School Entry Date	The date on which the student enrolled in the school.	Enrollment. schoolEntryDate



Field	Description	Location
Resident County Required	The New Jersey county in which the student resides.	EnrollmentNJ. residentCount
Resident District	The district in which the student resides.	EnrollmentNJ. residentDistrict
Resident Municipal	The resident municipality of the student.	EnrollmentNJ. residentMunicipal
Resident School	The unique school code the student would attend based on the permanent or other home address.	EnrollmentNJ. residentSchool
Serving District Required	The district in which the student is provided education services.	Enrollment. servingDistrict
In District Placement	Indication of when a student is attending a school that is not their resident school within their resident district.	Enrollment.inDistrictPlacement
Attending County Required	The code of the county in which the student is attending school.	EnrollmentNJ. attendingCounty
Attending District	The code of the district in which the student is attending school.	EnrollmentNJ. attendingDistrict
Attending School	The code of the school the student is attending.	EnrollmentNJ. attendingSchool
Receiving County Required	The code of the county in which the student is received in a sending/receiving relationship.	EnrollmentNJ. receivingCounty
Receiving District	The code of the receiving district of the student in a sending/receiving relationship.	EnrollmentNJ. receivingDistrict
Receiving School	The code of the receiving school of the student in a sending/receiving relationship.	EnrollmentNJ. recevingSchool
Tuition Code	Code indicating description of how tuition is paid.	EnrollmentNJ. tuitionCode
Alternative Program	Indicates that the student is enrolled in an alternative education program.	EnrollmentNJ.alternativeprogram



Field	Description	Location
Gifted and Talented	Indicates that the student is participating in and served by a Gifted/Talented program	Enrollment.giftedTalented
Health Coverage	Indicates whether the student has health insurance coverage.	EnrollmentNJ.healthCoverage
Health Insurance Provider	The name of the heath insurance provider of the student.	EnrollmentNJ.healthInsurance Provider
8 Tech Literacy	Indicates whether the student has met the eighth grade criteria of technological proficiency.	EnrollmentNJ.8TechLiteracy
Migrant	Indicates if the student is eligible for migrant education services.	Enrollment.Migrant
Supplemental Ed Services	Indicates the student is receiving supplemental educational services at a designated school. Value reports the State School Number.	EnrollmentNJ.supplemental EdServices
Section 504	Indicates if the student is participating in a 504 Plan program.	Enrollment.section504
Home Schooled	Indicates whether the student is home schooled.	Enrollment.homeschooled
Homebound	Indicates whether the student is considered to be homebound.	Enrollment.homebound
Immigrant	Indicates the student's immigrant status.	Enrollment.immigrant
Shared Time	Indicates if the student is full time or shared time.	Enrollment.sharedTime
Title 1 Language Arts	Indicates the student receives Title 1 programming in Language Arts.	EnrollmentNJ.title1Language
Title 1 Math	Indicates the student receives Title 1 programming in Math.	EnrollmentNJ.title1Math
Title 1 Science	Indicates the student receives Title 1 programming in Science.	EnrollmentNJ.title1Science
Title 1 Spanish Math	Indicates the student receives Title 1 programming in Spanish Math.	EnrollmentNJ.title1SpanishMath
Title 1 Biology	Indicates the student receives Title 1 programming in Biology.	EnrollmentNJ.title1Biology

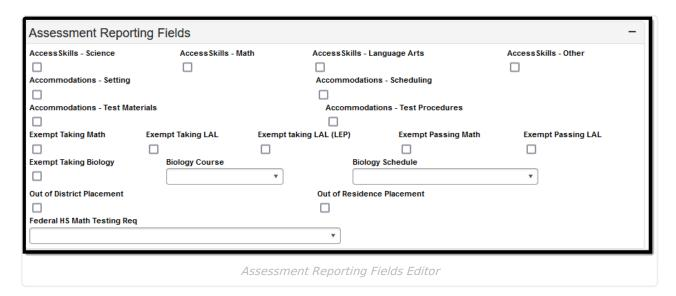


Field	Description	Location
-------	-------------	----------

Early Intervention	Indicates if the preschool student is receiving Part C Early Intervention Services at the time of referral.	EnrollmentNJ.earlyIntervention
Military	Indicates if the student's parent/guardian is a member of the US Military.	Enrollment.militaryConnectedStatus
Bridge Year	Indicates whether the student plans to or is currently participating in the Bridge Year Pilot Program.	Enrollment.bridgeYear

Assessment Reporting Fields

The Assessment Reporting Fields editor contains data elements required for documenting certain student assessments, accommodations, and exemptions.



Assessment Reporting Fields

Field	Description	Location
Access Skills - Science	Indicates the student has taken the Alternate Proficiency Assessment (APA) to measure progress towards science achievement.	EnrollmentNJ.accessSkillsScience



Field	Description	Location
Access Skills - Math	Indicates the student has taken the Alternate Proficiency Assessment (APA) to measure progress towards math achievement.	EnrollmentNJ.accessSkillsMath
Access Skills - Language Arts	Indicates the student has taken the Alternate Proficiency Assessment (APA) to measure progress towards language arts achievement.	EnrollmentNJ.accessSkillsLanguageArts
Access Skills - Other	Indicates the student has taken the Alternate Proficiency Assessment (APA) to measure progress towards another achievement.	EnrollmentNJ.accessSkillsOther
Accommodations - Setting	Indicates the student has been identified as SE or Section 504 to have setting accommodations for the administration of state assessments.	EnrollmentNJ.accommodationsSetting
Accommodations - Scheduling	Indicates the student has been identified as SE or Section 504 to have scheduling accommodations for the administration of state assessments.	EnrollmentNJ.accommodationsScheduling
Accommodations - Test Materials	Indicates the student has been identified as SE or Section 504 to have test materials accommodations for the administration of state assessments.	EnrollmentNJ.accommodationsTestMaterials



Field	Description	Location
Accommodations - Test Procedures	Indicates the student has been identified as SE or Section 504 to have test procedures accommodations for the administration of state assessments.	EnrollmentNJ.accommodationsTestProcedures
Exempt Taking Math	Indicates the student is exempt from taking the Math assessment.	EnrollmentNJ.exemptTakingMath
Exempt Taking LAL	Indicates the student is exempt from taking the LAL assessment.	EnrollmentNJ.exemptTakingLAL
Exempt Taking LAL (LEP)	Indicates the student is exempt from taking the LAL LEP assessment.	EnrollmentNJ.exemptTakingLAL
Exempt Passing Math	Indicates the student is exempt from passing the Math assessment.	EnrollmentNJ.PassingMath
Exempt Passing LAL	Indicates the student is exempt from passing the LAL assessment.	EnrollmentNJ.exemptPassingLAL
Exempt Taking Biology	Indicates the student is exempt from taking the EOC Biology assessment. The student must be considered Special Education in order to have an IEP Exemption.	EnrollmentNJ.exemptTakingBiology
Biology Course	Code designates into which Biology course the student was enrolled at any time during the current school year.	EnrollmentNJ.biologyCourse



Field	Description	Location
Biology Schedule	Designates the scheduling configuration of the Biology course into which the student was enrolled during the current school year. Options are as follows: • C - Current Semester Block (January to May/June) • F - Full Year Course (September to May/June) • P - Previous Semester Block (September to December/January)	EnrollmentNJ.biologySchedule
Out of District Placement	Indicates the student has been placed outside of the district for services.	EnrollmentNJ.outOfDistrictPlacement
Out of Residence Placement	Indicates the student has been placed outside of the resident for services.	EnrollmentNJ.outOfResidencePlacement
Federal HS Math Testing Req	Indicates if the student is registered for or took Algebra I, Geometry, Algebra II or an assessment that meets the federal requirements.	EnrollmentNJ.federalMathReqAlegebra

The ASSA Reporting Fields were deprecated effective the 2022-2023 school year, with the exception of 'Alternative Program'. This field is now located on the State Reporting Fields editor (see above).