

# **ED400** Career and Technical Education (Connecticut)

Last Modified on 12/10/2024 9:45 am CST

Section I: Career Clusters | Section IIA, Section IIB and Section III Report Layout | Career & Technical Education Clusters | College Career Pathways Clusters Only

Tool Search: ED400 Career and Technical Education

This extract reports the number of CTE students that meet specific criteria such as race, gender, EL, or migrant status.

This report includes the following four sections that are generated independently by selecting from the Assessment Type dropdown in the Extract Options:

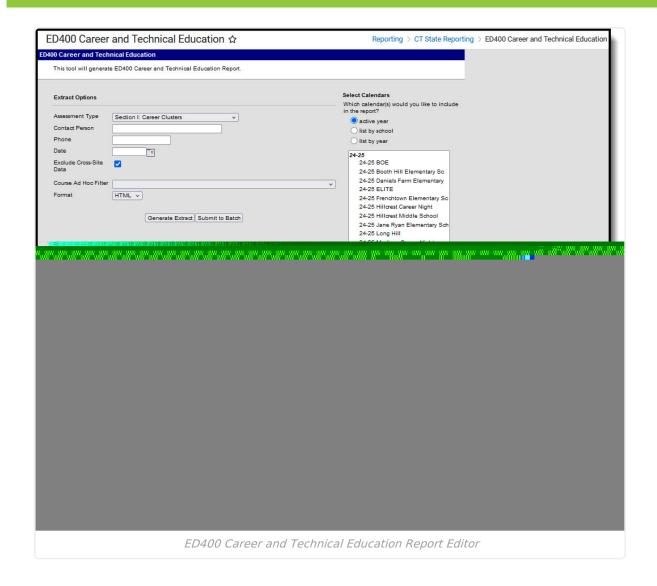
• Section I: Career Clusters

• Section IIA: Total CTE Enrollment

• Section IIB: Individual Cluster Enrollments

• Section III: Placement





### **Section I: Career Clusters**

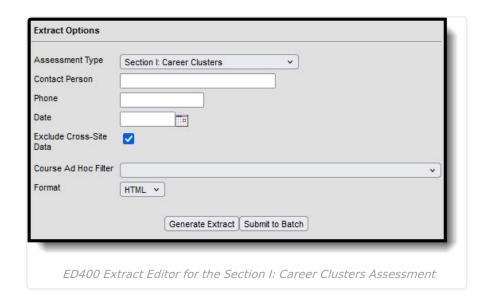
Section I: Career Clusters indicates which career clusters were offered during the school year.

The file name is **ED400-SectionI**.

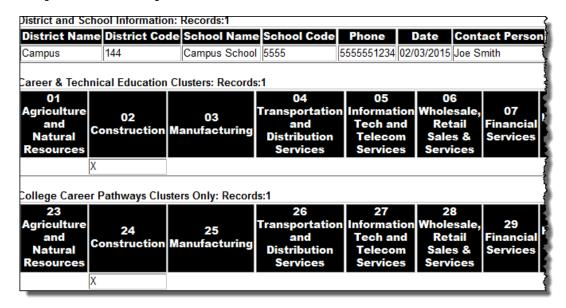
**Note:** When the Exclude Cross-Site Data checkbox is marked, Cross-Site data is not included in the report.

### **Extract Options**



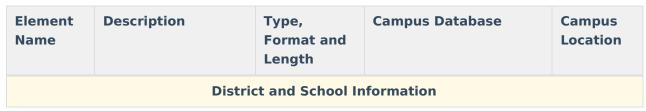


#### **Report Example**



ED400 Report Example of the Section I: Career Clusters Assessment

#### **Report Layout**





Element Name	Description	Type, Format and Length	Campus Database	Campus Location
District Name	The name of the district.	Alphanumeric, 50 characters	District.name	School & District Settings > District > District Information > Name
District Code	The number assigned by a state to identify a school district.	Numeric, 3 digits	District.number	School & District Settings > District > District Information > State District Number
School Name	The name of the school within the district.	Alphanumeric, 40 characters	School.name	School & District Settings > Schools > School Information > School Detail > Name
School Code	The state-assigned identification number for the school.	Numeric, 7 digits	School.number	School & District Settings > Schools > School Information > School > State School Number
Contact Person	The person who is responsible for this data.	Alphanumeric, 50 characters	N/A	N/A



Element Name	Description	Type, Format and Length	Campus Database	Campus Location
Phone	The phone number of the person who is responsible for this data	Numeric, 15 digits	N/A	N/A
		Cluster Code	s	
Career & Technical Education Clusters	Indicates which clusters where taught in the school calendar and year selected. Reports an "X" in the applicable Cluster category when any active course in the calendar(s) and school(s) selected has a Perkins Code that is not null. See the Career & Technical Education Clusters table.	Alphanumeric, 1 character	CourseInfo.vocationalCode	Scheduling & Courses > Course Information > Perkins Code
College Career Pathways Clusters Only	Indicates which clusters where taught in the school calendar and year selected. Reports an "X" in the applicable Cluster category when any active course in the calendar(s) and school(s) selected has a Perkins Code that is not null. See the College Career Pathways Clusters Only table.	Alphanumeric, 1 character	CourseInfo.vocationalCode	Scheduling & Courses > Course Information > Perkins Code

# Section IIA, Section IIB and Section III Report Layout

Campus uses the same report layout for the following three Assessment Types.



• Section IIA: Total CTE Enrollment

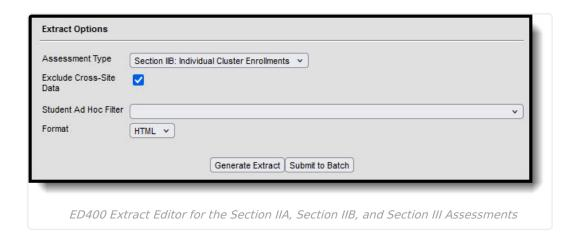
• Section IIB: Individual Cluster Enrollments

• Section III: Placemen

Assessment Type	Description
Section IIA: Total CTE Enrollment	Section IIA: Total CTE Enrollment reports the number of students enrolled per grade level by gender and racial/ethnic designation.  The file name is <b>ED400-SectionIIA</b> .
Section IIB: Individual Cluster Enrollments	Section IIB: Individual Cluster Enrollments reports one Section IIB for each Career Cluster that is indicated in Section I for the calendar selected on the extract editor.  The file name is <b>ED400-SectionIIB</b> .
Section III: Placement	Section III: Placement reports the number of completers who graduated with a diploma.  The file name is <b>ED400-SectionIII</b> .

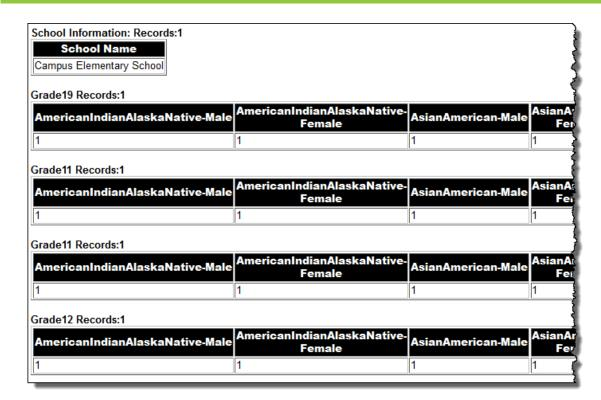
#### **Extract Options**

**Note:** When the Exclude Cross-Site Data checkbox is marked, Cross-Site Enrollment data is not included in the report.



#### **Report Example**





ED400 Report Example

#### **Report Layout**

Element Name	Description	Type, Format and Length	Campus Database	Campus Location
School Name	The name of the school within the district.	Alphanumeric, 40 characters	School.name	School & District Settings > Schools > School Information > School Detail > Name



Element Name	Description	Type, Format and Length	Campus Database	Campus Location
Career Cluster Title	Section IIB: Individual Cluster Enrollments Only The Career Cluster name. A Section IIB is generated for each career cluster taught in the calendar and year selected.	Alphanumeric, 2 characters	Course.vocationalCode	Scheduling & Courses > Courses > Information > Perkins Code
Career Cluster Code	Section IIB: Individual Cluster Enrollments Only The Career Cluster code.	Alphanumeric, 2 characters	Course.vocationalCode	Scheduling & Courses > Course Information > Perkins Code
AmericanIndian AlaskaNative- Male	The total number of students who are enrolled in a CTE course, separated by grade level, gender, and racial/ethnic designation.	Numeric, 5 digits	Student. raceEthnicityFed	Census > People > Demographics > Race/Ethnicity > Federal Designation



Element Name	Description	Type, Format and Length	Campus Database	Campus Location
AmericanIndian AlaskaNative- Female	The total number of students who are enrolled in a CTE course, separated by grade level, gender, and racial/ethnic designation.	Numeric, 5 digits	Student. raceEthnicityFed	Census > People > Demographics > Race/Ethnicity > Federal Designation
AsianAmerican- Male	The total number of students who are enrolled in a CTE course, separated by grade level, gender, and racial/ethnic designation.	Numeric, 5 digits	Student. raceEthnicityFed	Census > People > Demographics > Race/Ethnicity > Federal Designation
AsianAmerican -Female	The total number of students who are enrolled in a CTE course, separated by grade level, gender, and racial/ethnic designation.	Numeric, 5 digits	Student. raceEthnicityFed	Census > People > Demographics > Race/Ethnicity > Federal Designation



Element Name	Description	Type, Format and Length	Campus Database	Campus Location
BlackAfrican American-Male	The total number of students who are enrolled in a CTE course, separated by grade level, gender, and racial/ethnic designation.	Numeric, 5 digits	Student. raceEthnicityFed	Census > People > Demographics > Race/Ethnicity > Federal Designation
BlackAfrican American-Female	The total number of students who are enrolled in a CTE course, separated by grade level, gender, and racial/ethnic designation.	Numeric, 5 digits	Student. raceEthnicityFed	Census > People > Demographics > Race/Ethnicity > Federal Designation
White-Male	The total number of students who are enrolled in a CTE course, separated by grade level, gender, and racial/ethnic designation.	Numeric, 5 digits	Student. raceEthnicityFed	Census > People > Demographics > Race/Ethnicity > Federal Designation



Element Name	Description	Type, Format and Length	Campus Database	Campus Location
White-Female	The total number of students who are enrolled in a CTE course, separated by grade level, gender, and racial/ethnic designation.	Numeric, 5 digits	Student. raceEthnicityFed	Census > People > Demographics > Race/Ethnicity > Federal Designation
Hispanic/Latino- Male	The total number of students who are enrolled in a CTE course, separated by grade level, gender, and racial/ethnic designation.	Numeric, 5 digits	Student. raceEthnicityFed	Census > People > Demographics > Race/Ethnicity > Federal Designation
Hispanic/ Latino-Female	The total number of students who are enrolled in a CTE course, separated by grade level, gender, and racial/ethnic designation.	Numeric, 5 digits	Student. raceEthnicityFed	Census > People > Demographics > Race/Ethnicity > Federal Designation



Element Name	Description	Type, Format and Length	Campus Database	Campus Location
NativeHawaiian OtherPacific-Male	The total number of students who are enrolled in a CTE course, separated by grade level, gender, and racial/ethnic designation.	Numeric, 5 digits	Student. raceEthnicityFed	Census > People > Demographics > Race/Ethnicity > Federal Designation
NativeHawaiian OtherPacific- Female	The total number of students who are enrolled in a CTE course, separated by grade level, gender, and racial/ethnic designation.	Numeric, 5 digits	Student. raceEthnicityFed	Census > People > Demographics > Race/Ethnicity > Federal Designation
TwoOrMoreRaces-Male	The total number of students who are enrolled in a CTE course, separated by grade level, gender, and racial/ethnic designation.	Numeric, 5 digits	Student. raceEthnicityFed	Census > People > Demographics > Race/Ethnicity > Federal Designation



Element Name	Description	Type, Format and Length	Campus Database	Campus Location
TwoOrMoreRaces- Female	The total number of students who are enrolled in a CTE course, separated by grade level, gender, and racial/ethnic designation.	Numeric, 5 digits	Student. raceEthnicityFed	Census > People > Demographics > Race/Ethnicity > Federal Designation
LimitedEnglish Proficient	The total number of students who are considered limited English proficient.	Numeric, 5 digits	LepService.code LepService.startDate LepService.endDate	Student Information > English Learners > English Learners (EL) > Service Type, Start Date, End Date
Students WithDisabilities	The total number of students who are considered to have a disability.	Numeric, 5 digits	ActiveEnrollment. specialEdStatus ActiveEnrollment. spedExitDate	Student Information > General > Enrollments > Special Ed Status  Student Information > General > Enrollments > Special Ed Exit Date



Element Name	Description	Type, Format and Length	Campus Database	Campus Location
Economically Disadvantaged	The total number of students who are considered to have an economic disadvantage.	Numeric, 5 digits	PosElig.eligibility PosElig.endYear PosElig.endDate PosElig.startDate	FRAM > Eligibility > Eligibility Editor > Eligibility  FRAM > Eligibility > Eligibility > Editor > School Year  FRAM > Eligibility Seditor > End Date  FRAM > Eligibility Start Date
SingleParents	The total number of students who are single parents.	Numeric, 5 digits	CTE.singleParent	Student Information > State Programs > CTE > CTE Programs > CTE Detail > Single Parent
Migrant	The total number of migrant students.	Numeric, 5 digits	ActiveEnrollment. migrant	Student Information > General > Enrollments > State Reporting Fields > Migrant



Element Name	Description	Type, Format and Length	Campus Database	Campus Location
504	The total number of students who have a section 504 disability.	Numeric, 5 digits	SpProgram.name SpProgram.startDate SpProgram.endDate	Student Information > General > Flags>Student Flag Detail>Flag  Student Information > General > Flags>Student Flag Detail>Start Date  Student Information > General > Student Information > General > Flags > Student Flag > Flags > Student Flag Detail > End Date
Number of Completers Graduated with Diploma	Section III: Placement Only The number of completers who graduated with a diploma.	Numeric, 5 digits	CTE.postGradStatus	Student Information > State Programs > CTE > CTE Programs > CTE Detail > Post-Grad Status
Post-Secondary Education	Section III: Placement Only The number of completers who are participating in post- secondary education.	Numeric, 5 digits	CTE.postGradStatus	Student Information > State Programs > CTE > CTE Programs > CTE Detail > Post-Grad Status



Element Name	Description	Type, Format and Length	Campus Database	Campus Location
Advanced Training	Section III: Placement Only The number of completers who are participating in advanced training.	Numeric, 5 digits	CTE.postGradStatus	Student Information > State Programs > CTE > CTE Programs > CTE Detail > Post-Grad Status
Part-Time or Full- Time Employment	Section III: Placement Only The number of completers who have part-time or full-time employment.	Numeric, 5 digits	CTE.postGradStatus	Student Information > State Programs > CTE > CTE Programs > CTE Detail > Post-Grad Status
Military Service	Section III: Placement Only The number of completers who are participating in military service.	Numeric, 5 digits	CTE.postGradStatus	Student Information > State Programs > CTE > CTE Programs > CTE Detail > Post-Grad Status
Other	Section III: Placement Only The number of completers who are participating in other areas.	Numeric, 5 digits	CTE.postGradStatus	Student Information > State Programs > CTE > CTE Programs > CTE Detail > Post-Grad Status

## **Career & Technical Education Clusters**



Code	Description
01	Agriculture and Natural Resources
02	Construction
03	Manufacturing
04	Transportation and Distribution Services
05	Information Tech and Telecom Services
06	Wholesale, Retail Sales & Services
07	Financial Services
08	Hospitality and Tourism
09	Business and Administration Services
10	Health Services
11	Human Services
12	Arts and Communication Services
13	Legal and Protective Services
14	Scientific Research and Tech Services
15	Education and Training Services
16	Public Administration/Gov. Services

# **College Career Pathways Clusters Only**

Code	Description
23	Agriculture and Natural Resources
24	Construction
25	Manufacturing
26	Transportation and Distribution Services
27	Information Tech and Telecom Services
28	Wholesale, Retail Sales & Services
29	Financial Services
30	Hospitality and Tourism



Code	Description
31	Business and Administration Services
32	Health Services
33	Human Services
34	Arts and Communication Services
35	Legal and Protective Services
36	Scientific Research and Tech Services
37	Education and Training Services
38	Public Administration/Gov. Services