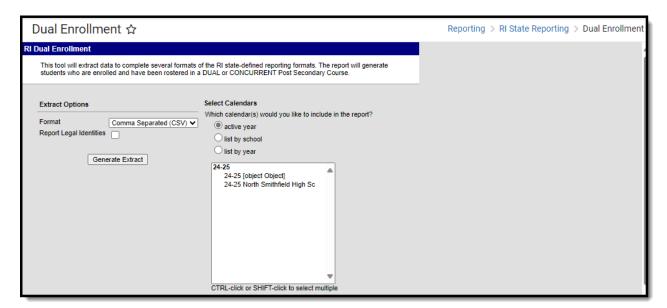


Dual Enrollment (Rhode Island)

Extract Logic | SQL Query | Extract Editor | Generate the Dual Enrollment Extract | Extract Layout

Tool Search: Dual Enrollment

The Dual Enrollment Extract provides a list of students who are in dual and concurrent enrollment or other advanced network coursework in post-secondary institutions. Data can be submitted throughout the year, as information becomes available (at the end of grading terms, etc.). All students are included in the report, regardless of them earning credit or not.



Extract Logic

Students are included in the report when they are scheduled into DUAL or CONCURRENT or OTHER post secondary courses. This is determined by the Enrollment Type field on the Course editor. If the Decline Dual Credit checkbox is marked on the Roster Batch Edit tab for any student, that student is not included.

- Only active students report.
- Only active courses report.

Students are not reported when:

- Their enrollment records are marked as State Exclude or No Show.
- They are enrolled in a grade level marked as State Exclude.
- They are enrolled in a calendar marked as State Exclude.

SQL Query

EXEC [get_RI_DualEnrollment] @calendarList ='57'



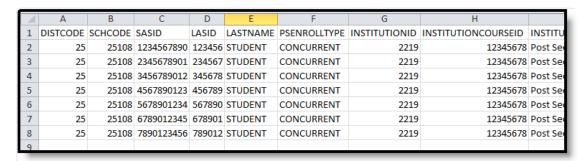
Modify the calendar number (in the example above, this is 57) to match the number for your district.

Extract Editor

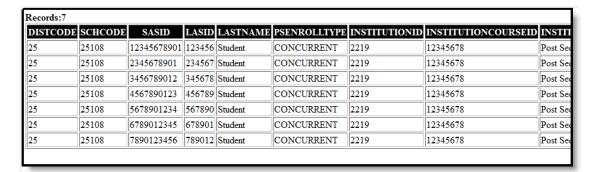
Field	Description
Format	Indicates how the extract generates - CSV or HTML.
	Indicates from which calendar student and course information reports. At least one calendar needs to be selected in order to generate the extract. Calendars can be chosen by the active year, by school name or by year.

Generate the Dual Enrollment Extract

- 1. Select the desired Format.
- 2. Select the desired Calendar(s).
- 3. Click the **Generate Extract** button.



Dual Enrollment Extract - CSV Format



Dual Enrollment Extract - HTML Format

Extract Layout



Data Element	Description	Type, Format and Length	Campus Database	Campus Interface
DIST	The reporting district code.	Numeric, 2 digits	Enrollment.servingDistrict	Enrollments > State Reporting Fields > Resident District Code
SCH CODE	Identifies the school code. If Enrollment Status is H or S, then report XX190 where XX is the 1st two digits of the current state school number.	Numeric, 5 digits	School.number	School Information > School Detail > State School Number
SASID	The student's unique state assigned student ID.	Numeric, 10 digits	Person.stateID	Demographics > Person Identifiers > Student State ID
LASID	The student's unique locally assigned student ID.	Numeric, 16 digits	Person.studentNumber	Demographics > Person Identifiers > Local Student Number
LAST NAME	The student's last name. When the Report Student Legal Identities checkbox is marked, the student's Legal Last Name reports if a Legal Last Name is entered for that student.	Alphanumeric, 50 characters	Identity.lastName Identity.legalLastName	Demographics > Person Information > Last Name Identities > Protected Identity Information > Legal Last Name



Data Element	Description	Type, Format and Length	Campus Database	Campus Interface
COURSE ENROLL TYPE	Reports the selected enrollment type from the Course editor, if selected. • Dual - Student is taking the course at the post-secondary institution • Concurrent - Student is taking the course at the public school taught by a public school teacher while earning post-secondary credit • Other - Student is taking the other advanced network courses.	Alphanumeric, 10 characters	CustomCourse. value Course.enrollmentType	Course Information > Post Secondary Data > Enrollment Type
PROVIDER ID	Reports the RIDE ID used by the post-secondary institution.	Numeric,	CustomCourse. value <i>Course.institutionID</i>	Course Information > Post Secondary Data > Institution ID
PROVIDER COURSE ID	Reports the Course ID used by the post-secondary institution.	Alphanumeric, 50 characters	CustomCourse. value <i>Course.courseID</i>	Course Information > Post Secondary Data > Course ID
PROVIDER COURSE NAME	Reports the Course Name used by the post-secondary institution.	Alphanumeric, 100 characters	CustomCourse. value Course.courseName	Course Information > Post Secondary Data > Course Name



Data Element	Description	Type, Format and Length	Campus Database	Campus Interface
PROVIDER COURSE CREDITS	Reports the number of post-secondary credits that is available to a student who completes the course.	Alphanumeric, 4 characters	CustomCourse. value Course.courseCredit	Course Information > Post Secondary Data > Course Credits
LOCAL SECTION ID	Reports the locally assigned code that identifies each course. The Course Number and Section Number Reports (ex. 1507-1).	Alphanumeric, 20 characters	Course.number Section.number	Course Information > Course Number Course Sections > Section Number
PROVIDER CREDIT EARNED	Reports the post- secondary credits the student earned. The default value is 0 if the Institution Course Credit is provided. If the grading task that contains FINAL is marked as a passing grade, the credit reports from the Institution Course Credits (whole number) field. If a student did not earn credit, the reported value as 0.00.	Alphanumeric, 4 characters	CustomCourse. value Course.courseCredit	Grades > Final Grade Task



Data Element	Description	Type, Format and Length	Campus Database	Campus Interface
PROVIDER NUMERIC GRADE EARNED	A final indicator of the student's performance in a course as submitted by the instructor/post-secondary institution. • Only numeric grades report (no alphabetic characters). • The Grading Task must contain the word FINAL in the name. If the reported Exit Reason is Withdrew or Dropped, a blank value reports.	Numeric, 5 digits	ScoreListItem. score	Score Groups and Rubrics Setup > Score Group > Score
PROVIDER LETTER GRADE EARNED	A final indicator of the student's performance in a course as submitted by the instructor/post-secondary institution. This is required once the course has ended. • Only alphabetic characters report (no numeric grades). • The Grading Task must contain the word FINAL in the name.	Alphabetic, 2 characters	ScoreListItem. stateScore	Score Groups and Rubrics Setup > Score Group > State Score



Data Element	Description	Type, Format and Length	Campus Database	Campus Interface
COURSE	Reports the term in which the course is offered. • For terms Q1-Q2, reports FALL • For terms Q3-Q4, reports SPRING • For terms Q1-Q4, reports YEARLONG	Alphanumeric, 20 characters	SectionPlacement.termID	Course Sections > Term
HS CREDIT EARNED	Number of high school credits the student earned. If the grading task contains FINAL, and is marked as a passing grade, the credit about reports from the GPA Weight. If the reported Exit Reason is Withdrew or Dropped, a value of zero (0) reports.Otherwise, a blank (null) value reports.	Numeric, 4 digits	Course.gpaWeight	Course Information > GPA Weight
EXIT	Reports the reason a student ended enrollment in a course. • The default value of this field is NULL . This reports when the student is enrolled in the course section as of the last day of the course. • If a student has a Final Grade, a value of	Alphanumeric, 20 characters	Calculated, value not stored	Calculated, value not stored



Data Element	Description reports. • When the student's	Type, Format and Length	Campus Database	Campus Interface
	Enrollment End Date is earlier than the Section End Date, and the Exit/Withdrawal Type is 01-14, a value of MOVED reports. When the student has a section end date on or before the Drop Deadline Date, a value of DROPPED reports. If there is no Drop Deadline Date entered, a value of WITHDREW reports. If the course spans multiple terms, the Drop Deadline date is calculated from the term in which course began. When the student has a section end date after the Drop Deadline Date and before the Section End Date, a value of WITHDREW reports. If there is no Drop Deadline Date noted, a value of WITHDREW reports.			



Data Element	Description	Type, Format and Length	Campus Database	Campus Interface
ADV NETWORK COURSE	Indicates the student is taking this course through the Advanced Coursework Network. When the Enrollment Type on the Course Information editor is set to Other, a value of Y reports.	Alphabetic, 1 character Y or N	CustomCourse.value Course.enrollmentType	Course Information > Enrollment Type