

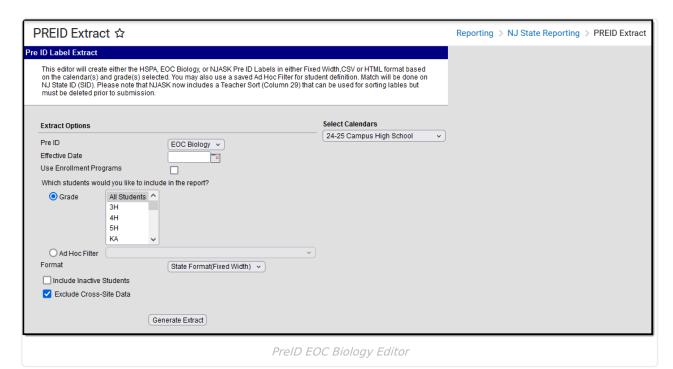
Pre-ID EOC Biology (New Jersey)

Last Modified on 10/21/2024 8:20 am CDT

Tool Search: PREID Extract

Report Editor | Generate the Pre-ID Biology Extract | EOC Biology Report Layout

The New Jersey EOC Biology reports student achievement for students in grades 9-12 who are actively enrolled in a biology course for the first time as of the entered Effective Date on the report editor.



Report Editor

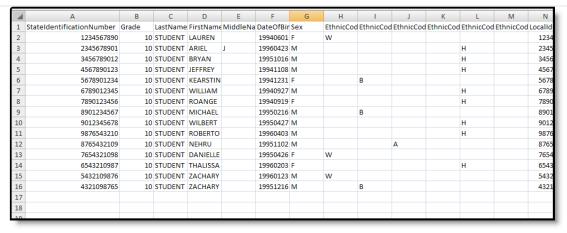
Field	Description
Pre ID	Selection indicates which assessment for which the labels will generate.
Effective Date	The entered date reflects the students' active enrollment date. A student not enrolled (enrollment ended) on the entered date will not be included in the labels unless the Include Active Students checkbox is marked. Dates are entered in mmddyy format, or you can use the calendar icon to select a date.
Use Enrollment Programs	Program participation records are reported when the checkbox is NOT selected (the default). When the checkbox is marked, program fields on the enrollment record are considered.
Grade Level	Indicates the grade level of enrollment for which the labels will generate.



Field	Description
Ad Hoc Filter	If a filter is selected (and not a grade level), labels will only generate for students included in the filter.
Format	Determines how the labels will be generated. • State Format (Fixed Width) • CSV • HTML
Include Inactive Students	When selected, inactive students will be included in the extract, regardless of the entered Effective Date.
Exclude Cross-Site Data	Cross-site section enrollment data is not included in the report when checked. • Cross-site enrollment functionality must be enabled at the district level for the checkbox to display. • Defaults to checked.
Calendar Selection	Selection indicates the school calendar that will be used when generating the report.

Generate the Pre-ID Biology Extract

- 1. Select the **EOC Biology** option from the **PreID** dropdown list.
- 2. Enter an **Effective Date** for the report.
- 3. Select the students in the report by selecting **Grade levels** or an **Ad hoc Filter**.
- 4. Select the **Format** of the extract **State Format (Fixed Width), CSV** or **HTML**. Use the HTML or CSV format for testing and data review purposes. Use the State Format when submitting the data to the state.
- 5. Mark the **Include Inactive Students** checkbox to include students who do not have an active enrollment record as of the entered effective date.
- 6. Select the **calendar to include in** the report. This option defaults to the calendar selected in the Campus toolbar.

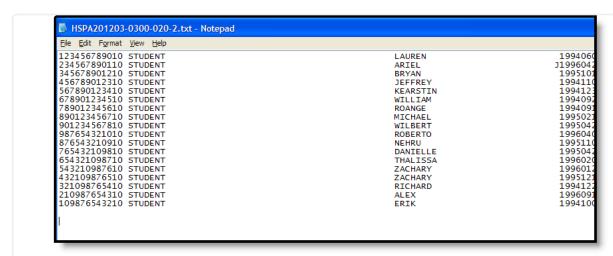


Pre-ID EOC Biology Report - CSV



StateIdentificationNumber	Grade	LastName	FirstName	MiddleName	DateOfBirth	Sex	EthnicCo
1234567890	10	STUDENT	LAUREN		19940601	F	W
2345678901	10	STUDENT	ARIEL	J	19960423	M	
3456789012	10	STUDENT	BRYAN		19951016	M	
4567890123	10	STUDENT	JEFFREY		19941108	M	
5678901234	10	STUDENT	KEARSTIN		19941231	F	
6789012345	10	STUDENT	WILLIAM		19940927	M	
7890123456	10	STUDENT	ROANGE		19940919	F	
8901234567	10	STUDENT	MICHAEL		19950216	M	
9012345678	10	STUDENT	WILBERT		19950427	M	
9876543210	10	STUDENT	ROBERTO		19960403	M	
8765432109	10	STUDENT	NEHRU		19951102	M	
7654321098	10	STUDENT	DANIELLE		19950426	F	W
6543210987	10	STUDENT	THALISSA		19960203	F	
5432109876	10	STUDENT	ZACHARY		19960123	M	W
4321098765	10	STUDENT	ZACHARY		19951216	M	

Pre-ID EOC Biology Report - HTML



Pre-ID EOC Biology Report - Fixed Width

EOC Biology Report Layout

Data Element	Description	Location		
State Identification Number	State-assigned student identifier	Census > People > Demographics > Person Identifiers > State ID Number		
	Numeric, 10 digits	Person.stateID		



Data Element	Description	Location
Grade	Student's grade level of enrollment. The following values are allowed:	Student Information > General > Enrollments > General Enrollment Information > Grade Enrollment.grade
Last Name	Student's last name Alphanumeric, 14 characters	Census > People > Demographics > Person Information > Last Name Identity.lastName
First Name	Student's first name	Census > People > Demographics > Person Information > First Name
	Alphanumeric, 9 characters	Identity.firstName
Middle Name	Student's first letter of the middle name. Alphanumeric, 1 character	Census > People > Demographics > Person Information > Middle Name Identity.middleName
Date of Birth	Student's date of birth Date field, 8 characters (MM/DD/YY)	Census > People > Demographics > Person Information > Date of Birth Identity.birthDate
Sex	Indication of the student being male or female. Alphanumeric, 1 character (M or F)	Census > People > Demographics > Person Information > Gender Identity.gender
Ethnic Code W	Indicates the student is considered to be White (Caucasian). At least one ethnic code must be selected, but multiple races may be entered. Alphanumeric, 1 character (W or blank)	Census > People > Demographics > Person Information > Race/Ethnicity > White Identity.raceEthnicity



Data Element	Description	Location
Ethnic Code B	Indicates the student is considered to be Black or African American. At least one ethnic code must be selected, but multiple races may be entered. Alphanumeric, 1 characters (B or blank)	Census > People > Demographics > Person Information > Race/Ethnicity > Black or African American Identity.raceEthnicity
Ethnic Code A	Indicates the student is considered to be Asian. At least one ethnic code must be selected, but multiple races may be entered. Alphanumeric, 1 character (A or blank)	Census > People > Demographics > Person Information > Race/Ethnicity > Asian Identity.raceEthnicity
Ethnic Code P	Indicates the student is considered to be Native Hawaiian or Pacific Islander. At least one ethnic code must be selected, but multiple races may be entered. Alphanumeric, 1 character (P or blank)	Census > People > Demographics > Person Information > Race/Ethnicity > Native Hawaiian or Other Pacific Islander Identity.raceEthnicity
Ethnic Code H	Indicates that the student is considered to be Hispanic. At least one ethnic code must be selected, but multiple races may be entered. Alphanumeric, 1 character (H or blank)	Census > People > Demographics > Person Information > Race/Ethnicity > Hispanic Identity.raceEthnicity
Ethnic Code I	Indicates the student is considered to be American Indian or Alaskan Native. At least one ethnic code must be selected, but multiple races may be entered. Alphanumeric, 1 character I or blank	Census > People > Demographics > Person Information > Race/Ethnicity > American Indian or Alaska Native Identity.raceEthnicity



Data Element	Description	Location
Local Identification Number	District- or school-assigned identification number. Numeric, 10 characters	Census > People > Demographics > Person Identifiers > Local Student Number Person.studentNumber
Title 1 Biology	Indicates the student receives Title 1 Services for Biology. Alphanumeric, 1 character (B or blank)	Student Information > General > Enrollments > State Reporting Fields > Title 1 Biology EnrollmentNJ.title1Biology
ED	Reports the economically disadvantaged (meal status) eligibility of the student. If the student is considered Free or Reduced, a Y reports. Alphanumeric, 1 character (Y or	FRAM > Eligibility > F(ree) or R(educed) Fram.eligibility
	blank)	Train.engionicy
Homeless	Indicates the student lacks a fixed, regular and adequate residence pursuant to NJSA 18A:7B-12 and NJAC 6A:17-2.3.	Student Information > General > Enrollment > State Reporting Fields > Homeless
	Alphanumeric, 1 character (Y or blank)	Enrollment.homeless
Migrant	Indicates the student is of migrant status.	Student Information > General > Enrollment > State Reporting Fields > Migrant
	Alphanumeric, 1 character (Y or blank)	Enrollment.migrant



Data Element	Description	Location
LEP	This indicates that the student is considered to be limited in English proficiency. A value reports if the student entered a language assistance program AFTER July 1, 2009 and is currently enrolled in the program. The following options are available: • 1 - LEP student entered a language assistance program between July 1, 2008 and June 30, 2009 and is currently enrolled in the program. • 2 - LEP student entered a language assistance program between July 1, 2007 and June 30, 2008 and is currently enrolled in the program. • 3 - LEP student entered a language assistance program before July 1, 2007 and is currently enrolled in the program. • F1 - Former LEP student exited a language assistance program between July 1, 2008 and the current test administration and is no longer enrolled in the program. • F2 - Former LEP student exited a language assistance program between July 1, 2007 and June 30, 2008 and is no longer enrolled in the program. • F2 - Former LEP student exited a language assistance program between July 1, 2007 and June 30, 2008 and is no longer enrolled in the program. • Students who exited a language assistance program before July 1, 2007 may not be coded LEP. Alphanumeric, 2 characters	Student Information > General > Enrollment > State Reporting Fields > LEP Entry Date and LEP Exit Date. EnrollmentNJ.lepEntryDate EnrollmentNJ.lepExitDate
Section 504	Indicates the student receives Section 504 services. Alphanumeric, 1 character (Y)	Student Information > General > Enrollments > State Reporting Fields > Section 504 Enrollment.section504



Data Element	Description	Location
Primary Disability	Reports the student's primary disability. Numeric, 2 characters	Student Information > General > Enrollments > Special Education Fields > Primary Disability Enrollment.primaryDisability
504 Accommodation A	Indicates the student receives Section 504 Setting Accommodations. Alphanumeric, 1 character (A or blank)	Student Information > General > Enrollments > Assessment Reporting Fields > Accommodations - Setting EnrollmentNJ.accommodationsSetting
504 Accommodation B	Indicates the student receives Section 504 Scheduling Accommodations. Alphanumeric, 1 character (B or blank)	Student Information > General > Enrollments > Assessment Reporting Fields > Accommodations - Scheduling EnrollmentNJ.accommodationsSetting
504 Accommodation C	Indicates the student receives Section 504 Test Material Accommodations. Alphanumeric, 1 character (C or blank)	Student Information > General > Enrollments > Assessment Reporting Fields > Accommodations - Test Materials EnrollmentNJ.accommodationsSetting
504 Accommodation D	Indicates the student receives Section 504 Test Procedures Accommodations. Alphanumeric, 1 character (D or blank)	Student Information > General > Enrollments > Assessment Reporting Fields > Accommodations > Test Procedures EnrollmentNJ.accommodationsSetting
IEP Exempt from Taking EOC Biology	Indicates the student is exempt from taking the EOC Biology assessment. The student must be considered Special Education to have an IEP Exemption. Alphanumeric, 1 character (B or blank)	Student Information > General > Enrollments > Assessment Reporting Fields > Exempt Taking Biology EnrollmentNJ.exemptTakingBiology



Data Element	Description	Location
Course	Code designates into which biology course the student was enrolled in at any time during the school year. The following values report: • 11 - Resource Center Biology • 12 - ESL Biology • 22 - General Biology • 23 - Life Science • 24 - Foundations in Biology • 31 - College Prep Biology • 32 - Honors Biology • 33 - Accelerated Biology • 41 - Advanced Placement • 52 - Integrated Biology • 53 - Other Numeric, 2 digits	Student Information > General > Enrollments > Assessment Reporting Fields > Biology Course EnrollmentNJ.biologyCourse
Schedule	Designates the scheduling configuration of the Biology course into which the student was enrolled during the current school year. Options are as follows: • F - Full Year Course (September to May/June) • C - Current Semester Block (January to May/June) • P - Previous Semester Block (September to December/January) Alphanumeric, 1 character	Student Information > General > Enrollments > Assessment Reporting Fields > Biology Schedule EnrollmentNJ.biologySchedule
TID < 1	Indicates the student's Time in District (TID) is less than one year. Alphanumeric, 1 character (Y or blank)	Student Information > General > Enrollments > State Reporting Fields > District Entry Date Enrollment.districtEntryDate
TIS < 1	Indicates the student's Time in School (TIS) is less than one year. Alphanumeric, 1 character (Y or blank)	Student Information > General > Enrollments > State Reporting Fields > School Entry Date Enrollment.schoolEntryDate



Data Element	Description	Location
Supplemental Education Services (SES)	Indicates the student is receiving supplemental educational services at a designated school. Value reports the State School Number. Numeric, 3 digits	Student Information > General > Enrollments > State Reporting Fields > Supplemental Education Services EnrollmentNJ.supplementalEdServices
	Numeric, 5 digits	Emolimental supplemental Easer vices
Sending School CDS	This field reports blank.	N/A