

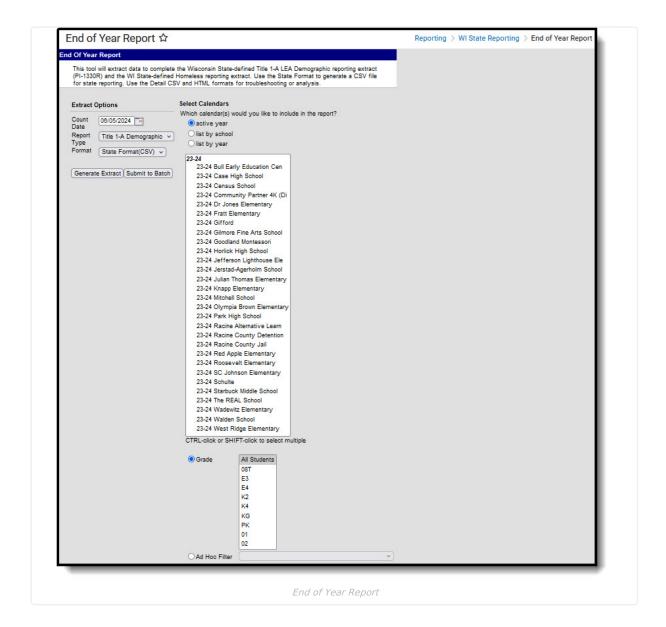
End of Year Report (Wisconsin)

Last Modified on 10/21/2024 8:20 am CDT

Report Logic | Report Editor | Generate the Title I-A Demographic Report | Report Layout for Title I-A Demographic Report | Report Layout for Homeless Report

Tool Search: End of Year Report

The End of Year Report collects aggregate demographic counts for schools identified as Title 1 and Homeless. This report is also known as the ESEA Consolidated End of Year Report.



Report Logic

Students are not counted when:

- The enrollment record is marked as State Exclude
- The Grade Level of enrollment is marked as State Exclude



• The Calendar of enrollment is marked as State Exclude

Title 1

When the Title 1 selection on the School History tab has the indicated code set, report as follows:

Title 1 Code	Logic
Targeted Assistance Program	Reports Y: Yes when the enrollment records in which the count date of the report falls within the enrollment dates where the Enrollment Title 1 field is Y:Yes.
Schoolwide Eligible - Targeted Assistance	Reports Y: Yes when the enrollment records in which the count date of the report falls within the enrollment dates where the Enrollment Title 1 field is Y:Yes.
Schoolwide Program	Reports all students in the school enrolled on the count date.

Schools with one of the following Title 1 indicators are not considered:

- NULL
- Targeted Assistance Eligible School No Program
- Schoolwide Eligible Title 1 TAS Program
- Not a Title 1 School

Student Counts

- Students are only counted in one Race/Ethnicity column.
- Students must have an active enrollment ON the Count Date.
- Students who are not enrolled in a Title 1 School are not included.
- Students younger than 5 years of age and older than 17 years of age on the Count Date are not included.
- Students identified as being part of a Chapter 220 program are not included.
- Each student who is counted must be reported on the record that matched their grade level.
- If a grade level and/or element does not have any student to count, a zero value is reported.

Homeless

A student is included in the Homeless report when they have a Homeless record that overlaps the selected calendar year. If the student has multiple homeless records overlapping the selected calendar year, the earliest occurring record reports.

Each student who is counted reports on the record that matches their grade level.

Report Editor

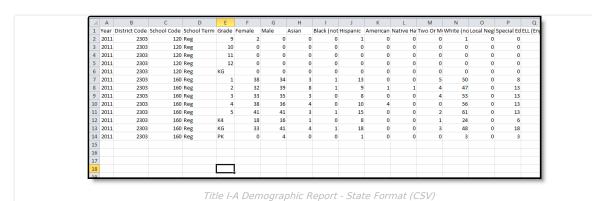
Field	Description
Count Date	Indicates the date on which student enrollments are active. Students not actively enrolled as of this date are not included. The current date is automatically entered in this field. Change the date by entering a new date in <i>mmddyy</i> format or use the calendar icon to select a date.
Report Type	Selection indicates which report generates - Title 1-A Demographic Report or Homeless Report.
Format	The extract can be generated in either State Format (CSV), Detail CSV or HTML. Use the Detail CSV and the HTML formats for data review prior to submission to the state. The CSV State Format and HTML Format reports different fields than the Detail CSV format.
Calendar Selection	At least one calendar must be selected in order for data to return. Calendars can be selected by the active year, by school name or by year.

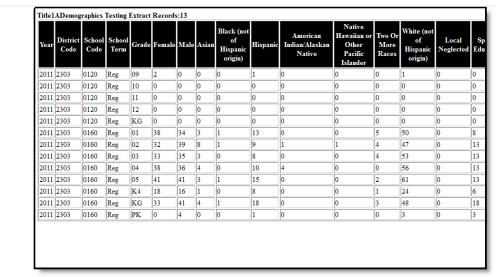


Field	Description
Student Selection	Select students to include on the report by choosing either a Grade level of enrollment for the students or an Ad hoc Filter . • To include students in all grade levels, choose All Students in the Grade Level options. • Selecting an existing ad hoc filter reports only those students or courses included in those filters, if they meet the reporting requirements of the report.
Report Generation	This report can be generated immediately by selecting the Generate Extract button. To choose when the report generates, or if there is a larger set of students included (from multiple calendars, etc.), use the Submit to Batch option.

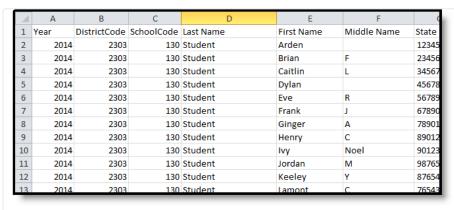
Generate the Title I-A Demographic Report

- 1. Enter the **Count Date** for the report.
- 2. Select the Report Type as Title I-A Demographic.
- 3. Select the **Format** of the report.
- 4. Select the **Calendars** to include on the report.
- 5. Select the students to include in the report by choosing either a **Grade** level or an **Ad hoc Filter**.
- 6. Click the **Generate Extract** button to display the results of the report immediately. Click the **Submit to Batch** button to choose when the report generates. The report displays in the selected format.









Title I-A Demographic Report - Detail CSV Format

Report Layout for Title I-A Demographic Report

CSV and HTML State Formats

Data Element	Description	Location
Year	Indicates the end year of the selected school year for which the report was generated. Numeric, 4 digits	Calendar Information > End Date Calendar.endYear
District Code	Identification number assigned to the district by the Department of Public Instruction. Numeric, 4 digits	District Information > District Number District.number
School Code	Identification number assigned to the school by the local district or by DPI. Numeric, 4 digits	School Information > School Number School.number
School Term	Indicates whether the extract was generated for either the regular school term or for a summer school term. Alphanumeric, 3 characters	Calendar Information > Summer School Calendar.summerSchool
Grade	Reports the grade levels included in the selected calendars. All grades in a given school are included. Alphanumeric, 2 characters	Calendar Information > Grade Levels Calendar.grade
Female	Total count of females per grade level. Numeric, 3 digits	Demographics > Gender Identity.gender
Male	Total count of males per grade level. Numeric, 3 digits	Demographics > Gender Identity.gender



Data Element	Description	Location
Asian	Total count of students per grade level who are considered to be of Asian ethnicity.	Demographics > Race/Ethnicity > Asian Identity.raceEthnicity
	Numeric, 3 digits	
Black (not of Hispanic Origin)	Total count of students per grade level who are considered to be of Black ethnicity.	Demographics > Race/Ethnicity > Black Identity.raceEthnicity
	Numeric, 3 digits	
Hispanic	Total count of students per grade level who are considered to be of Hispanic ethnicity.	Demographics > Race/Ethnicity > Hispanic
	Numeric, 3 digits	Identity.raceEthnicity
American Indian/Alaskan Native	Total count of students per grade level who are considered to be of American Indian/Alaskan Native ethnicity.	Demographics > Race/Ethnicity > American Indian/Alaskan Native
	maidin, nasitari realive elimietty.	Identity.raceEthnicity
	Numeric, 3 digits	
Two or More Races	Total count of students per grade level who are considered to be two or more races.	Demographics > Race/Ethnicity > Two or more races
	Numeric, 3 digits	Identity.raceEthnicity
White (not of Hispanic Origin)	Total count of students per grade level who are considered to be of White ethnicity.	Demographics > Race/Ethnicity > White Identity.raceEthnicity
	Numeric, 3 digits	identity.raceLtimicity
Local Neglected	Total count of students per grade level who have the Neglected checkbox marked on their enrollments. When Neglected is	Enrollments > State Reporting Fields > Neglected
	selected, reports Y. Otherwise, field reports N (zero).	EnrollmentWI. neglected
	Alphanumeric, 1 character	
Special Education	Total count of students per grade level who have a Primary Disability other than NULL or N: Not Disabled on locked plans.	Special Education > Documents > Education Plan
	Numeric, 3 digits	PlanState.disability1 Plan.locked



Data Element	Description	Location
ELL (English Language Learners)	Total count of students per grade level who are considered to be English language learners. Students are counted when the following criteria is met: • English Proficiency OVERRIDE field is set to a code 1-5. If field has a code of 6 or 7, the student is not counted • English Proficiency OVERRIDE field is NULL, the most recent Assessment where type = 'LPF: LEP for Proficiency' and a 'Result' value of 1-6.0 • If student does not have this type of assessment, the most recent recent 'LID: LEP for Identification' assessment. 'Result' must = a value of 1-6.0	English Learners (EL) > EL Services LEP.identifiedDate LEP.exitDate TestScore.scoreID
Migrant	Total count of students per grade level who have an active Migrant record on the report date. Numeric, 3 digits	Migrant Calculated
Homeless	Total count of students per grade level who are considered to be Homeless (student has a Homeless Detail record as of the entered Count Date on the Report editor). Numeric, 3 digits	Homeless Homeless. homelessStartDate

Detail CSV Format

Data Element	Description	Location
Year	Indicates the end year of the selected school year for which the report was generated. Numeric, 4 digits	Calendar Information > End Date Calendar.endYear
District Code	Identification number assigned to the district by the Department of Public Instruction. Numeric, 4 digits	District Information > District Number District.number
School Code	Identification number assigned to the school by the local district or by DPI. Numeric, 4 digits	School Information > School Number School.number



Data Element	Description	Location
Last Name	Reports the student's last name.	Demographics > Last Name
	Alphanumeric, 50 characters	Identity.lastName
First Name	Reports the student's first name.	Demographics > First Name
	Alphanumeric, 30 characters	Identity.firstName
Middle Name	Reports the student's middle name.	Demographics > Middle Name
	Alphanumeric, 15 characters	Identity.middleName
State ID	Reports the student's state-assigned identification number.	Demographics > State ID
	Numeric, 10 digits	Person.stateID
Person ID	Reports the student's Campus-assigned identification number.	Demographics > PersonID
	Numeric, 6 digits	Identity.personID
Grade	Reports the grade levels included in the selected calendars. All grades in a given school are included.	Calendar Information > Grade Levels Calendar.grade
	Alphanumeric, 2 characters	
Gender	Reports the student's gender, either M or F.	Demographics > Gender
	Alphabetic, 1 character	Identity.gender
Race Code	Reports the student's assigned race/ethnicity. • American Indian or Alaskan Native = I • Asian = A • Black = B • White = W • Hispanic = H • Two or More Races = T	Demographics > Race/Ethnicity Identity.raceEthnicity
	Alphabetic, 1 character	
Local Neglected	Reports the student's Local Neglected Status, based on the Neglected checkbox marked on the enrollment record. • Yes (checkbox marked) = reports as 1 • No (checkbox not marked) = reports 0 Numeric, 1 digit	Enrollments > State Reporting Fields > Neglected EnrollmentWI.neglected
Primary Disability	Reports the student's Primary Disability, as marked on the student's locked IEP.	Special Education > Documents > Education Plan
	Alphanumeric, 3 characters	PlanState.disability1Plan.locked

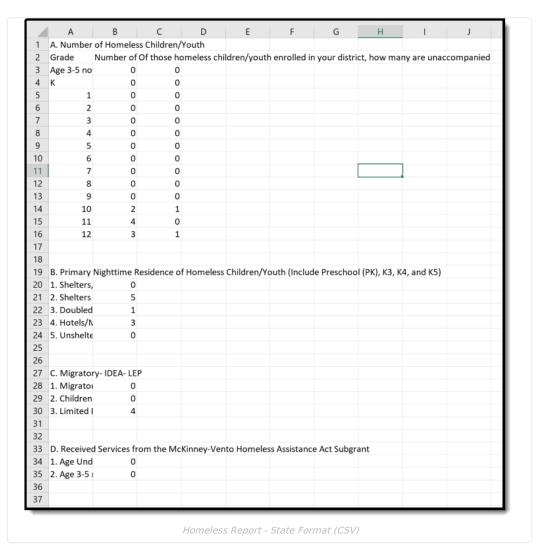



Data Element	Description	Location
English Proficiency	Reports the student's English Proficiency as assigned on the EL record.	Enrollments > State Reporting Fields > English Proficiency
	Numeric, 1 digit	English Learners (EL) > EL Services
		LEP.identifiedDate LEP.exitDate TestScore.scoreID
Migrant	Reports the student's Migrant status. If the student has an active Migrant record on the	Migrant
	report date, reports Y. Otherwise reports N. <i>Alphanumeric, 1 character</i>	Calculated
Homeless	Reports the student's Homeless status, as Y (student has a Homeless record) or N (student does not have a Homeless record).	Homeless > Homeless Detail Homeless homeless startDate
	Alphanumeric, 1 character	Tromeress startbate

Generate the End of Year Report

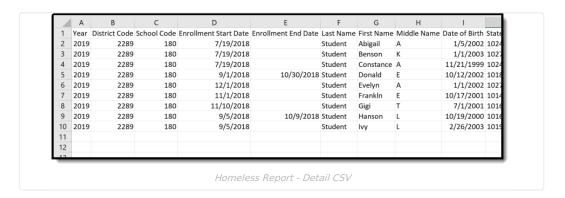
- 1. Enter the **Count Date** for the report.
- 2. Select the **Report Type** as **Homeless**.
- 3. Select the **Format** of the report.
- 4. Select the **Calendars** to include on the report.
- 5. Select the students to include in the report by choosing either a **Grade** level or an **Ad hoc Filter**.
- 6. Click the **Generate Extract** button to display the results of the report immediately. Click the **Submit to Batch** button to choose when the report generates. The report displays in the selected format.











Report Layout for Homeless Report

CSV and HTML State Formats

Data Element	Description	Location		
Section A: Number of Homeless Students				
Number of homeless children/youth enrolled in your district Grade: Age 3-5 not K	Report total count of students enrolled in the school that have a homeless record overlapping the selected calendar year by grade level AND The student's grade code matches the following: • K3: 3-yr-old KG • K4: 4-yr-old KG • K5: 5-yr-old KG • PK: Pre-Kindergarten Numeric, 4 digits	Homeless Homeless.startDate Homeless.endDate Enrollment > Grade		
Number of homeless children/youth enrolled in your district Grade: K	Report total count of students enrolled in the school that have a homeless record overlapping the selected calendar year by grade level AND The student's grade code matches the following: • KG: Kindergarten Numeric, 4 digits	Homeless Homeless.startDate Homeless.endDate Student Information > En		
Number of homeless children/youth enrolled in your district Grade: 1	Report total count of students enrolled in the school that have a homeless record overlapping the selected calendar year by grade level AND The student's grade code matches the following: • 01: Grade 1 Numeric, 4 digits	Homeless Homeless.startDate Homeless.endDate Enrollment > Grade		



Data Element	Description	Location
Number of homeless children/youth enrolled in your district Grade: 2	Report total count of students enrolled in the school that have a homeless record overlapping the selected calendar year by grade level AND	Homeless. Homeless.startDate Homeless.endDate
	The student's grade code matches the following: • 02: Grade 2	Enrollment > Grade
	Alphanumeric, 3 characters	
Number of homeless children/youth enrolled in your district	Report total count of students enrolled in the school that have a homeless record overlapping the selected calendar year by grade level	Homeless.
Grade: 3	AND	Homeless.endDate
	The student's grade code matches the following: • 03: Grade 3	Student Information > En
	Alphanumeric, 2 characters	
Number of homeless children/youth enrolled in your district Grade: 4	Report total count of students enrolled in the school that have a homeless record overlapping the selected calendar year by grade level	Homeless. Homeless.startDate Homeless.endDate
	The student's grade code matches the following: • 04: Grade 4	Enrollment > Grade
	Numeric, 3 digits	
Number of homeless children/youth enrolled in	Report total count of students enrolled in the school that have a homeless record overlapping the selected	Homeless
your district Grade: 5	calendar year by grade level AND	Homeless.startDate Homeless.endDate
	The student's grade code matches the following: • 05: Grade 5	Enrollment > Grade
	Numeric, 3 digits	
Number of homeless children/youth enrolled in your district Grade: 6	Report total count of students enrolled in the school that have a homeless record overlapping the selected calendar year by grade level	Homeless.startDate Homeless.endDate
	AND The student's grade code matches the following: • 06: Grade 6 Numeric, 3 digits	Enrollment > Grade



Data Element	Description	Location
Number of homeless children/youth enrolled in your district Grade: 7	Report total count of students enrolled in the school that have a homeless record overlapping the selected calendar year by grade level AND The student's grade code matches the following: • 07: Grade 7 Numeric, 3 digits	Homeless Homeless.startDate Homeless.endDate Enrollment > Grade
Number of homeless children/youth enrolled in your district Grade: 8	Report total count of students enrolled in the school that have a homeless record overlapping the selected calendar year by grade level AND The student's grade code matches the following: • 08: Grade 8 Numeric, 3 digits	Homeless Homeless.startDate Homeless.endDate Enrollment > Grade
Number of homeless children/youth enrolled in your district Grade: 9	Report total count of students enrolled in the school that have a homeless record overlapping the selected calendar year by grade level AND The student's grade code matches the following: • 09: Grade 9 Numeric, 3 digits	Homeless Homeless.startDate Homeless.endDate Enrollment > Grade
Number of homeless children/youth enrolled in your district Grade: 10	Report total count of students enrolled in the school that have a homeless record overlapping the selected calendar year by grade level AND The student's grade code matches the following: • 10: Grade 10 Numeric, 3 digits	Homeless Homeless.startDate Homeless.endDate Enrollment > Grade
Number of homeless children/youth enrolled in your district Grade: 11	Report total count of students enrolled in the school that have a homeless record overlapping the selected calendar year by grade level AND The student's grade code matches the following: • 11: Grade 11 Numeric, 3 digits	Homeless.startDate Homeless.endDate Enrollment > Grade



Data Element	Description	Location
Number of homeless children/youth enrolled in your district Grade: 12	Report total count of students enrolled in the school that have a homeless record overlapping the selected calendar year by grade level AND The student's grade code matches the following: • 12: Grade 12 Numeric, 3 digits	Homeless Homeless.startDate Homeless.endDate Enrollment > Grade
Of those homeless children/youth enrolled in your district, how many are unaccompanied Grade: Age 3-5 not K	Reports total count of students enrolled in the school that have a homeless record overlapping the selected calendar year AND have an Unaccompanied Youth status of "Y: Yes" by grade level AND The student's grade code matches the following: • K3: 3-yr-old KG • K4: 4-yr-old KG • K5: 5-yr-old KG • PK: Pre-Kindergarten Numeric, 3 digits	Homeless Homeless.startDate Homeless.endDate Homeless.unaccompanied Enrollment > Grade
Of those homeless children/youth enrolled in your district, how many are unaccompanied Grade: K	Reports total count of students enrolled in the school that have a homeless record overlapping the selected calendar year AND have an Unaccompanied Youth status of "Y: Yes" by grade level AND The student's grade code matches the following: • KG: Kindergarten Numeric, 3 digits	Homeless Homeless.startDate Homeless.endDate Homeless.unaccompanied Enrollment > Grade
Of those homeless children/youth enrolled in your district, how many are unaccompanied Grade: 1	Reports total count of students enrolled in the school that have a homeless record overlapping the selected calendar year AND have an Unaccompanied Youth status of "Y: Yes" by grade level AND The student's grade code matches the following: • 01: Grade 1 Numeric, 3 digits	Homeless Homeless.startDate Homeless.endDate Homeless.unaccompanied Enrollment > Grade



Data Element	Description	Location
Of those homeless children/youth enrolled in your district, how many are unaccompanied Grade: 2	Reports total count of students enrolled in the school that have a homeless record overlapping the selected calendar year AND have an Unaccompanied Youth status of "Y: Yes" by grade level AND The student's grade code matches the following: • 02: Grade 2 Numeric, 3 digits	Homeless Homeless.startDate Homeless.endDate Homeless.unaccompanied Enrollment > Grade
Of those homeless children/youth enrolled in your district, how many are unaccompanied Grade: 3	Reports total count of students enrolled in the school that have a homeless record overlapping the selected calendar year AND have an Unaccompanied Youth status of "Y: Yes" by grade level AND The student's grade code matches the following: • 03: Grade 3 Numeric, 3 digits	Homeless Homeless.startDate Homeless.endDate Homeless.unaccompanied Enrollment > Grade
Of those homeless children/youth enrolled in your district, how many are unaccompanied Grade: 4	Reports total count of students enrolled in the school that have a homeless record overlapping the selected calendar year AND have an Unaccompanied Youth status of "Y: Yes" by grade level AND The student's grade code matches the following: • 04: Grade 4 **Numeric, 3 digits*	Homeless Homeless.startDate Homeless.endDate Homeless.unaccompanied Enrollment > Grade
Of those homeless children/youth enrolled in your district, how many are unaccompanied Grade: 5	Reports total count of students enrolled in the school that have a homeless record overlapping the selected calendar year AND have an Unaccompanied Youth status of "Y: Yes" by grade level AND The student's grade code matches the following: • 05: Grade 5 Numeric, 3 digits	Homeless Homeless.startDate Homeless.endDate Homeless.unaccompanied Enrollment > Grade



Data Element	Description	Location
Of those homeless children/youth enrolled in your district, how many are unaccompanied Grade: 6	Reports total count of students enrolled in the school that have a homeless record overlapping the selected calendar year AND have an Unaccompanied Youth status of "Y: Yes" by grade level AND The student's grade code matches the following: • 06: Grade 6	Homeless Homeless.startDate Homeless.endDate Homeless.unaccompanied Enrollment > Grade
Of those homeless children/youth enrolled in your district, how many are unaccompanied Grade: 7	Numeric, 3 digits Reports total count of students enrolled in the school that have a homeless record overlapping the selected calendar year AND have an Unaccompanied Youth status of "Y: Yes" by grade level AND	Homeless Homeless.startDate Homeless.endDate Homeless.unaccompanied
	The student's grade code matches the following: • 07: Grade 7 Numeric, 3 digits	Enrollment > Grade
Of those homeless children/youth enrolled in your district, how many are unaccompanied Grade: 8	Reports total count of students enrolled in the school that have a homeless record overlapping the selected calendar year AND have an Unaccompanied Youth status of "Y: Yes" by grade level AND The student's grade code matches the following: • 08: Grade 8 Numeric, 3 digits	Homeless Homeless.startDate Homeless.endDate Homeless.unaccompanied Enrollment > Grade
Of those homeless children/youth enrolled in your district, how many are unaccompanied Grade: 9	Reports total count of students enrolled in the school that have a homeless record overlapping the selected calendar year AND have an Unaccompanied Youth status of "Y: Yes" by grade level AND The student's grade code matches the following: • 09: Grade 9 Numeric, 3 digits	Homeless Homeless.startDate Homeless.endDate Homeless.unaccompanied Enrollment > Grade
Of those homeless children/youth enrolled in your district, how many are unaccompanied Grade: 10	Reports total count of students enrolled in the school that have a homeless record overlapping the selected calendar year AND have an Unaccompanied Youth status of "Y: Yes" by grade level AND The student's grade code matches the following: • 10: Grade 10 Numeric, 3 digits	Student Information > Pro > Homeless Homeless.startDate Homeless.endDate Homeless.unaccompanied Enrollment > Grade



Data Element	Description	Location
Of those homeless children/youth enrolled in your district, how many are unaccompanied Grade: 11	Reports total count of students enrolled in the school that have a homeless record overlapping the selected calendar year AND have an Unaccompanied Youth status of "Y: Yes" by grade level AND	Homeless Homeless.startDate Homeless.endDate Homeless.unaccompanied
	The student's grade code matches the following: • 11: Grade 11	Enrollment > Grade
	Numeric, 3 digits	
Of those homeless children/youth enrolled in your district, how many are unaccompanied Grade: 12	Reports total count of students enrolled in the school that have a homeless record overlapping the selected calendar year AND have an Unaccompanied Youth status of "Y: Yes" by grade level	Homeless > Unaccompan Homeless.startDate Homeless.endDate Homeless.unaccompanie
	The student's grade code matches the following: • 12: Grade 12	Enrollment > Grade
	Numeric, 3 digits	
Section B: Primary Nighttime	Residence of Homeless Children/Youth	
Shelters, transitional housing, and awaiting foster care 12/10/2016	Reports total count of students enrolled in the school that have a homeless record overlapping the selected calendar year AND have the Primary Nighttime Residence field populated with 05: Shelters, transitional housing and awaiting foster care until Dec. 10, 2016. Numeric, 3 digits	Homeless > Primary Nigh Homeless.primaryNightTi
Shelters and transitional housing 12/10/2016	Reports total count of students enrolled in the school that have a homeless record overlapping the selected calendar year AND have the primary Nighttime Residence field populated with 01: Shelters and transitional housing. Numeric, 3 digits	Homeless > Primary Nigh Homeless.primaryNightTi
Doubled-Up	Reports total count of students enrolled in the school that have a homeless record overlapping the selected calendar year AND have the primary Nighttime Residence field populated with 02: Doubled-Up. Numeric, 3 digits	Homeless > Primary Nigh Homeless.primaryNightTi



Data Element	Description	Location
Hotels/Motels	Reports total count of students enrolled in the school that have a homeless record overlapping the selected calendar year AND have the primary Nighttime Residence field populated with 03: Hotels/Motels.	Homeless > Primary Night
	Numeric, 3 digits	
Unsheltered	Reports total count of students enrolled in the school that have a homeless record overlapping the selected calendar year AND have the primary Nighttime Residence field populated with 04: Unsheltered.	Homeless > Primary Night
	Numeric, 3 digits	
Section C: Migratory- IDEA- LE	EP	
Migratory children/youth	Reports total count of students enrolled in the school that have a non-expired migrant record that overlaps the selected calendar year Numeric, 3 digits	Migrant Migrant.eligibilityExpiration
Children with disabilities (IDEA)	Reports total count of students enrolled in the school that have a locked IEP AND have start and end dates that overlap the selected calendar year AND The student's Special Ed Status (Student Information > General > Enrollments > Special Ed Fields) is marked as "Yes". If it is marked as "No" and the Special Ed Exit Date contains a date on or after the enrollment start date for the selected calendar, then do include in the total count. Otherwise, do not include in the total count. Numeric, 3 digits	Special Education > Gen Plan.startDate Plan.endDate
Limited English Proficient (LEP) Students	Reports total count of students enrolled in the school that have an English Learners (EL) record with a Program Status of "EL" or "Exited EL" AND The EL record has a start date on any date on or before the enrollment end date (or calendar end date if the enrollment end date is null) on the selected calendar OR an end date on any date on or after the enrollment start date on the selected calendar. Numeric, 3 digits	English Learners (EL) Lep.identifiedDate Lep.exitDate
	from the McKinney-Vento Homeless Assistance Ac	

Section D: Received Services from the McKinney-Vento Homeless Assistance Act Subgrant



Data Element	Description	Location
Age under 3	Reports total count of children/youth receiving services under age 3. Age is calculated by the student's age on the enrollment end date (or calendar end date if the enrollment end date is null) for the school where the services are received. Numeric, 3 digits	Homeless > Homeless Se Homeless.homelessServe
Age 3-5 not K	Reports total count of children/youth receiving services ages 3-5 not K. Includes children between ages 3 and 5 that are not enrolled in the 5-year-old Kindergarten that precedes 1st grade. If a 4-year-old is enrolled in 5-year-old Kindergarten, do NOT include them in this count. Age is calculated by the student's age on the enrollment end date (or calendar end date if the enrollment end date is null) for the school where the services are received. Numeric, 3 digits	Homeless > Homeless Set

Detail CSV Format

The Detail CSV Format is provided to aid users in data analysis and troubleshooting. This format is not submitted to the state. The Student Focus report provides detailed information for Title I students actively enrolled in eligible schools.

Data Element	Description	Location
Year	Indicates the end year of the selected school year for which the report was generated. Numeric, 4 digits	Calendar Information > End Date Calendar.endYear
District Code	Identification number assigned to the district by the Department of Public Instruction. Numeric, 4 digits	District Information > District Number District.number
School Code	Identification number assigned to the school by the local district or by DPI. Numeric, 4 digits	School Information > School Number School.number
Enrollment Start Date	Reports the student's enrollment start date at the school for the selected calendar Date field, 10 characters (MM/DD/YYYY)	Enrollment > General Enrollment Information > Start Date Enrollment.startDate



Data Element	Description	Location
Enrollment End Date	Reports the student's enrollment end date at the school for the selected calendar	Enrollment > General Enrollment Information > End Date
	Date field, 10 characters (MM/DD/YYYY)	Enrollment.endDate
Last Name	Reports the student's last name.	Demographics > Last Name
	Alphanumeric, 50 characters	Identity.lastName
First Name	Reports the student's first name.	Demographics > First Name
	Alphanumeric, 30 characters	Identity.firstName
Middle Name	Reports the student's middle name.	Demographics > Middle Name
	Alphanumeric, 15 characters	Identity.middleName
State ID	Reports the student's state-assigned identification number.	Demographics > State ID
	Numeric, 10 digits	Person.stateID
Person ID	Reports the student's Campus-assigned identification number.	Demographics > PersonID
	Numeric, 6 digits	Identity.personID
Grade	Reports the grade levels included in the selected calendars. All grades in a given school are included. Alphanumeric, 2 characters	Calendar Information > Grade Levels Calendar.grade
Homeless Start Date	Reports the Start Date for the selected homeless record Date field, 10 characters (MM/DD/YYYY)	Homeless Homeless.startDate
Homeless End Date	Reports the End Date for the selected homeless record Date field, 10 characters (MM/DD/YYYY)	Homeless Homeless.endDate
Homeless child/youth enrolled in district and unaccompanied	Reports 'Y' if the student has an active homeless record for the specified district and they are marked as unaccompanied. Else report 'N'.	Homeless > Unaccompanied Youth Homeless.unaccompaniedYouth
	Alphabetic, 1 character	



Data Element	Description	Location
Shelters, transitional housing, and awaiting foster care up to 12/10/2016	Reports 'Y' if the student's Primary Night Time Residence is marked as Shelter, Transitional Housing, or Awaiting Foster Care AND the homeless record is on or before 12/10/2016. Else report 'N' Alphabetic, 1 character	Homeless > Primary Night Time Residence Homeless.primaryNighttimeResidence
Shelters and transitional housing after 12/10/2016	Reports 'Y' if the student's Primary Night Time Residence is marked as Shelter or Transitional Housing AND the homeless record is after 12/10/2016. Else report 'N' Alphabetic, 1 character	Homeless > Primary Night Time Residence Homeless.primaryNighttimeResidence
Doubled-Up	Reports 'Y' if the student's Primary Night Time Residence is marked as Doubled-Up. Else report 'N' Alphabetic, 1 character	Homeless > Primary Night Time Residence Homeless.primaryNighttimeResidence
Hotels/Motels	Reports 'Y' if the Primary Night Time Residence status is marked as Hotels/Motels. Else report 'N' Alphabetic, 1 character	Homeless > Primary Night Time Residence Homeless.primaryNighttimeResidence
Unsheltered	Reports 'Y' if the Primary Night Time Residence status is marked as Unsheltered. Else report 'N' Alphabetic, 1 character	Homeless > Primary Night Time Residence Homeless.primaryNighttimeResidence
Migratory children/youth	Reports 'Y' if the student enrolled in the school has a non-expired migrant record that overlaps the selected calendar year. Else report 'N' Alphabetic, 1 character	Migrant Migrant.lastQualifyingArrivalDate Migrant.eligibilityExpirationDate



Data Element	Description	Location
Children with disabilities (IDEA)	Reports 'Y' if the student enrolled in the school has a locked IEP AND has start and end date that overlap the selected calendar year AND The student's Special Ed Status (Student Information > General > Enrollments > Special Ed Fields) is marked as "Yes". If it is marked as "No" and the Special Ed Exit Date contains a date <i>on or after</i> the enrollment start date for the selected calendar, then <i>do</i> include in the total count. Otherwise, do <i>not</i> include in the total count. Else report 'N'	Special Education > General > Documents Plan.startDate Plan.endDate
Limited English Proficient (LEP) Students	Reports 'Y' if the student enrolled in the school has an English Learners (EL) record with a Program Status of "EL" or "Exited EL". AND The EL record has a start date on any date on or before the enrollment end date (or calendar end date if the enrollment end date is null) on the selected calendar OR an end date on any date on or after the enrollment start date on the selected calendar. Else reports 'N' Alphabetic, 1 character	English Learners (EL) Lep.identifiedDate Lep.exitDate
Receiving Services from McKinney-Vento Homeless Assistance Act Subgrant	Reports 'Y' if the student has received services from the McKinney-Vento Homeless Assistance Act Subgrant (See Section D - DE11 and DE12). Else reports 'N'	Homeless > Homeless Served Homeless.homelessServed
	Alphabetic, 1 character	