

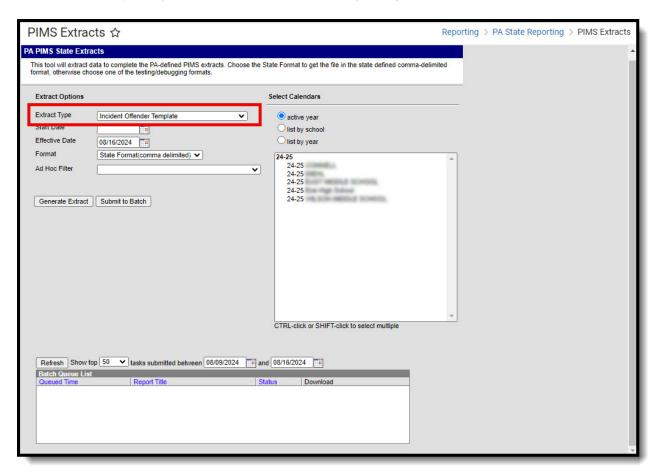
PIMS Incident Offender Template (Pennsylvania)

Last Modified on 05/06/2025 12:28 pm CDT

Tool Search: PIMS Extracts

The Incident Offender Template connects one or multiple offenders to each specific incident.

See the PIMS Reporting article for additional PIMS Reporting information.



Report Logic

Only behavior incidents that are marked as Submitted, In Progress or Complete report. Behavior incidents that are in Draft status do not report.

Reports all matching students from that school for the selected calendar. Students report even when they are enrolled in a different calendar and the calendar in which they are enrolled is not selected on the extract editor. Reports all associated behavior data from an incident that happened in a selected calendar. Incident and incident related reports are not included in the report population when the calendar selected in the extract editor is not the calendar in which the incident was documented. Incidents and students involved in incidents do not report in calendars marked as Exclude (System Administration > Calendar > Calendar > Exclude).



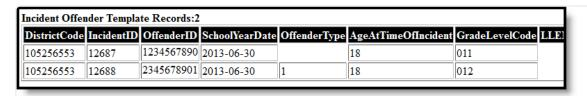
Only one record reports per incident ID and student state ID for the offender. Reports only students with one more weapons involved in the incident.

The offender template reports the behavior event but also reports data on resolutions. Each resolution may contain some or all of the data, when there are multiple resolutions. When data exists in different or multiple state coded resolutions data is pulled from any one of the resolutions.

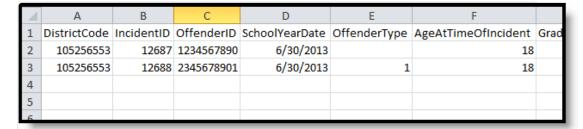
Student enrollments marked as State Exclude do not report.

Generate the Incident Offender **Template**

- 1. Select Incident Offender Template from the Extract Type from the dropdown list.
- 2. Enter the **Start Date** of the extract in *mmddyy* format or use the calendar icon to select a date.
- 3. Enter the **Effective Date** of the extract in *mmddyy* format or use the calendar icon to select a date.
- 4. Select the **Format** of the extract.
- 5. When desired, select an **Ad hoc Filter** to return only those students included in that filter.
- 6. Select the appropriate Calendar(s) from which to include data on the extract.
- 7. Click the Generate Extract button or the Submit to Batch button, when available. The extract displays in the selected format.



Incident Offender Template, HTML Format



Incident Offender Template, CSV Format

Report Layout

Element	Description	Campus Interface
---------	-------------	------------------

Copyright © 2010-2025 Infinite Campus. All rights reserved.



Element	Description	Campus Interface
Submitting District Code	State District Number Reports the district number of the reporting school unless there is a different district located in the serving district. Numeric, 9 digits	District Information > District Detail > State District Number Enrollments > State Reporting Fields > Serving District District.districtNumber
Incident ID	Reports the identification number assigned to the behavior event. Numeric, 30 digits	Behavior > Behavior Event > Event ID BehaviorEvent.eventID
Offender ID	Reports the offender's State ID Number. All offenders report, including non-student offenders. Assigning Offender ID Logic: • When the Student State ID is populated, it is used as the Offender ID. • The local Staff Member Number is checked when the Student State ID is null. • The local staff number is used as the offender ID when it is populated. • When both the Student State ID and local Staff Member Number fields are null, the Person ID is used as the Offender ID with an appended W (for example, 123456789W). Numeric, 20 digits	Demographics > Person Identifiers > Student State ID, Local Staff Member Number, or PersonID Person.stateID
School Year Date	Reports the end date of the school year. Date field, 10 characters, 20XX-06-30	Calendar Information > Calendar Info > End Date Calendar.endDate



Element	Description	Campus Interface
Offender Type	Reports the code associated with the participant's role as the offender in the event. • 1 - Student • 2 - Student with IEP • 3 - Student from another school • 4 - Parent • 5 - Adult visitor/intruder • 6 - District Employee • 7 - Other or unknown Logic for reporting Code 2 - Student with IEP looks at the student's Enrollment Special Ed editor. The Special Ed Status must be Y: Has IEP at the time of the incident. Numeric, 1 character	Behavior Management > Events and Participants > Participant Details > Relationship to School Enrollments > Special Ed Fields BehaviorRole.relationshipToSchool
Age at Time of Incident	Reports the student's age at the time of the incident. Numeric, 3 digits	Demographics > Person Information > Date of Birth Identity.birthDate
Grade Level Code at Time of Incident	Reports the student's grade level at the time of the incident. Alphanumeric, 2 characters	Enrollments > General Enrollment Information > Grade Enrollment.grade
LLE Notified Indicator	Indicates whether local law enforcement was contacted regarding the incident. Alphabetic, 1 character	Behavior > Behavior > Behavior Management > New Participant > Law Enforcement Involved BehaviorResolution.lawEnforcement
Name of LLE Office Contacted	When local law enforcement was contacted about the incident, this field reports the name of the responding office. This field is required when the LLE Notified Indicator reports a value of Y. When that field is blank, this field reports 'Local Police'. Alphanumeric, 100 characters	Behavior Management > New Participant > LLE Office BehaviorResolution.lawContactName



Element	Description	Campus Interface
Arrested Code	Indicates whether the offender was arrested. Options are: N - Not Arrested YW - Arrested for weapons violation YN - Arrested but not for weapons violation Alphanumeric, 2 characters	Behavior Management > New Participant > Arrest Code BehaviorResolution.ArrestedCode
Adjudication Code	The type of adjudication of the offender. This code is required when the Arrested Code is YW or YN. Options are: • 1 - Adjudicated delinquent • 2 - Convicted as Adult • 3 - Probation • 4 - Citation • 5 - Fined • 6 - Unknown • 7 - Withdrawal of charge • 8 - Found not guilty Numeric, 1 digit	Behavior Management > New Participant > Adjudication Code BehaviorResolution.AdjudicationCode
Field 12	Does not report.	N/A
Weapon Detected Method Code	A description of how the weapons involved in the incident for the offender were detected. Options are: • 1 - Detected by scanner/security • 2 - Detected by school staff • 3 - Detected by fellow student • 4 - Detected by other adult visitor • 5 - Other Numeric, 1 character	Behavior Management > New Participant > Weapon Detected BehaviorRole.weaponsDetected
Weapon Detected Comment	Reports the comment associated with the Weapon Detected Method. This field is required when the Weapon Detected Method Code is 5: Other. Alphanumeric, 50 characters	Behavior Management > New Participant > Weapon Detected Comment BehaviorRole.weaponsDetectedComment



Element	Description	Campus Interface

Field 15	This field is not collected.	N/A
Primary Disability Code	Reports the student's assigned primary disability from the Special Education Enrollment editor.	Enrollments > Special Ed Fields > Primary Disability Enrollment.primaryDisabilty
	This is required when the Offender Type field reports 2: Student with IEP. The Primary Disability from the enrollment that is active or the most recent enrollment on the date of the incident reports.	
	When the Offender Type field does NOT report a value of 2, this field reports blank.	
	Numeric, 4 digits	



Element	Description	Campus Interface
Injury Severity Code	Indicates whether the offender sustained a physical injury, as noted on the Behavior Participant Detail editor. • Reports a value of 1 when the Injury field has a selection of 1: No Injury. • Reports a value of 3 when the Injury field has a selection of 2: Minor Injury or 3: Major Injury. • Reports a value of 4 when the Injury field has a selection of 4: Serious Bodily Injury. • Reports a value of 5 when the Injury field has a selection of 5: Resulting in Death. Numeric, 1 digit	Behavior Management > Participant Details > Injury BehaviorRole.injury
Fields 18-20	These fields are not collected.	N/A



Element	Description	Campus Interface
Offender District of Residence	Indicates the resident district of the offending student.	Enrollments > State Reporting Fields > Resident District
	When the Offender Type (field 5) is 1 (Student), 2 (Student with IEP), or 3 (Student from another	District Information > District Detail > State District Number
	school), the Resident District reports from the active enrollment record or from the enrollment record that is most	Enrollments > State Reporting Fields > PIMS Residence States = B or C/Funding District
	recent on the date of the incident. When the Resident District field is not populated, the District of Resident reports from the State District Number.	Enrollment.residentDistrict Enrollment.fundingDistrict
	When the Offender Type is not a value of 1, 2, or 3, this field reports blank.	
	When the PIMS Residence Status is B:1305 or C:1305, then the Funding District reports. When the Funding District is null, the State District Number reports.	
	Alphanumeric, 9 characters	



Element	Description	Campus Interface
Primary Placement Type	Reports the student's placement type. A value of Y reports when: The student has an IEP (field 5, Offender Type = 2: Student with an IEP) AND The Student Status field on the student's State Reporting Enrollment record is R: Court Placed OR The student's IEP Plan Header value for Was this student agency placed? is marked. A value of N reports when: The Offender Type field is NOT 2: Student with an IEP The Student Status field on the student's State Reporting Enrollment record is NOT R: Court Placed OR The student's IEP Plan Header value for Was this student agency placed? is not marked. Alphanumeric, 1 character	Enrollments > State Reporting Fields > Student Status Special Ed Documents > Documents > IEP > Education Plan > Was this student agency placed? Enrollment.studentStatus SEPlan.AgencyPlaced

Previous Versions

PIMS Incident Offender Template (Pennsylvania) [.2247 - .2323] PIMS Incident Offender Template (Pennsylvania) [.2231 - .2243]