

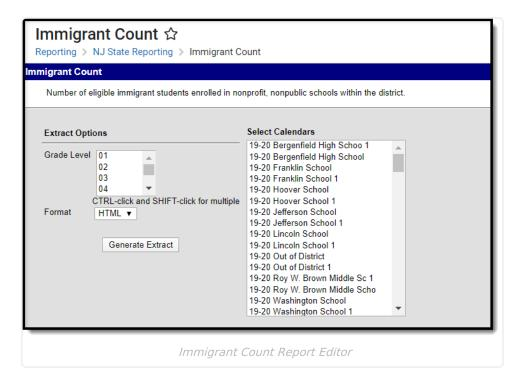
Immigrant Count (New Jersey)

Last Modified on 10/21/2024 8:21 am CDT

Tool Search: Immigrant Count

Report Logic | Report Editor | Generate the Report | Report Layout

The Immigrant Count returns a count of the number of eligible immigrant students enrolled in non-public schools within the district.



Report Logic

Students are included on the report when the Immigrant field on their enrollment record is set to Y: Yes.

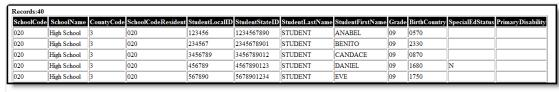
Report Editor

Field	Description
Grade Level	Students enrolled in the selected grade level are returned. More than one grade level can be selected.
Format	Indicates how the report generates: • HTML • CSV
Select Calendar	Select at least one calendar from which to report students considered immigrants.

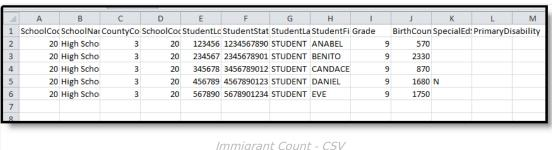


Generate the Report

- 1. Select the desired **Grade Level**.
- 2. Select the desired **Calendars** from which to report students.
- 3. Select the desired **Format**.
- 4. Click the **Generate Extract** button. The report displays in a new window.



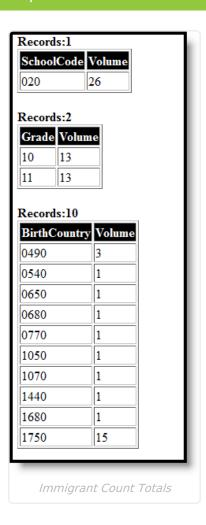
Immigrant Count - HTML



Immigrant Count - CSV

After the list of students, a total count of records broken down by School Code, Grade Level and Birth Country displays.





Report Layout

_		
Data Element	Description	Location
School Code	Reports the state-assigned school number.	System Administration > Resources > School > School Detail > State School Number
	Numeric, 3 digits	School.number
School Name	Reports the student's attending school name. Alphanumeric, 50 characters	System Administration > Resources > School > School Detail > Name School.name
County Code	Reports the number of the county associated with the selected calendar. If no county is selected, reports a value of 00.	System Administration > Resources > Counties > Number County.number
	Numeric, 2 digits	



Data Element	Description	Location
School Code Resident	Reports the student's assigned Resident School. Numeric, 3 digits	Student Information > General > Enrollments > State Reporting Fields > Resident School
		Enrollment.resident District
Student Local ID	The number assigned and maintained by the local school district that is unique for each student.	Census > People > Demographics > Student Number
	Numeric, 6 digits	Person.studentNumber
Student State ID	The number assigned and maintained by the New Jersey Department of Education that is unique for each student.	Census > People > Demographics > State ID
	Numeric, 10 digits	Person.stateID
Student Last Name	The legal last name of the student.	Census > People > Demographics > Last Name
	Alphanumeric, 40 characters	Identity. lastName
Student First Name	The legal first name of the student.	Census > People > Demographics > First Name
	Alphanumeric, 35 characters	Identity. firstName
Grade	Reports the student's grade level of enrollment based on when the student was assessed.	Student Information > General > Enrollment > General Enrollment Information > Grade
	Alphanumeric, 2 characters	Enrollment.grade
Birth Country	The code representing the country in which the student was born.	Census > People > Demographics > Country of Birth
	Alphabetic, 4 characters	Identity. birthCountry
Special Ed Status	Reports the student's assigned special education status (Y or N). Alphabetic, 1 character	Student Information > General > Enrollment > Special Ed Fields > Status
	,	Enrollment.specialEd Status



Data Element	Description	Location
Primary Disability	The outcome of an eligibility assessment for special education and related services. This field reports a null value unless a primary disability code is selected.	Student Information > General > Enrollments > Special Ed Fields > Primary Disability
	Numeric, 2 digits	Enrollment.disability