

## Resource Preferences (Kansas v3.6)

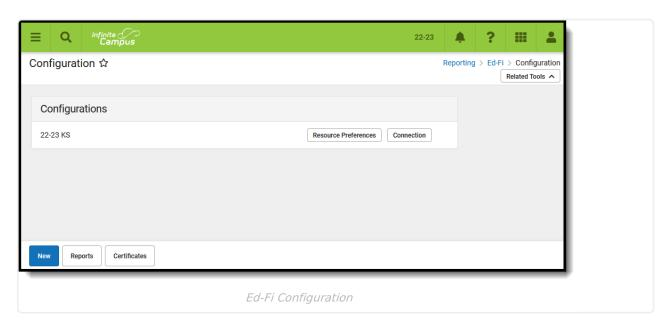
Last Modified on 03/11/2024 8:47 am CDT

Prerequisites | Resource Preferences | Kansas Ed-Fi v3.6 Resource Preferences

Tool Search: Configuration

The Ed-Fi Configuration tool is used to establish Ed-Fi data resources. Once Resource Preferences have been selected, the following occurs:

- 1. A valid configuration is made.
- 2. Ed-Fi IDs are assigned to users.
- 3. Data flows properly from Campus to Ed-Fi.



## **Prerequisites**

- Ed-Fi functionality must be enabled via the Enable Ed-Fi System Preference.
- Ed-Fi should be properly configured via the Ed-Fi Configuration tool.

## **Resource Preferences**

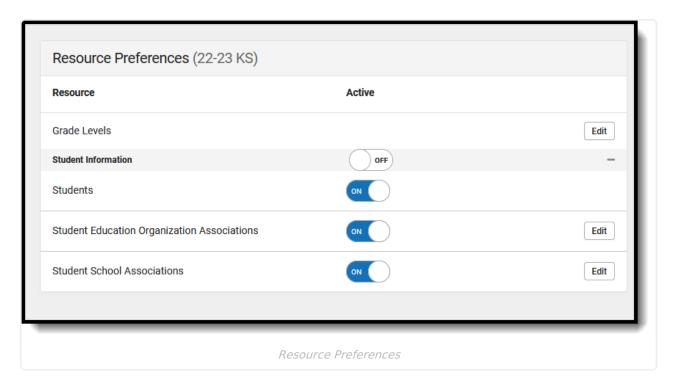
Resource Preferences determine which information is sent to Ed-Fi. These options apply to all schools within the district. Some mapping screens may be 'read only' when specific business rules are required by your state. Refer to the Ed-Fi v3.6 articles for these business rules.

For each resource, choose Edit or Configure to map items like Scores or Grade Levels to an Ed-Fi Code. These items are called Descriptors.

- Configure displays when preferences have not previously been saved.
- Edit displays when preferences have already been set and saved.

Resources can be expanded by clicking the plus sign or collapsed by clicking the minus sign.





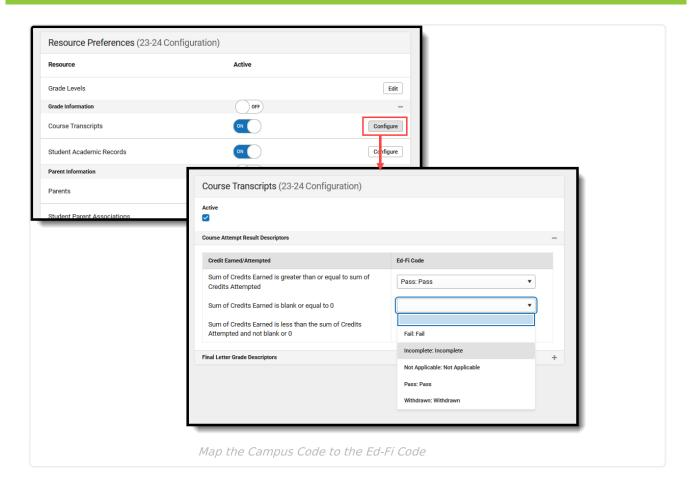
When the Configure or Edit button does not display, the resource does not need to be mapped and the toggle button can be used to turn the resource on or off. Select a link below to view how to set the Resource Preferences.

Resources should be toggled off until all data setup is complete and the district is ready to send data to Ed-Fi.

- 1. Select the **Resource Preferences** button for the current school year. This name may vary depending on the Connection Name that was entered when adding the Connection, but should be similar to **23-24 KS Configuration**. The list of available resources displays.
- 2. Click the **Edit** or **Configure** button to modify the resource preferences.
- 3. Click **Save** when finished mapping the Descriptors.
- 4. Turn the resource preference to **ON.**
- 5. **Close** the Resource Preferences when finished.

Any item not mapped DOES NOT REPORT to Ed-Fi.





## Kansas Ed-Fi v3.6 Resource Preferences

The following provides details on each Resource and the desired preference for proper reporting with the state of Kansas.

Resource	Preferences
Grade Levels	The Grade Levels Resource cannot be toggled on or off because multiple resources use to determine grade level information.
	Each <b>Grade Level Name</b> available in the district needs to be mapped to a corresponding Ed-Fi Code.
	See the Grade Levels article for more information.
Grade Information	
Grades	Map the <b>Grade Type Descriptors</b> of Grading Task to the Ed- Fi Code (Semester, Term, Quarter).
Grading Periods	Map the <b>Grading Period Descriptor</b> - First Nine Weeks, First Semester, etc.



Resource	Preferences	
Schedule Information		
Course Offerings	No additional configuration is needed.	
Sections	Map the <b>Educational Environment Descriptors</b> and the <b>Course Level Characteristic Descriptions</b> to the appropriate Ed-Fi Code.	
Sessions	Map the Term (Q1, Q2, etc.) for each calendar.  ▶ Click here to expand	
Student Information		
School School Associations	Map the <b>Enrollment State End Status</b> to the appropriate Ed-Fi Code for <b>Exit Withdraw Type Descriptors</b> .	