

GPA Calculations in Campus [.2132 - .2247]

Last Modified on 08/22/2023 9:14 am CDT

You are viewing a previous version of this article. See GPA Calculations in Campus for the most current information.

GPA Information in Ad hoc | GPA Options | Term GPA Calculation | GPA Values | Term GPA Weight | Cumulative GPA | Cumulative GPA Value | Cumulative GPA Weight | Rolling Cumulative GPA | Use Bonus Points | GPA Decimal Placement

Campus automatically calculates students' cumulative GPAs in student transcripts based on the GPA Weight and GPA Values of courses in which the student received credit. The information in this article describes each type of GPA calculation.

See the Grading and Standards module for information on using these tools.

GPA Information in Ad hoc

The following options are available when creating **Student Data Type** filters using the Filter Designer.

Term GPA

Term GPA fields are available in the **Grading** > **Term GPA** folder. Fields are available for GPA, weight, unweighted GPA, GPA plus bonus points, and unweighted GPA plus bonus points. Term GPA can be added to a query for Terms 1-12.

i	-	-	elected Fields rmGPA.term1GPA
 Assessment Grading Grading Gerating Gerating<		ter ter	rmGPA.term1unweightedGPA rmGPA.term1unweightedGPA rmGPA.term1GPA + bonusPoints rmGPA.term1unweightedGPA + bonusPoints
Inction			Edit Function

Compound Term GPA

Infinite Campus

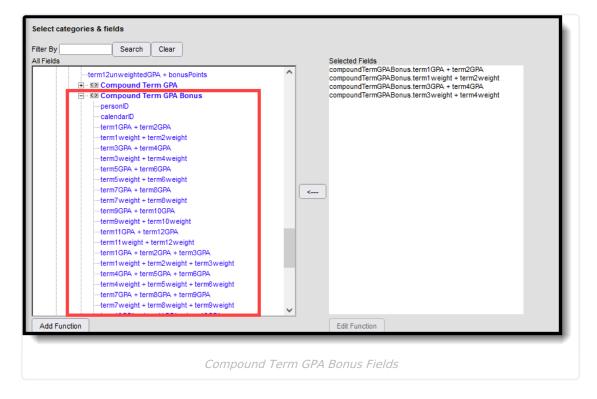
> Compound GPA information (term 1 plus term 2, for example) is also available **Grading > Term GPA > Compound Term GPA** folder.

Select categories & fields	
Filter By Search Clear	
All Fields	Selected Fields
All Fields	Selected Fields compoundTermGPA.term1GPA + term2GPA compoundTermGPA.term3GPA + term4GPA compoundTermGPA.term5GPA + term8GPA compoundTermGPA.term7GPA + term8GPA compoundTermGPA.term7Weight + term8Weight compoundTermGPA.term7Weight + term8Weight
Compound T	cran CBA Fields
Compound re	erm GPA Fields



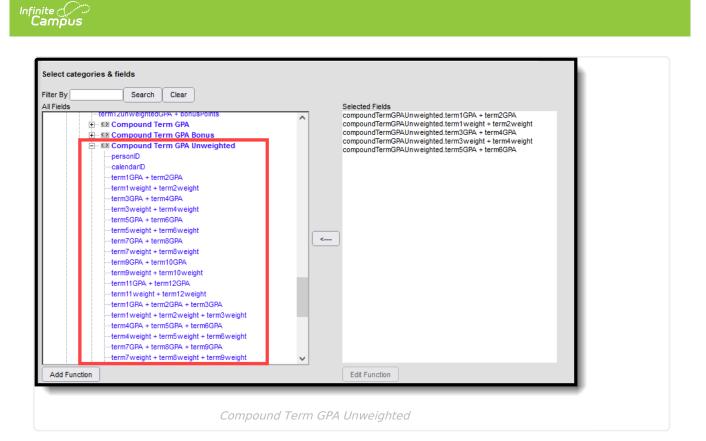
Compound Term GPA Bonus

Compound GPA information (term 1 plus term 2, for example) is also available **Grading > Term GPA > Compound Term GPA Bonus** folder. These fields provide the student's GPA calculated using the **Weighted GPA value plus Bonus Points**.



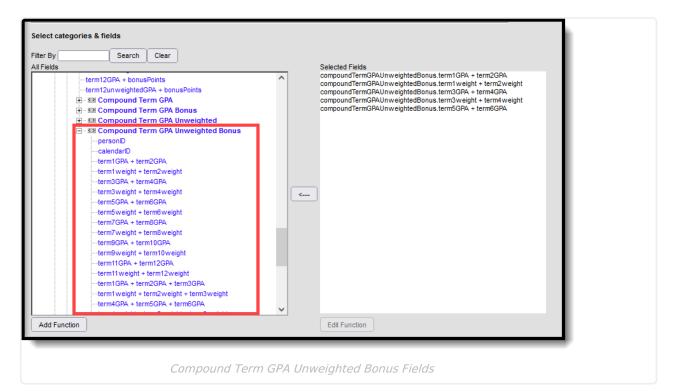
Compound Term GPA Unweighted

Compound GPA information (term 1 plus term 2, for example) is also available **Grading > Term GPA > Compound Term GPA Unweighted** folder. These fields provide the student's GPA calculated using the **Unweighted GPA value**.



Compound Term GPA Unweighted Bonus

Compound GPA information (term 1 plus term 2, for example) is also available **Grading > Term GPA > Compound Term GPA Unweighted Bonus** folder. These fields provide the student's GPA calculated using the **Unweighted GPA value plus Bonus Points**.

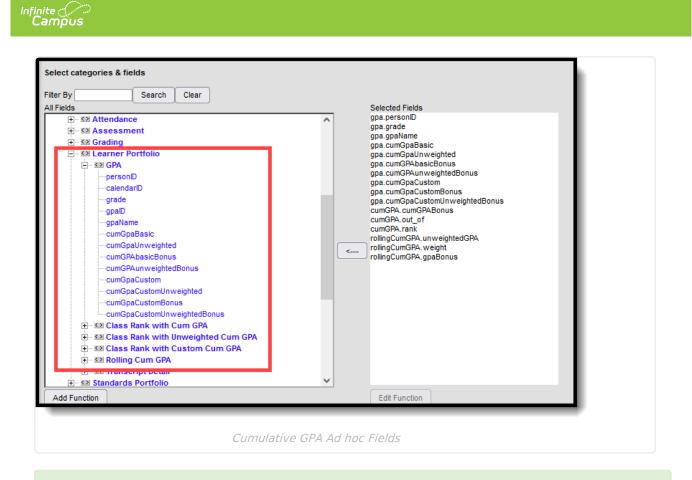


Cumulative GPA



Use the following cumulative GPA options to report a student's cumulative GPA when building **Student Data** filters:

Query Wizard Path	Fields
Student > Learner Portfolio > GPA	gpa.gpaID gpa.gpaName gpa.cumGpaBasic gpa.cumGPAUnweighted gpa.cumGPAbasicBonus gpa.cumGPACustomUnweighted gpa.cumGPACustomUnweighted gpa.cumGPACustomBonus gpa.cumGPACustomUnweightedBonus
Student > Learner Portfolio > Class Rank with Cum GPA	cumGPA.cumGPA cumGPA.cumGPABonus cumGPA.rank cumGPA.out_of
Student > Learner Portfolio > Class Rank with Unweighted Cum GPA	unweightedGPA.cumGPA unweightedGPA.cumGPAunweightedBonus unweightedGPA.rank unweightedGPA.out_of
Student > Learner Portfolio > Class Rank with Custom Cum GPA	customGPA.gpaID customGPA.gpaName customGPA.cumGPA customGPA.rank customGPA.out_of customGPA.cumGPAbonus customGPA.rankBonus customGPA.out_ofBonus customGPA.cumGPAunweighted customGPA.cumGPArankUnweighted customGPA.cumGPArankUnweightedBonus customGPA.rankUnweightedBonus customGPA.out_ofUnweightedBonus
Student > Learner Portfolio > Rolling Cum GPA	rollingCumGPA.gpa rollingCumGPA.unweightedGPA rollingCumGPA.weight rollingCumGPA.gpaBonus rollingCumGPA.unweightedGPABonus rollingCumGPA.bonusPoints



When a GPA is not labeled as *Unweighted*, the calculation is using the *Weighted* GPA values, which could be referenced as cumGPABasic, cumGPACustom, cumGPA or GPA.

GPA Options

In Campus, there are three main purposes for calculating a student's grade point average (GPA):

GPA Туре	Definition	Use
Term GPA	Calculated using the student's scores within a specified term (e.g., quarter, semester, trimester). The Term GPA on the transcript uses courses that have been posted to the transcript. The Term GPA on the Grades Tab, Report Card, Term GPA Report, and in an Ad hoc filter uses courses that have a score in a grading task with a Term GPA (weight).	 Determine honor roll and/or dean's list participation. Can be displayed on report cards and transcripts, as desired.



GPA Type	Definition	Use
Cumulative GPA	Calculated using all grades posted to the student's transcript.	 Provide a placement or class rank of the student when compared to other students in the same grade level. Prints on Transcripts and Report Cards
Rolling Cumulative GPA	Calculated using the student's current year posted grades (Term GPA) and historical posted grades (Cumulative GPA).	 Predicts a student's class rank prior to all final grades being posted to the transcript. Can be used to determine the likelihood of graduation.

A course is not included in any of these calculations when there is no GPA value, a blank or null GPA Weight, or the student's grade level is marked as Exclude from GPA/Class Rank. If a course has only an unweighted GPA Value, the Value will be included in a Weighted GPA calculation and vice versa.

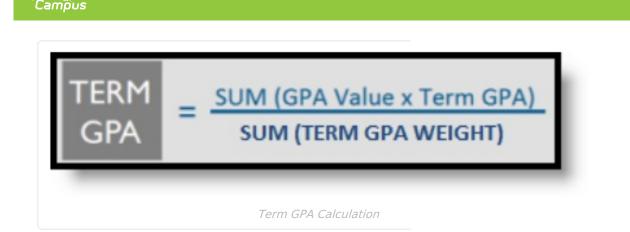
Term GPA Calculation

Term GPA can be used to determine student eligibility for term honor rolls and dean's list participation. A student's Term GPA is based upon two components:

- The Term GPA (weight) defined for the Grading Task
- The GPA Value defined for the score received.

The formula for calculating a student's Term GPA in Campus is:

- 1. The GPA value for a score is multiplied with the coordinating Term GPA weight for the Grading Task. This is done for each score within the specified term.
- 2. All values from Step 1 are added together.
- 3. The resulting value is divided by the total number of Term GPA weights for all scores within the specified term.



GPA Values

GPA Values are grade points/GPA points assigned to a score. GPA values are set in the GPA Value field of a Score Group/Rubric applying to the course. The GPA Value field is considered the "weighted" field.

core Gr	roup	🕂 Ne	ew Rubric	:		
			Type			
			Type			
			- ypc			
			Rubrio	•		^
			Rubric	2		
			Rubric			
				-		
			Rubrio	2		
						~
		Credit	Minimum	GPA	GPA	GPA
Score						
	Score				Value	Points
A+		1	0	4		0
A	\checkmark	1	0	4		0
A-		1	0	4		0
B+		1	0	3		0
B		1	0	3		0
B-		1				0
		•	Ľ	۲ ۲		Ľ
	A+ A 3+ 3 3-	Score Passing Score A+ 2 A- 2 B+ 2 B+ 2 B- 2 C	Score Passing Coeff. A+ ✓ 1 A- ✓ 1 A- ✓ 1 B+ ✓ 1 B- ✓ 1	Credit Minimun Score Passing Coeff. Value Score A+ ✓ 1 0 A ✓ 1 0 A- ✓ 1 0 B+ ✓ 1 0 B+ ✓ 1 0 B- ✓ 1 0	Credit Minimur Rubric GPA Value Score Passing Coeff. Value Value Score 1 0 4 A+ 1 0 4 A- 1 0 4 B+ 1 0 3 B- 1 0 3	Rubric Score Group Rubric Score Passing Coeff. Value Score A+ ✓ 1 0 4 A ✓ 1 0 4 A- ✓ 1 0 4 A- ✓ 1 0 3 B ✓ 1 0 3 Coeff. Value

GPA values might look like this in a score group, as noted in the image above:

• Each A that a student receives is 4 GPA points.



- Each B that a student receives is 3 GPA points.
- Each F that a student receives is 0 GPA points.

In other words, the student receives more grade points towards his/her Term GPA for receiving an A than for a B or F. A score can have both a GPA Value and and Unweighted GPA Value; they would be the same if the score group is not used to give scores from some courses a higher value.

Term GPA Weight

Term GPA Weight is set on Course Grading Tasks in the Term GPA field. The value entered in this field designates how heavily a grading task will count towards a student's Term GPA.

The Term GPA weight should only be set on one grading task per course. It should not be set on multiple grading tasks for the same course, or it will average multiple grades for a single term. The Term GPA field should only be set on a term grading task (e.g., quarter, trimester) and should not be applied to mid-term or activity-related grading tasks.

Grading Task Editor						
Grading Task	Credit Group	Credit Type	Score Group	Credit	Term QuarterA	Post-only
Quarter	HS Credits	Mathematics	A-F 3-12		1.000	x
Semester	HS Credits	Mathematics	A-F 3-12	0.500		
Course Grading Task Detail Grading Task GP *Score Group A-F 3-12 Term GRA 1 Term Mask V Term 1 V Term 2 Term Post-only Grading Task	Credit Type Mathematics Credit Overflow Override m 3 Term 4 More Terms					
Term GPA on Course Grading Task						

If the grading task should not count toward a student's term GPA, the Term GPA field should be left blank. A value of zero (0) should NOT be entered, or calculations will be inaccurate. Though the value in the Term GPA field can be set as desired, the value is most often set to 1 for standard courses that meet regularly during the term. If a course meets half as often as a standard course (every other day), it might be given a value of .5.

In a four quarter/two semester setup that reports quarterly honor rolls, the Quarter Grading Task has a value set in the Term GPA field. The Semester Grading Task does not have this field populated.

Cumulative GPA

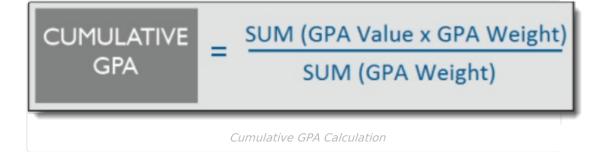
A student's Cumulative GPA is the GPA displayed on transcripts and report cards. This is the most current average of a student's GPA history. It is often considered the most official form of GPA, as it only includes scores posted to a student's transcript.



The calculation for Cumulative GPA is the same as the calculation for Term GPA, except the GPA weights are derived from a different location. The grading tasks may also differ.

The basic formula for calculating a student's Cumulative GPA in Campus is:

- 1. The GPA value for a score is multiplied with the coordinating GPA weight for the score.
- 2. All values from Step 1 are added together.
- 3. The resulting value is divided by the total number of GPA weights for all scores.



Cumulative GPA Value

GPA values are grade points assigned to a score. Cumulative GPA values are pulled from the GPA value field of the score group/rubric selected for the course.

If grade points in a certain score group/rubric should be valued higher than other grade points, the score group/rubric will need to use different values in the weighted GPA Value field and the Unweighted GPA Value field.

Assign GPA Values for Regular Scores

If the course does not require special GPA value weighting, the the value entered in the GPA value field should be the same as the value entered in the Unweighted GPA Value field.

Infinite C

Score Groups	s & Rubrics								
Save	× Delete	+ New S	Score G	roup	🕂 Ne	ew Rubrie	2		
	& Rubrics Editor					Ture			
Name 0-4 Rubric						Type Rubri			<u> </u>
DA Rubric 543	24					Rubri	-		$\hat{}$
DA Rubric S+						Rubri	-		
Elementary K-3						Rubri	-		
High School +/							Group		
Elementary 4-6						Rubri			
									\mathbf{v}
Score Group	Detail								
*Name									
High School	+/-								
C	List Items Detail								_
Score Group I	List items Detail	_	_	_	Credit	Minimum	GPA	GPA	GPA
Sequence	Name		Score	Passing Score			Value	Unweighte Value	
X 1	A+		A+		1	0	4	4	0
Χ2	A		A		1	0	4	4	0
Х 3	A-		A-		1	0	4	4	0
★ 4	B+		B+		1	0	3	3	0
X 5	В		В		1	0	3	3	0
Х б	B-		B-		1	0	3	3	0
			GP	A Value.	5				

Assign GPA Values for Weighted Scores

In a scenario where a score in a course should "weigh" more than scores in other courses, the GPA Value field should be set slightly higher than the regular value to reward students for attempting more challenging material (e.g., earning an "A" in AP Calculus may need to count for 5 grade points, compared to an "A" in standard math, which should only count for 4 grade points).

In such a scenario, the Unweighted GPA Value field is used to indicate the standard (unweighted) value to be used if an unweighted GPA is needed. The GPA Value field should indicate the weighted value (which is higher than the unweighted value).

Sequence	Name	Score	Ci Passing Ci Score		/linimum /alue	GPA Value	GPA Unweighted Value	GPA Bonus Points
X 1	A	Α	. ⊡	0)	5	4	0
X 2	В	В] ☑ 1	0)	4	3	0
🗙 З	С	С	. ⊡ 1	C)	3	2	0
Κ 4	D	D	. ⊡	0)	2	1	0
5	F	F] 🗆 🛛 🛛	0)	1	0	0
Add								•

The value entered in the Unweighted GPA Value field will be used toward GPA calculations if an unweighted GPA is requested to be displayed on a report card or transcript and the value entered in the (weighted) GPA Value field will be used toward GPA calculations if a weighted GPA is requested to be displayed. When there is only one type of GPA value, it will be used in both unweighted and weighted calculations.

Weighted vs. Unweighted Example

Using the standard calculation, if a student has five As and the GPA value and the Unweighted GPA value for an A both equal 4:

SUM (GPA Value for A * GPA Weight for A)	(4x1) + (4x1) + (4x1) + (4x1) + (4x1) = 20
SUM of GPA Weights for A	1 + 1 + 1 + 1 + 1 = 5
Calculate GPA	20/5 = 4.0 GPA

If the same scenario exists, except that one course has a GPA value of 5 and an Unweighted GPA value of 4, note the difference in GPA:

SUM (GPA Value for A * GPA Weight for A)	(4x1) + (4x1) + (4x1) + (4x1) + (5x1) = 21
SUM of GPA Weights for A	1 + 1 + 1 + 1 + 1 = 5
Calculate GPA	21/5 = 4.2 GPA

Cumulative GPA Weight

A GPA weight is assigned on the GPA Weight field of a course. It is used as a multiplier in determining how heavily a score for a course should affect a student's cumulative GPA.

ourseID 16324		(Course Master Lini	ked		
Number	*Name		Standards-based	Active External	LMS Exclude	
009	Statistics					
			Course-Only Curricu	lum		
	Subject Type					
tate Code	Department	Ť				
)2203	Mathematics	~				
chedule Load Priority	Max Students		erms Schedules			eferred Room
	22		2 1	1 Build	L Ty	rpe
			Section Tomplate Ora	0		<u> </u>
		ĺ	Section Template Grou	1b		
PA Weight	Bonus Points	Advisory	Transcript	F	Required	
ype						
	~					
Responsive	Activity				Vocational Code	•
		~				
omeroom Allow student	Allow teacher	Hide Stand	ards On Repeatabl	e Attendance		High School
requests	requests/recommendations	Portal		\checkmark	Attendance	Credit
\checkmark	\checkmark					\checkmark

The value entered in the GPA Weight field indicates the amount of impact a score in the course will have, as related to other courses. In a standard 4.0 score group, where an A gets 4 grade points, a course with a GPA weight value of 2 (4x2=8) will have more impact than a course with a GPA weight value of 1 (4x1=4).

Most courses will receive a value of 1. Non-academic or extracurricular courses that do not affect a student's cumulative GPA should not receive any weight (GPA Weight field value is set to zero).

• If the GPA Weight on a Transcript Course Record is blank/null or zero, the GPA Value for that Course is not included in any GPA or Unweighted GPA calculations on the transcript.

Rolling Cumulative GPA

The Rolling Cumulative GPA is a prediction of a student's next Cumulative GPA. It may be used to predict a student's class rank and/or likelihood of graduation and can be seen on the student's Grades tab.

Rolling Cumulative GPA is a combination of all student scores that have been posted to his/her transcript (Cumulative GPA) from previous years' terms and the Term GPA, which is derived from the grading tasks set to calculate Term GPA that have been posted during the current year.

Rolling Cumulative GPA is an estimate and should be used for projection purposes only unless a district does not post to transcripts until the end of the school year. Rolling Cumulative GPAs may be be used to determine projected Class Rank.

- 1. A student's existing **Cumulative GPA** is multiplied with the existing Cumulative GPA Weight for all existing scores. This is the **Cumulative GPA** and **GPA Weight** for all scores posted to the transcript from previous years (excluding scores posted to the transcript in the current year).
- 2. The **Term GPA** is multiplied with the Term GPA Weight. These elements are taken from the term scores existing for the current school year.



- 3. The Cumulative GPA Weight and the Term GPA Weight are added together.
- 4. The Values from **Step 1** and **Step 2** are added together.
- 5. The result is divided by the value from **Step 3**. The final number is the student's **Rolling Cumulative GPA**.

ROLLING CUMULATIVE GPA

((Cumulative GPA x Cumulative GPA Weight) + (Term GPA x Term GPA Weight))

(Cumulative GPA Weight + Term GPA Weight)

Rolling Cumulative GPA Calculation

The Cumulative GPA portion is based off of transcript data for all years prior to the current school year and the Rolling Term GPA portion is based on the Term GPA earned that particular term. Rolling Cumulative GPA will not display on the Grades tab when the district is using Custom GPA Calculations.

Use Bonus Points

Bonus points can be applied to GPAs to reward students. These points are awarded at the score/mark level of a particular course. Students receive bonus points based on the score earned (e.g., an "A" may receive a bonus point, whereas a "C" may not).

Incorporating bonus point values is not the same thing as changing a course's GPA weight. Adjusting a course's GPA weight can have a positive or negative effect on student GPAs. Bonus points are strictly advantageous and only have a positive effect on a student's GPA.

Correctly setting up the Campus application to incorporate bonus points is a four-step process:

- 1. System Preferences set the Allow GPA Bonus Points preference to a value of Yes.
- 2. Mark the **Bonus Points** checkbox on the Course.
- 3. Set the value of Bonus Points on the Score Group/Rubric associated with the course.
- 4. Report Preferences When a Transcript/Report Card is created, choose the GPA Display option of either GPA with Bonus Points (transcript), Unweighted GPA with Bonus Points (transcript), Cumulative GPA with Bonus Points (report card) or Term GPA with Bonus Points (report card).

Adjusted GPA Calculations for Bonus Points

Bonus points are added into GPA calculations, as necessary. The Term GPA, Cumulative GPA and Rolling Cumulative are calculated as following when bonus points are used:



GPA Decimal Placement

The number of decimal places to which GPAs are reported can be set in the System Preferences tool. The preferred number of decimals to be included and displayed in GPA calculations can be set to up to five decimal places. Standard rounding rules apply.