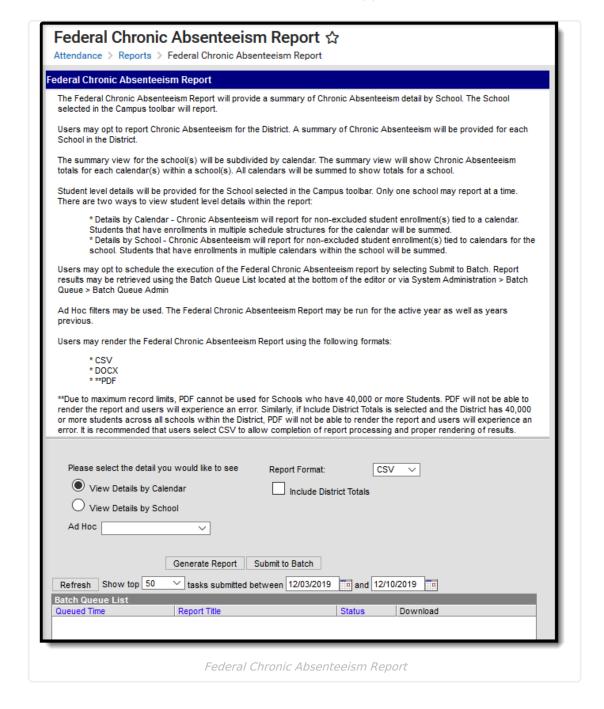


# **Federal Chronic Absenteeism Report**

Last Modified on 03/11/2024 8:45 am CDT

#### Tool Rights | Report Logic | Generate the Report | Report Layout

The Federal Chronic Absenteeism Report provides a summary of chronic absenteeism detail by school or district. Student-level chronic absenteeism information is detailed by calendar for all non-excluded students tied to a calendar and by school for all non-excluded student enrollment(s) tied to calendars within a school. If Include District totals is selected, the report summarizes chronic absenteeism for all non-excluded student enrollment(s) in each school for the District.

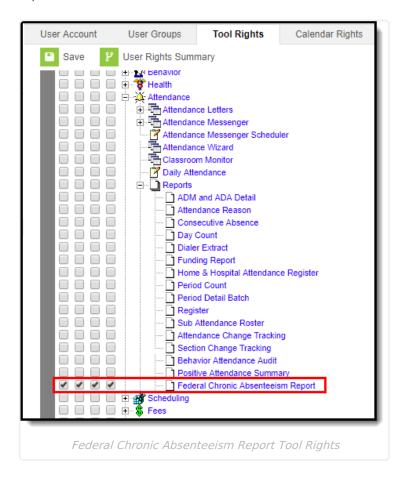


# **Tool Rights**



#### **PATH:** System Administration > User Security > Users > Tool Rights

Users must have at least  $\mathbf{R}$ (ead) tool rights in order to generate the Federal Chronic Absenteeism Report.



# **Report Logic**

The following describes the logic used when including (or excluding) data on the report:

- Only enrollment records where the student is scheduled into one or more periods marked Instruction for at least one day are considered.
- Attendance that has been future dated is not considered in chronic absenteeism calculations.
- Students who have enrollment records that have a future date are not included in the report.

Chronic absenteeism is a view on the student's Attendance tab. Calculations are an aggregate based on Calendar ID, meaning if a student has multiple enrollment records within the same calendar, chronic absenteeism totals for a student are a reflection of all those enrollment records. Chronic absenteeism calculations do not aggregate for a school. Data is summed for students who have enrollment records across calendars.

Student totals ARE NOT representative of all student enrollments within a school or calendar. Student totals represent the population of non-excluded students that are part of the reporting population for the report in the selected calendar or school.

Students who have enrollment records in two or more calendars report as part of the student count



for each calendar in which they are enrolled. Additionally, these students are counted once for the school.

Students who meet any of the following conditions are excluded from reporting:

- Students who do not have chronic absenteeism data available in the selected calendar
- Students who have an enrollment but are not scheduled
- Students who have an enrollment but are not scheduled into any periods marked as instructional
- Students who have LESS THAN a total of 10 days scheduled. Students who have multiple enrollments across calendars are summed to identify total number of non-overlapping days scheduled.
- Students enrolled in excluded calendars.

Calendars which meet any of the following conditions are excluded from reporting:

- Calendars where Chronic Absenteeism information has NOT been calculated for the calendar
- Calendars where LESS THAN 10 attendance days have elapsed for the calendar
- Calendars where there are LESS THAN 10 days marked as attendance
- Calendars where a Period Schedule has NOT been created
- Calendars where all periods within the Period Schedule are marked as non-instructional

## **Generate the Report**

- 1. Select the detail you would like to see in the report:
  - Details by Calendar Chronic Absenteeism reports for non-excluded student enrollment(s) tied to a calendar.
  - Details by School Chronic Absenteeism reports for non-excluded student enrollment(s) tied to calendars for the school. Students who have enrollments in multiple calendars within the school are summed.
- 2. To filter data to a specific set of criteria, select an **Ad Hoc** filter (optional).
- 3. Select the report **Format** (CSV, PDF or DOCX).

Campus is unable to process 40,000 or more student records using the PDF format. If generating for more than 40,000 records, please use the CSV or DOCX format.

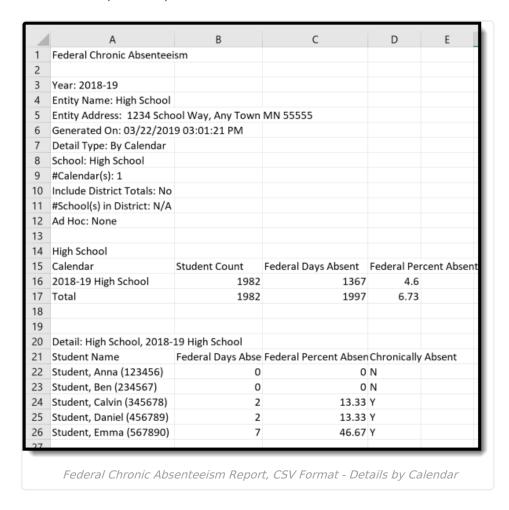
4. To include a summary of chronic absenteeism for all non-excluded student enrollment(s) in each school for the district, mark the **Include District Totals** checkbox.

If this checkbox is selected and your district has 40,000 or more students across all schools within the district, the PDF format is not be able to render the report (an error message displays). Select CSV or DOCX to allow completion of report processing and proper rendering of results.

- 5. Decide how you would like to report to be generated:
  - Generate Extract Click this option to immediately generate the report in the indicated format.



Submit to Batch - Click this option to schedule when the report generates. This process allows larger reports to generate in the background without disrupting the use of Campus or impacting system performance. Once initiated, the report appears the Batch Queue List window below with a Status of 'Processing'. Once the report is ready, a hyperlink stating 'Get the report' displays in the Download column. Select this hyperlink to view the completed report.





2018-19 High School Federal Chronic Absenteeism

Detail Type: By School School: High School #Calendar(s): 1 Include District Totals: Yes #Schools in District: 26

Generated on 03/22/19 15:02:56 PM Page 1 of 47

Abbot Elementary				
Calendar	Student Count	Federal Days Absent	Federal Percent Absent	
2018-19 Abbot Elementary	62	16	2.27%	

Total 62 16 2.27%

Bryant Elementary				
Calendar	Student Count	Federal Days Absent	Federal Percent Absent	
2018-19 Bryant Elementary	24	0	0.00%	

Total 24 0 0.00%

Colfax Middle				
Calendar	Student Count	Federal Days Absent	Federal Percent Absent	
2018-19 Colfax Middle	7	0	0.00%	

Total 7 0 0.00%

<u>Dupont Middle</u>				
Calendar	Student Count	Federal Days   Absent	Federal Percent Absent	
2018-19 Dupont Middle	427	387	6.06%	

Federal Chronic Absenteeism Report, DOCX Format - Details by Calendar

### 2018-19 High School

Generated on 04/25/2019

08:37:12 AM Page 1 of 30

### Federal Chronic Absenteeism

Detail Type: By School

School: High School

#Calendar(s): 1

Include District Totals: No #Schools in District: N/A AdHoc Filter: None

Calendar	Student Count	Federal Days Absent	Federal Percent Absent
2018-19 High School	1,982	1,367	4.60%
Total	1,982	1,997	6.73%

### Detail: High School

Student Name (Student #)	Federal Days Absent	Federal Percent Absent	Chronically Absent
Student, Amber (123458)	0	0.00%	N
Student, Asher (234567)	2	13.33%	Υ
Student, Benjamin (345678)	2	13.33%	Y
Student, Brynn (458789)	7	46.67%	Y
Student, Caleb (567890)	0	0.00%	N

Federal Chronic Absenteeism Report, PDF Format - Details by School



# **Report Layout**

The following table describes each data element on the report:

Data Element	Description	and Logic	Format	Campus UI Location
Data Element	Description	and Logic	Format	Campus UI Location
Data Element	nt Description and Logic		Format	Campus UI Location
Data Element Description and Logic		Format	Campus UI Location	
		Header Fields		
17-1 High S 2200 S Roosevelt St, A	chool berdeen	School: 1	onic Absenteeis Calendar(s): 1 tail: School	m
Generated on ( 11:01:40 AM F			c Filter: None	
	age 1 of 23			System Administration > Calendar > Schools Years > Label



Data Element	Description and Logic	Format	Campus UI Location
Entity Address	The address of the reporting school or district.	Character	System Administration > Resources > School > School Detail > Address  System Administration > Resources > School > School Detail > City  System Administration > Resources > School > School Detail > State  System Administration > Resources > School > School Detail > State  System Administration > Resources > School Detail > State  System Administration > Resources > School Detail > School Detail > Zip
Generated On	The date and time the report was generated	Character	System Administration > Batch Queue > Batch Queue Admin > End Time
Report Name	Always reports a value of 'Federal Chronic Absenteeism'	Character	N/A



Data Element	Description and Logic	Format	Campus UI Location
Detail Type	Indicates what type of detail the user selected in the extract editor.  • If View Details by School is selected, data is populated by school  • If View Details by Calendar is selected, data is populated by calendar	Character	Attendance > Reports > Federal Chronic Absenteeism Report
School Name	The name of the school reporting data.  For the PDF format, the reported name may be parsed to ensure this line in the header does not extend beyond the header boundaries.	Character	Campus toolbar > School
Number of Calendars	Indicates the number of calendars reported.  Logic reports the sum of calendars tied to the school selected in the Campus toolbar.	Numeric	N/A
Include District Totals	Indicates if district totals are included on the report.  If the Include District Totals checkbox was marked on the report editor, a value of 'Yes' is reported.	Character	N/A
Number of Schools in District	Indicates the number of schools within the reporting district.  If the District Totals checkbox is marked on the report editor, logic reports the sum of schools within the district.	Numeric	N/A
Ad Hoc	Indicates the name of the Ad hoc filter selected on the report editor (if selected).	Character	N/A



Data Element	Description and Logic	Format	Campus UI Location
	School Summary Section	า	
Middle School  Calendar  17-18 Middle School  Total		Student Count         Federal Days Absen           529         1,412           529         1,412	Federal t Percent Absent 1.61% 1.61%
School Name	The name of the reporting school.	Character	System Administration > Resources > School > School Detail > Name
Calendar	The name of the reporting calendar.	Character	System Administration > Calendar > Calendar > Name
Student Count	The total number of non-excluded students for the calendar.  Student Count = SUM of non-excluded students in the calendar.  If a student has multiple enrollments across schedule structures in the same calendar or has a primary and partial enrollment in the same calendar, the student is only counted once.	Numeric NNN,NNN	N/A



Data Element	Description and Logic	Format	Campus UI Location
Federal Days Absent	The total number of Federal Days Absent for all non-excluded students in the calendar.  Federal Days Absent = SUM of Federal Days Absent as identified via the Chronic Absenteeism view for each student for all non- excluded students in the calendar.  A student must have 10 or more scheduled days within a calendar in order to report.	Numeric NNN,NNN	N/A
Federal Percent Absent	The determination of Percent Absent for all non-excluded students in the calendar.  Using the non-excluded student population identified in the Student Count, logic finds the SUM of values as identified via the Chronic Absenteeism view for each student to get a total for all students in a calendar to complete calculation logic:  SUM Days Absent (Federal)  SUM Total Days Scheduled  A student must have 10 or more scheduled days within a calendar in order to report.  Federal Percent Absent = (SUM of Days Absent (Federal) / SUM of Totals Days Scheduled) * 100, rounded to the nearest hundredth	Numeric, NNN.NN%	N/A



Data Element	Description and Logic	Format	Campus UI Location
Student Count Total	The total number of non-excluded students for the school.  Logic finds the SUM of the total number of non-excluded students for ALL calendars in the school.  A student who one to many enrollments within a single calendar in the school must have 10 or more scheduled days to report.  A student who has multiple enrollments across calendars in the school must have 10 or more scheduled days across ALL enrollments to report.	Numeric NNN,NNN	N/A
Federal Days Absent Total	The total number of Federal Days Absent for all non-excluded students in a school.  Using the non-excluded student population identified in the Student Count Total, logic finds the SUM of  Federal Days Absent for all non- excluded students for all calendars in the school.	Numeric NNN.NNN	N/A



Data Element	Description and Logic	Format	Campus UI Location
Federal Percent Absent Total	The determination of Percent Absent for all non-excluded students in the school. Using the non-excluded student population identified in the Student Count Total (for the school), logic finds the SUM for the following values to get a total for all students in all calendars in the school to complete calculation logic:  • SUM Days Absent (Federal) • SUM Total Days Scheduled  Federal Percent Absent Total = (SUM of Days Absent (Federal) / SUM of Total Days Scheduled) * 100, round to nearest hundredth	Numeric NNN.NN%	N/A

### **District Summary Section**

	Student	Federal	Federal
Calendar	Count	Days Absent	Percent Absent
17-18 Alternative Lea	4	74	11.69%
Total	4	74	11.69%
Elementary			
	Student	Federal	Federal
Calendar	Count	Days Absent	Percent Absent
17-18 Elementary	410	907	1.31%
Total	410	907	1.31%
High School			
<del></del>	Student	Federal	Federal
Calendar	Count	Days Absent	Percent Absent
High School	1,372	5,829	2.59%
Total	1,372	5,829	2.59%

This section describes the Student Count, Federal Days Absent, and Federal Percent Absent for each school within a district. This section only appears if the Include District Totals checkbox is marked in the report editor.

District Name	The name of the reporting district.	Character	System Administration > Resources > District Information > Name
Student Count	The SUM of all students in the student count for each school tied to the district.	Numeric NNN, NNN	N/A



Data Element	Description and Logic	Format	Campus UI Location
Federal Days Absent	The SUM of Federal Days Absent for all schools within the district.	Numeric NNN, NNN	N/A



Data Element	Description and Logic	Format	Campus UI Location
Federal Percent Absent	The Federal Percent Absent for all schools within the district.  This value is calculated as follows:  • For each school within the district, logic identifies the following totals for non-excluded students in all schools:  • SUM Days Absent (Federal) for all non-excluded students to find the Total Absence By School  • SUM Total Days Scheduled for all non-excluded students to find the Total Scheduled By School  • Using the totals for each school identified in the previous step, logic then finds the SUM for the district using the following logic:  • SUM the Total Absence by School for all schools to find the Total Absence for District  • SUM the Total Scheduled By School for all schools to find the Total Scheduled By School for all schools to find the Total Scheduled for District.  • Using the summarized totals for the district, the following calculation is made:  • Federal Percent Absence For District / Total Scheduled For District) * 100, round to nearest hundredth	Numeric NNN.NN%	N/A



Data Element	Description Temperature Description			Campus UI	
Detail: High School		Location		ation	
Student Name (Stude	nt #)	Federal Days	Fede		Chronically Absent
Rhiannon ( , Tiana ( , Tyson ( , Ashley ( , Jazmine ( Maggie ( Damion (	)	Absent         Percent Absent         Absent           11         6.40%         N           1         0.58%         N           5         2.91%         N           2         2.35%         N           6         3.49%         N           0         0.00%         N           10         5.81%         N		N N N N N	
School/Calendar Name	The name of the reporting school or school/calendar name.  If View Details by Calendar is selected, the word Detail is reported along with the school name and calendar concatenate (e.g., Detail: High School, 17-18).  If View Details by School is selected, the word Detail and the school name is reported (e.g., Detail: High School).	Charac	ter	> Re > So Nam Syst Adm > Ca	inistration esources chool > ne em inistration alendar > ndar >
Student Name	The first name, last name, and local student ID of the reporting student.  A student must have an enrollment scheduled 10 or more days in the calendar in order them to report.  The student must have 10 or more days scheduled across all enrollment records within the calendar.	Charac	ter	Peopliden Curr Iden Nam Cens Iden Curr Iden Curr Iden First Cens Peop	tity > Last le sus > le > le > tities > ent tity > Name sus > le



Data Element	Description and Logic	Format	Campus UI Location
Federal Days Absent	The total number of days the student is considered chronically absent.  If a student has multiple enrollment records, logic finds the SUM of all days absent for each enrollment for the personID.  Federal Days Absent is the number of Days a student is considered 50% or more absent  Given the student has multiple enrollments across calendars, a total number of Federal Days Absent are identified for all enrollments in the school.	Numeric	Student Information > General > Attendance > Chronic Absenteeism > Days Absent (Federal)
Federal Percent Absent	The percentage of chronic absence a student has for the enrollment. Logic uses the following calculation to identify the percent absent:  • Federal Percent Absent = (Federal Days Absent / Scheduled Days) * 100, round to the nearest hundredth  If the student has multiple enrollment records, the following calculation is done to identify the percent absent:  • Federal Percent Absent / Total Days Enrolled * 100, round to the nearest hundredth	Numeric NN.NN%	Student Information > General > Attendance > Chronic Absenteeism > Days Absent (Federal) Student Information > General > Attendance > Chronic Absenteeism > Total Days Enrolled
Chronically Absent	Indicates if the student is considered chronically absent. A student is considered chronically absent of their Federal Percent Absent is 10% or greater.	Character Y or N	N/A

