

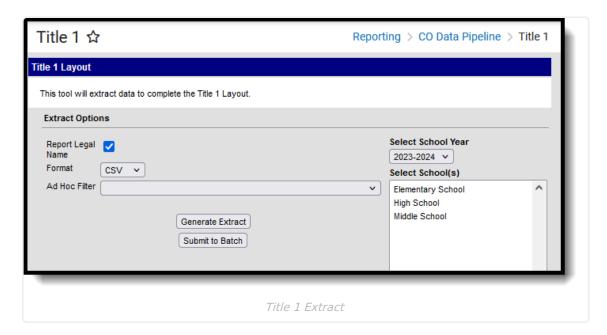
Title 1 Extract (Colorado)

Last Modified on 03/11/2024 8:45 am CDT

Report Logic | Report Editor | Generate the Report | Report Layout

Tool Search: Title 1 Extract

The Title 1 Data Pipeline report identifies students who receive Title 1 targeted assistance funding. Only students receiving services funded by the Title 1 targeted assistance monies funds are included in the report.



Read - Access and generate the Title 1 Extract.

Write - N/A

Add - N/A

Delete - N/A

For more information about Tool Rights and how they function, see the Tool Rights article.

Report Logic

Students who qualify for Title 1 Services at any point during the reporting school year report.

One record is reported for all students who have a Title 1 Service record associated with the school selected in the report editor and enrolled in the selected calendar year. If a student has more than one eligible Title 1 Service, only 1 record reports for all eligible selections on the report. If a student has more than one enrollment with eligible Title 1 services, one record reports per enrollment.

Non-Binary Gender Reporting

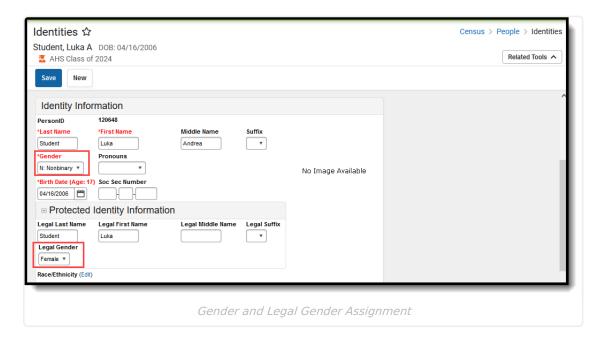


Schools can assign students a gender of M: Male, F: Female or N: Non-binary. This is done on the Identities tool and/or the Demographics tool.

Data Pipeline Extracts and other required extracts use the Legal Gender field included in the Protected Identity Information to report student identity information.

To properly record a gender of N: Non-Binary, on the Identities tool:

- 1. Assign the **Gender of N: Non-Binary** in the standard identify fields.
- 2. Assign the **Protected Identity Information Legal Gender** field to M: Male, F: Female or N: Non-Binary.
- 3. Save the record when finished.



Report Editor

The following fields are available for selection on the Title 1 Report Editor.

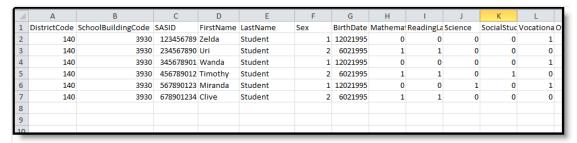
Field	Description
Report Legal Name	When marked, the student's name and gender report from the Protected Identity Information section on the student's Identities record.
Format	The School Association report can be generated in either CSV or HTML formats.
Ad hoc Filter	Select a saved ad hoc filter to only include those students in the filter in the report, assuming those students meet the reporting logic and business rules of this report.



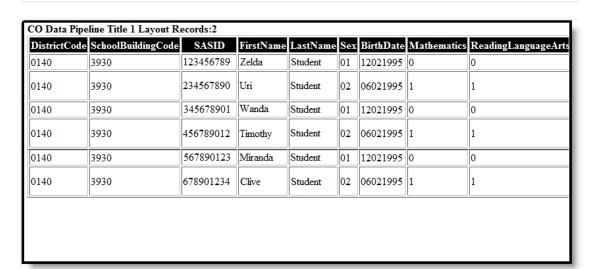
Field	Description
Select School Year	Select a school year in which to generate the report.
Calendar Selection	At least one calendar needs to be selected in order to generate the report. Reports can be selected by Active Year, School or Year.
Report Generation	The extract can be generated immediately using the Generate Report button. Or, use the Submit to Batch button to select when the report is generated. See the Batch Queue article for more information on this functionality.

Generate the Report

- 1. Mark the Report Legal Name checkbox, if desired.
- 2. Select the **Format** for the report.
- 3. If desired, select an Ad hoc Filter.
- 4. Select the **School Year** in which to run the report.
- 5. Select the desired Calendar(s) from which to report Title 1 data.
- 6. Click the **Generate Extract** button, or use the **Submit to Batch** button. The report generates in the selected format.



Title 1 Extract - CSV Format



Title 1 Extract - HTML Format



Report Layout

Data Element	Description	Location
District Code	The number assigned to a school district by the state department of education. Numeric, 4 digits	District Information > State District Number District.number
School Code	Number assigned to the school building by the Department of Education. Numeric, 4 digits	School Information > State School Number School.number
SASID	A unique number assigned to a student by the Department of Education. Numeric, 10 digits	Demographics > Person Identifiers > Student State ID Person.stateID
First Name	Reports the student's first name. When the Report Legal Name checkbox is marked, the student's First Name reports from the Legal First Name field. Alphanumeric, 30 characters	Demographics > Person Information > First Name Identity.first Name
		Identities > Protected Identity Information > Legal First Name Identity.legalFirstName
Last Name	Reports the student's last name. When the Report Legal Name checkbox is marked, the student's Last Name reports from the Legal Last Name field. Alphanumeric, 30 characters	Demographics > Person Information > Last Name Identity.last Name
		Identities > Protected Identity Information > Legal Last Name Identity.legalLastName



Data Element	Description	Location
Gender	Reports the student's gender. • 01 - Female • 02 - Male • 03 - Non-binary When the Report Legal Name checkbox is marked, the student's Gender reports from the Legal Gender field. Numeric, 2 digits	Demographics > Person Information > Gender Identity.gender Identities > Protected Identity Information > Legal Gender Identity.legalGender
Birth Date	Student's date of birth. Date field, 8 characters (MMDDYYYY)	Demographics > Person Information > Birth Date Identity.birthDate Identities > Identities Editor > Birth Date Identity.birthDate
Services - Mathematics	Indicates the student receives Title 1 Services for Mathematics. • Reports 0 when Mathematics is not selected. • Reports 1 when Mathematics is selected. Numeric, 1 digit	Title 1 >Instructional Services > Mathematics Title1.title1Services
Services - Reading/ Language Arts	Indicates the student receives Title 1 Services for Reading/Language Arts. • Reports 0 when Reading/Language Arts is not selected. • Reports 1 when Reading/Language Arts is selected. Numeric, 1 digit	Title 1 > Instructional Services > Reading/ Language Arts Title1.title1Services



Data Element	Description	Location
Services - Science	Indicates the student receives Title 1 Services for Science. • Reports 0 when Science is not selected. • Reports 1 when Science is selected. Numeric, 1 digit	Title 1 > Instructional Services > Science Title1.title1Services
Services - Social Studies	Indicates the student receives Title 1 Services for Social Studies. • Reports 0 when Social Studies is not selected. • Reports 1 when Social Studies is selected. Numeric, 1 digit	Title 1 > Instructional Services > Social Studies Title1.title1Services
Services - Vocational/ Career	Indicates the student receives Title 1 Services for Vocational/Career. • Reports 0 when Vocational/Career is not marked. • Reports 1 when Vocational/Career is marked. Numeric, 1 digit	Title 1 > Instructional Services > Career and Technical Education Title1.title1Services
Other Instructional Services	Indicates the student receives Title 1 Services for Other Instructional Services. • Reports 0 when Other Instructional Services is not selected. • Reports 1 when Other Instructional Services is selected. Numeric, 1 digit	Title 1 > Instructional Services > Other Instructional Services Title1.title1Services



Data Element	Description	Location
Support Services - Health, Dental and Eye Care	Indicates the student receives Title 1 Services for Health, Dental and Eye Care Services. • Reports 0 when Health, Dental and Eye Care Services is not selected. • Reports 1 when Health, Dental and Eye Care Services is selected. Numeric, 1 digit	Title 1 > Support Services > Health, Dental and Eye Care Services Title1.supportServices
Support Services - Guidance/Advocacy	Indicates the student receives Title 1 Services for Guidance/Advocacy. • Reports 0 when Supporting Guidance/Advocacy is not selected. • Reports 1 when Supporting Guidance/Advocacy is selected. Numeric, 1 digit	Title 1 > Guidance/Advocacy Title1.supportServices
Support Services - Other Support Services	Indicates the student receives Title 1 Services for Other Support Services. • Reports 0 when Other Support Services is not selected. • Reports 1 when Other Support Services is selected. Numeric, 1 digit	Title 1 > Other Support Services Title1.supportServices