

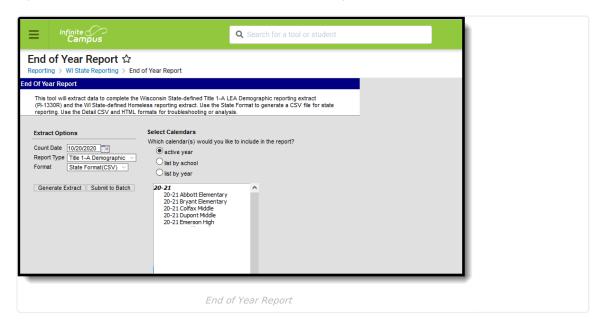
End of Year Report (Wisconsin)

Last Modified on 03/11/2024 8:44 am CDT

Report Logic | Report Editor | Generate the Title I-A Demographic Report | Report Layout for Title I-A Demographic Report | Report Layout for Homeless Report

Tool Search: End of Year Report

The End of Year Report collects aggregate demographic counts for schools identified as Title 1 and Homeless. This report is also known as the ESEA Consolidated End of Year Report.



Report Logic

Students are not counted when:

- The enrollment record is marked as State Exclude
- The Grade Level of enrollment is marked as State Exclude
- The Calendar of enrollment is marked as State Exclude

Title 1

When the Title 1 selection on the School History tab has the indicated code set, report as follows:

Title 1 Code	Logic
Targeted Assistance Program	Reports Y: Yes when the enrollment records in which the count date of the report falls within the enrollment dates where the Enrollment Title 1 field is Y:Yes.
Schoolwide Eligible - Targeted Assistance	Reports Y: Yes when the enrollment records in which the count date of the report falls within the enrollment dates where the Enrollment Title 1 field is Y:Yes.
Schoolwide Program	Reports all students in the school enrolled on the count date.

Schools with one of the following Title 1 indicators are not considered:

- NULL
- Targeted Assistance Eligible School No Program
- Schoolwide Eligible Title 1 TAS Program
- Not a Title 1 School



Student Counts

- Students are only counted in one Race/Ethnicity column.
- Students must have an active enrollment ON the Count Date.
- Students who are not enrolled in a Title 1 School are not included.
- · Students younger than 5 years of age and older than 17 years of age on the Count Date are not included.
- Students identified as being part of a Chapter 220 program are not included.
- Each student who is counted must be reported on the record that matched their grade level.
- If a grade level and/or element does not have any student to count, a zero value is reported.

Homeless

A student is included in the Homeless report when they have a Homeless record that overlaps the selected calendar year. If the student has multiple homeless records overlapping the selected calendar year, the earliest occurring record reports.

Each student who is counted reports on the record that matches their grade level.

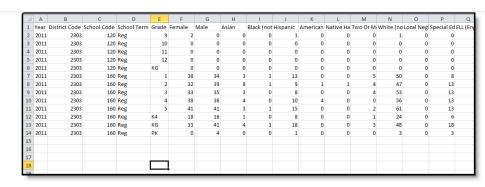
Report Editor

Field	Description
Count Date	Indicates the date on which student enrollments are active. Students not actively enrolled as of this date are not included. The current date is automatically entered in this field. Change the date by entering a new date in <i>mmddyy</i> format or use the calendar icon to select a date.
Report Type	Selection indicates which report generates - Title 1-A Demographic Report or Homeless Report.
Format	The extract can be generated in either State Format (CSV), Detail CSV or HTML. Use the Detail CSV and the HTML formats for data review prior to submission to the state. The CSV State Format and HTML Format reports different fields than the Detail CSV format.
Calendar Selection	At least one calendar must be selected in order for data to return. Calendars can be selected by the active year, by school name or by year.
Student Selection	Select students to include on the report by choosing either a Grade level of enrollment for the students or an Ad hoc Filter . • To include students in all grade levels, choose All Students in the Grade Level options. • Selecting an existing ad hoc filter reports only those students or courses included in those filters, if they meet the reporting requirements of the report.
Report Generation	This report can be generated immediately by selecting the Generate Extract button. To choose when the report generates, or if there is a larger set of students included (from multiple calendars, etc.), use the Submit to Batch option.

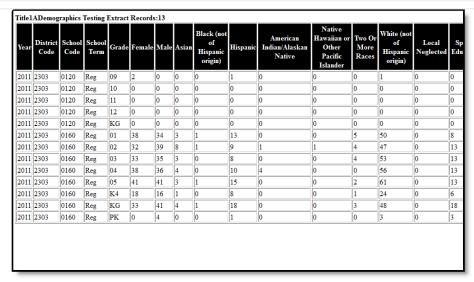
Generate the Title I-A Demographic Report

- 1. Enter the **Count Date** for the report.
- 2. Select the Report Type as Title I-A Demographic.
- 3. Select the **Format** of the report.
- 4. Select the **Calendars** to include on the report.
- 5. Select the students to include in the report by choosing either a **Grade** level or an **Ad hoc Filter**.
- Click the Generate Extract button to display the results of the report immediately. Click the Submit to Batch button to choose when the report generates. The report displays in the selected format.

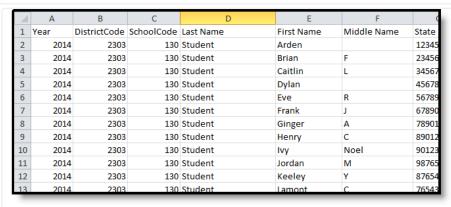




Title I-A Demographic Report - State Format (CSV)



Title I-A Demographic Report - HTML Format



Title I-A Demographic Report - Detail CSV Format

Report Layout for Title I-A Demographic Report

CSV and HTML State Formats

Data Element	Description	Location
--------------	-------------	----------



Data Element	Description	Location
Year	Indicates the end year of the selected school year for which the report was generated.	System Administration > Calendar > Calendar > Calendar > End Date
	Numeric, 4 digits	Calendar.endYear
District Code	Identification number assigned to the district by the Department of Public Instruction.	System Administration > Resources > District Information > District Number
	Numeric, 4 digits	District.number
School Code	Identification number assigned to the school by the local district or by DPI.	System Administration > Resources > School > School Number
	Numeric, 4 digits	School.number
School Term	Indicates whether the extract was generated for either the regular school term or for a summer school term.	System Administration > Calendar > Calendar > Calendar > Summer School
	Alphanumeric, 3 characters	Calendar.summerSchool
Grade	Reports the grade levels included in the selected calendars. All grades in a given school are included.	System Administration > Calendar > Calendar > Grade Levels
	Alphanumeric, 2 characters	Calendar.grade
Female	Total count of females per grade level.	Census > People > Demographics > Person Information > Gender
	Numeric, 3 digits	Identity.gender
Male	Total count of males per grade level.	Census > People > Demographics > Person Information > Gender
	Numeric, 3 digits	Identity.gender
Asian	Total count of students per grade level who are considered to be of Asian ethnicity.	Census > People > Demographics > Person Information > Race/Ethnicity > Asian
	Numeric, 3 digits	Identity.raceEthnicity
Black (not of Hispanic Origin)	Total count of students per grade level who are considered to be of Black ethnicity.	Census > People > Demographics > Person Information > Race/Ethnicity > Black
	Numeric, 3 digits	Identity.raceEthnicity
Hispanic	Total count of students per grade level who are considered to be of Hispanic ethnicity.	Census > People > Demographics > Person Information > Race/Ethnicity > Hispanic
	Numeric, 3 digits	Identity.raceEthnicity



Data Element	Description	Location
American Indian/Alaskan Native	Total count of students per grade level who are considered to be of American Indian/Alaskan Native ethnicity. Numeric, 3 digits	Census > People > Demographics > Person Information > Race/Ethnicity > American Indian/Alaskan Native Identity.raceEthnicity
Two or More Races	Total count of students per grade level who are considered to be two or more races. Numeric, 3 digits	Census > People > Demographics > Person Information > Race/Ethnicity > Two or more races Identity.raceEthnicity
White (not of Hispanic Origin)	Total count of students per grade level who are considered to be of White ethnicity. Numeric, 3 digits	Census > People > Demographics > Person Information > Race/Ethnicity > White Identity.raceEthnicity
Local Neglected	Total count of students per grade level who have the Neglected checkbox marked on their enrollments. When Neglected is selected, reports Y. Otherwise, field reports N (zero). Alphanumeric, 1 character	Student Information > General > Enrollments > State Reporting Fields > Neglected EnrollmentWI. neglected
Special Education	Total count of students per grade level who have a Primary Disability other than NULL or N: Not Disabled on locked plans. Numeric, 3 digits	Student Information > Special Education > Documents > Education Plan PlanState.disability1 Plan.locked
ELL (English Language Learners)	Total count of students per grade level who are considered to be English language learners. Students are counted when the following criteria is met: • English Proficiency OVERRIDE field is set to a code 1-5. If field has a code of 6 or 7, the student is not counted • English Proficiency OVERRIDE field is NULL, the most recent Assessment where type = 'LPF: LEP for Proficiency' and a 'Result' value of 1-6.0 • If student does not have this type of assessment, the most recent recent 'LID: LEP for Identification' assessment. 'Result' must = a value of 1-6.0	Student Information > Program Participation > English Learners (EL) > EL Services LEP.identifiedDate LEP.exitDate TestScore.scoreID



Data Element	Description	Location
Migrant	Total count of students per grade level who have an active Migrant record on the report date. Numeric, 3 digits	Student Information > Program Participation > Migrant Calculated
Homeless	Total count of students per grade level who are considered to be Homeless (student has a Homeless Detail record as of the entered Count Date on the Report editor). Numeric, 3 digits	Student Information > Program Participation > Homeless Homeless. homelessStartDate

Detail CSV Format

Data Element	Description	Location
Year	Indicates the end year of the selected school year for which the report was generated. Numeric, 4 digits	System Administration > Calendar > Calendar > Calendar > End Date Calendar.endYear
District Code	Identification number assigned to the district by the Department of Public Instruction. Numeric, 4 digits	System Administration > Resources > District Information > District Number District.number
School Code	Identification number assigned to the school by the local district or by DPI. Numeric, 4 digits	System Administration > Resources > School > School Number School.number
Last Name	Reports the student's last name. Alphanumeric, 50 characters	Census > People > Demographics > Person Information > Last Name Identity.lastName
First Name	Reports the student's first name. Alphanumeric, 30 characters	Census > People > Demographics > Person Information > First Name Identity.firstName
Middle Name	Reports the student's middle name. Alphanumeric, 15 characters	Census > People > Demographics > Person Information > Middle Name Identity.middleName
State ID	Reports the student's state-assigned identification number. Numeric, 10 digits	Census > People > Demographics > Person Identifiers > State ID Person.stateID




Data Element	Description	Location
Person ID	Reports the student's Campus-assigned identification number.	Census > People > Demographics > PersonID
	Numeric, 6 digits	Identity.personID
Grade	Reports the grade levels included in the selected calendars. All grades in a given school are included.	System Administration > Calendar > Calendar > Grade Levels
	Alphanumeric, 2 characters	Calendar.grade
Gender	Reports the student's gender, either M or F. <i>Alphabetic, 1 character</i>	Census > People > Demographics > Person Information > Gender Identity.gender
Race Code	Reports the student's assigned race/ethnicity. • American Indian or Alaskan Native = I • Asian = A • Black = B • White = W • Hispanic = H • Two or More Races = T	Census > People > Demographics > Person Information > Race/Ethnicity Identity.raceEthnicity
Local Neglected	Reports the student's Local Neglected Status, based on the Neglected checkbox marked on the enrollment record. • Yes (checkbox marked) = reports as 1 • No (checkbox not marked) = reports 0 Numeric, 1 digit	Student Information > General > Enrollments > State Reporting Fields > Neglected EnrollmentWl.neglected
Primary Disability	Reports the student's Primary Disability, as marked on the student's locked IEP. Alphanumeric, 3 characters	Student Information > Special Education > Documents > Education Plan PlanState.disability1Plan.locked
English Proficiency	Reports the student's English Proficiency as assigned on the EL record. Numeric, 1 digit	Student Information > General > Enrollments > State Reporting Fields > English Proficiency Student Information > Program Participation > English Learners (EL) > EL Services LEP.identifiedDate LEP.exitDate TestScore.scoreID
Migrant	Reports the student's Migrant status. If the student has an active Migrant record on the report date, reports Y. Otherwise reports N. Alphanumeric, 1 character	Student Information > Program Participation > Migrant Calculated

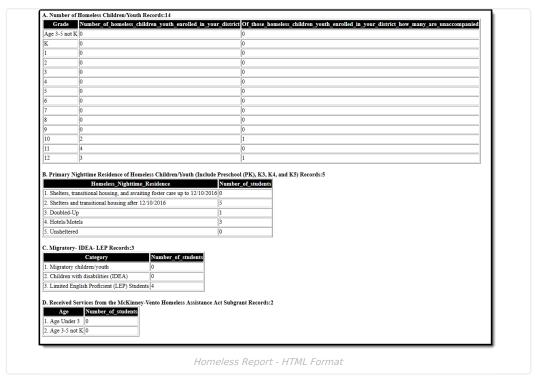


Data Element	Description	Location
Homeless	Reports the student's Homeless status, as Y (student has a Homeless record) or N (student does not have a Homeless record).	Student Information > Program Participation > Homeless > Homeless Detail
	Alphanumeric, 1 character	Homeless.homeless startDate

- 1. Enter the **Count Date** for the report.
- 2. Select the **Report Type** as **Homeless**.
- 3. Select the **Format** of the report.
- 4. Select the **Calendars** to include on the report.
- 5. Select the students to include in the report by choosing either a **Grade** level or an **Ad hoc Filter**.
- 6. Click the **Generate Extract** button to display the results of the report immediately. Click the **Submit to Batch** button to choose when the report generates. The report displays in the selected format.









Homeless Report - Detail CSV

Report Layout for Homeless Report

CSV and HTML State Formats

Data Element	Description	Location
Section A: Number of Homele	ss Students	
Number of homeless children/youth enrolled in your district Grade: Age 3-5 not K	Report total count of students enrolled in the school that have a homeless record overlapping the selected calendar year by grade level AND The student's grade code matches the following: • K3: 3-yr-old KG • K4: 4-yr-old KG • K5: 5-yr-old KG • PK: Pre-Kindergarten Numeric, 4 digits	Student Information > Pro > Homeless Homeless.startDate Homeless.endDate Student Information > En



Data Element	Description	Location
Number of homeless children/youth enrolled in your district Grade: K	Report total count of students enrolled in the school that have a homeless record overlapping the selected calendar year by grade level AND The student's grade code matches the following: • KG: Kindergarten Numeric, 4 digits	Student Information > Pro > Homeless Homeless.startDate Homeless.endDate Student Information > En
Number of homeless children/youth enrolled in your district Grade: 1	Report total count of students enrolled in the school that have a homeless record overlapping the selected calendar year by grade level AND The student's grade code matches the following: • 01: Grade 1 Numeric, 4 digits	Student Information > Pro > Homeless Homeless.startDate Homeless.endDate Student Information > En
Number of homeless children/youth enrolled in your district Grade: 2	Report total count of students enrolled in the school that have a homeless record overlapping the selected calendar year by grade level AND The student's grade code matches the following: • 02: Grade 2 Alphanumeric, 3 characters	Student Information > Pro > Homeless Homeless.startDate Homeless.endDate Student Information > En
Number of homeless children/youth enrolled in your district Grade: 3	Report total count of students enrolled in the school that have a homeless record overlapping the selected calendar year by grade level AND The student's grade code matches the following: • 03: Grade 3 Alphanumeric, 2 characters	Student Information > Pro > Homeless Homeless.startDate Homeless.endDate Student Information > En
Number of homeless children/youth enrolled in your district Grade: 4	Report total count of students enrolled in the school that have a homeless record overlapping the selected calendar year by grade level AND The student's grade code matches the following: • 04: Grade 4 Numeric, 3 digits	Student Information > Pro > Homeless Homeless.startDate Homeless.endDate Student Information > En



Data Element	Description	Location
Number of homeless children/youth enrolled in your district Grade: 5	Report total count of students enrolled in the school that have a homeless record overlapping the selected calendar year by grade level AND The student's grade code matches the following: • 05: Grade 5 Numeric, 3 digits	Student Information > Pro > Homeless Homeless.startDate Homeless.endDate Student Information > En
Number of homeless children/youth enrolled in your district Grade: 6	Report total count of students enrolled in the school that have a homeless record overlapping the selected calendar year by grade level AND The student's grade code matches the following: • 06: Grade 6 Numeric, 3 digits	Student Information > Pro > Homeless Homeless.startDate Homeless.endDate Student Information > En
Number of homeless children/youth enrolled in your district Grade: 7	Report total count of students enrolled in the school that have a homeless record overlapping the selected calendar year by grade level AND The student's grade code matches the following: • 07: Grade 7 Numeric, 3 digits	Student Information > Pro > Homeless Homeless.startDate Homeless.endDate Student Information > En
Number of homeless children/youth enrolled in your district Grade: 8	Report total count of students enrolled in the school that have a homeless record overlapping the selected calendar year by grade level AND The student's grade code matches the following: • 08: Grade 8 Numeric, 3 digits	Student Information > Pro > Homeless Homeless.startDate Homeless.endDate Student Information > En
Number of homeless children/youth enrolled in your district Grade: 9	Report total count of students enrolled in the school that have a homeless record overlapping the selected calendar year by grade level AND The student's grade code matches the following: • 09: Grade 9 Numeric, 3 digits	Student Information > Pro > Homeless Homeless.startDate Homeless.endDate Student Information > En



Data Element	Description	Location
Number of homeless children/youth enrolled in your district Grade: 10	Report total count of students enrolled in the school that have a homeless record overlapping the selected calendar year by grade level AND The student's grade code matches the following: • 10: Grade 10 Numeric, 3 digits	Student Information > Pro > Homeless Homeless.startDate Homeless.endDate Student Information > En
Number of homeless children/youth enrolled in your district Grade: 11	Report total count of students enrolled in the school that have a homeless record overlapping the selected calendar year by grade level AND The student's grade code matches the following: • 11: Grade 11 Numeric, 3 digits	Student Information > Pro > Homeless Homeless.startDate Homeless.endDate Student Information > En
Number of homeless children/youth enrolled in your district Grade: 12	Report total count of students enrolled in the school that have a homeless record overlapping the selected calendar year by grade level AND The student's grade code matches the following: • 12: Grade 12 Numeric, 3 digits	Student Information > Pro > Homeless Homeless.startDate Homeless.endDate Student Information > En
Of those homeless children/youth enrolled in your district, how many are unaccompanied Grade: Age 3-5 not K	Reports total count of students enrolled in the school that have a homeless record overlapping the selected calendar year AND have an Unaccompanied Youth status of "Y: Yes" by grade level AND The student's grade code matches the following: • K3: 3-yr-old KG • K4: 4-yr-old KG • K5: 5-yr-old KG • PK: Pre-Kindergarten Numeric, 3 digits	Student Information > Pro > Homeless Homeless.startDate Homeless.endDate Homeless.unaccompanied Student Information > En
Of those homeless children/youth enrolled in your district, how many are unaccompanied Grade: K	Reports total count of students enrolled in the school that have a homeless record overlapping the selected calendar year AND have an Unaccompanied Youth status of "Y: Yes" by grade level AND The student's grade code matches the following: • KG: Kindergarten Numeric, 3 digits	Student Information > Pro > Homeless Homeless.startDate Homeless.endDate Homeless.unaccompanied Student Information > En



Data Element	Description	Location
Of those homeless children/youth enrolled in your district, how many are unaccompanied Grade: 1	Reports total count of students enrolled in the school that have a homeless record overlapping the selected calendar year AND have an Unaccompanied Youth status of "Y: Yes" by grade level AND The student's grade code matches the following: • 01: Grade 1 Numeric, 3 digits	Student Information > Pro > Homeless Homeless.startDate Homeless.endDate Homeless.unaccompanieo Student Information > En
Of those homeless children/youth enrolled in your district, how many are unaccompanied Grade: 2	Reports total count of students enrolled in the school that have a homeless record overlapping the selected calendar year AND have an Unaccompanied Youth status of "Y: Yes" by grade level AND The student's grade code matches the following: • 02: Grade 2 Numeric, 3 digits	Student Information > Pro > Homeless Homeless.startDate Homeless.endDate Homeless.unaccompanieo Student Information > En
Of those homeless children/youth enrolled in your district, how many are unaccompanied Grade: 3	Reports total count of students enrolled in the school that have a homeless record overlapping the selected calendar year AND have an Unaccompanied Youth status of "Y: Yes" by grade level AND The student's grade code matches the following: • 03: Grade 3 Numeric, 3 digits	Student Information > Pro > Homeless Homeless.startDate Homeless.endDate Homeless.unaccompanied Student Information > En
Of those homeless children/youth enrolled in your district, how many are unaccompanied Grade: 4	Reports total count of students enrolled in the school that have a homeless record overlapping the selected calendar year AND have an Unaccompanied Youth status of "Y: Yes" by grade level AND The student's grade code matches the following: • 04: Grade 4 **Numeric, 3 digits**	Student Information > Pro > Homeless Homeless.startDate Homeless.endDate Homeless.unaccompanieo Student Information > En



Data Element	Description	Location
Of those homeless children/youth enrolled in your district, how many are unaccompanied Grade: 5	Reports total count of students enrolled in the school that have a homeless record overlapping the selected calendar year AND have an Unaccompanied Youth status of "Y: Yes" by grade level AND The student's grade code matches the following: • 05: Grade 5 Numeric, 3 digits	Student Information > Pro > Homeless Homeless.startDate Homeless.endDate Homeless.unaccompanied Student Information > En
Of those homeless children/youth enrolled in your district, how many are unaccompanied Grade: 6	Reports total count of students enrolled in the school that have a homeless record overlapping the selected calendar year AND have an Unaccompanied Youth status of "Y: Yes" by grade level AND The student's grade code matches the following: • 06: Grade 6 Numeric, 3 digits	Student Information > Pro > Homeless Homeless.startDate Homeless.endDate Homeless.unaccompanieo Student Information > En
Of those homeless children/youth enrolled in your district, how many are unaccompanied Grade: 7	Reports total count of students enrolled in the school that have a homeless record overlapping the selected calendar year AND have an Unaccompanied Youth status of "Y: Yes" by grade level AND The student's grade code matches the following: • 07: Grade 7 Numeric, 3 digits	Student Information > Pro > Homeless Homeless.startDate Homeless.endDate Homeless.unaccompanied Student Information > En
Of those homeless children/youth enrolled in your district, how many are unaccompanied Grade: 8	Reports total count of students enrolled in the school that have a homeless record overlapping the selected calendar year AND have an Unaccompanied Youth status of "Y: Yes" by grade level AND The student's grade code matches the following: • 08: Grade 8 Numeric, 3 digits	Student Information > Pro > Homeless Homeless.startDate Homeless.endDate Homeless.unaccompanied Student Information > En



Data Element	Description	Location
Of those homeless children/youth enrolled in your district, how many are unaccompanied Grade: 9	Reports total count of students enrolled in the school that have a homeless record overlapping the selected calendar year AND have an Unaccompanied Youth status of "Y: Yes" by grade level AND The student's grade code matches the following: • 09: Grade 9 Numeric, 3 digits	Student Information > Pr > Homeless Homeless.startDate Homeless.endDate Homeless.unaccompanie Student Information > Er
Of those homeless children/youth enrolled in your district, how many are unaccompanied Grade: 10	Reports total count of students enrolled in the school that have a homeless record overlapping the selected calendar year AND have an Unaccompanied Youth status of "Y: Yes" by grade level AND The student's grade code matches the following: • 10: Grade 10 Numeric, 3 digits	Student Information > Pro > Homeless Homeless.startDate Homeless.endDate Homeless.unaccompanies Student Information > En
Of those homeless children/youth enrolled in your district, how many are unaccompanied Grade: 11	Reports total count of students enrolled in the school that have a homeless record overlapping the selected calendar year AND have an Unaccompanied Youth status of "Y: Yes" by grade level AND The student's grade code matches the following: • 11: Grade 11 Numeric, 3 digits	Student Information > Pro > Homeless Homeless.startDate Homeless.endDate Homeless.unaccompanies Student Information > En
Of those homeless children/youth enrolled in your district, how many are unaccompanied Grade: 12	Reports total count of students enrolled in the school that have a homeless record overlapping the selected calendar year AND have an Unaccompanied Youth status of "Y: Yes" by grade level AND The student's grade code matches the following: • 12: Grade 12 Numeric, 3 digits	Student Information > Pr > Homeless > Unaccomp Homeless.startDate Homeless.endDate Homeless.unaccompanie Student Information > Er
Section B: Primary Nighttime	Residence of Homeless Children/Youth	
Shelters, transitional housing, and awaiting foster care 12/10/2016	Reports total count of students enrolled in the school that have a homeless record overlapping the selected calendar year AND have the Primary Nighttime Residence field populated with 05: Shelters, transitional housing and awaiting foster care until Dec. 10, 2016. Numeric, 3 digits	Student Information > Property Nitrogenesis > Primary Nitrogenesis > Primary Nitrogenesis > Primary NightTi



Data Element	Description	Location
Shelters and transitional housing 12/10/2016	Reports total count of students enrolled in the school that have a homeless record overlapping the selected calendar year AND have the primary Nighttime Residence field populated with 01: Shelters and transitional housing. Numeric, 3 digits	Student Information > Pro > Homeless > Primary Ni Homeless.primaryNightTi
Doubled-Up	Reports total count of students enrolled in the school that have a homeless record overlapping the selected calendar year AND have the primary Nighttime Residence field populated with 02: Doubled-Up. Numeric, 3 digits	Student Information > Pro > Homeless > Primary Ni Homeless.primaryNightTi
Hotels/Motels	Reports total count of students enrolled in the school that have a homeless record overlapping the selected calendar year AND have the primary Nighttime Residence field populated with 03: Hotels/Motels. Numeric, 3 digits	Student Information > Pro > Homeless > Primary Ni Homeless.primaryNightTi
Unsheltered	Reports total count of students enrolled in the school that have a homeless record overlapping the selected calendar year AND have the primary Nighttime Residence field populated with 04: Unsheltered. Numeric, 3 digits	Student Information > Pro > Homeless > Primary Ni Homeless.primaryNightTi
Section C: Migratory- IDEA- LI		
Migratory children/youth	Reports total count of students enrolled in the school that have a non-expired migrant record that overlaps the selected calendar year Numeric, 3 digits	Student Information > Pro > Migrant Migrant.eligibilityExpiration
Children with disabilities (IDEA)	Reports total count of students enrolled in the school that have a locked IEP AND have start and end dates that overlap the selected calendar year AND The student's Special Ed Status (Student Information > General > Enrollments > Special Ed Fields) is marked as "Yes". If it is marked as "No" and the Special Ed Exit Date contains a date on or after the enrollment start date for the selected calendar, then do include in the total count. Otherwise, do not include in the total count.	Student Information > Sp General > Documents Plan.startDate Plan.endDate



Data Element	Description	Location
Limited English Proficient (LEP) Students	Reports total count of students enrolled in the school that have an English Learners (EL) record with a Program Status of "EL" or "Exited EL" AND	Student Information > Pro > English Learners (EL) Lep.identifiedDate Lep.exitDate
	The EL record has a start date on any date on or before the enrollment end date (or calendar end date if the enrollment end date is null) on the selected calendar OR an end date on any date on or after the enrollment start date on the selected calendar.	
	Numeric, 3 digits	
Section D: Received Services	from the McKinney-Vento Homeless Assistance Ac	t Subgrant
Age under 3	Reports total count of children/youth receiving services under age 3.	Student Information > Pro > Homeless > Homeless
	Age is calculated by the student's age on the enrollment end date (or calendar end date if the enrollment end date is null) for the school where the services are received.	Homeless.homelessServe
	Numeric, 3 digits	
Age 3-5 not K	Reports total count of children/youth receiving services ages 3-5 not K.	Student Information > Pro > Homeless > Homeless
	Includes children between ages 3 and 5 that are not enrolled in the 5-year-old Kindergarten that precedes 1st grade. If a 4-year-old is enrolled in 5-year-old Kindergarten, do NOT include them in this count.	Homeless.homelessServe
	Age is calculated by the student's age on the enrollment end date (or calendar end date if the enrollment end date is null) for the school where the services are received.	
	Numeric, 3 digits	

Detail CSV Format

The Detail CSV Format is provided to aid users in data analysis and troubleshooting. This format is not submitted to the state. The Student Focus report provides detailed information for Title I students actively enrolled in eligible schools.

Data Element	Description	Location
Year	Indicates the end year of the selected school year for which the report was generated.	System Administration > Calendar > Calendar > Calendar > End Date
	Numeric, 4 digits	Calendar.endYear



Data Element	Description	Location
District Code	Identification number assigned to the district by the Department of Public Instruction. Numeric, 4 digits	System Administration > Resources > District Information > District Number District.number
School Code	Identification number assigned to the school by the local district or by DPI. Numeric, 4 digits	System Administration > Resources > School > School Number School.number
Enrollment Start Date	Reports the student's enrollment start date at the school for the selected calendar Date field, 10 characters (MM/DD/YYYY)	Student Information > General > Enrollment > General Enrollment Information > Start Date Enrollment.startDate
Enrollment End Date	Reports the student's enrollment end date at the school for the selected calendar Date field, 10 characters (MM/DD/YYYY)	Student Information > General > Enrollment > General Enrollment Information > End Date Enrollment.endDate
Last Name	Reports the student's last name. Alphanumeric, 50 characters	Census > People > Demographics > Person Information > Last Name Identity.lastName
First Name	Reports the student's first name. Alphanumeric, 30 characters	Census > People > Demographics > Person Information > First Name Identity.firstName
Middle Name	Reports the student's middle name. Alphanumeric, 15 characters	Census > People > Demographics > Person Information > Middle Name Identity.middleName
State ID	Reports the student's state-assigned identification number. Numeric, 10 digits	Census > People > Demographics > Person Identifiers > State ID Person.stateID
Person ID	Reports the student's Campus-assigned identification number. Numeric, 6 digits	Census > People > Demographics > PersonID Identity.personID
Grade	Reports the grade levels included in the selected calendars. All grades in a given school are included. Alphanumeric, 2 characters	System Administration > Calendar > Calendar > Grade Levels Calendar.grade



Data Element	Description	Location
Homeless Start Date	Reports the Start Date for the selected homeless record	Student Information > Program Participation > Homeless
	Date field, 10 characters (MM/DD/YYYY)	Homeless.startDate
Homeless End Date	Reports the End Date for the selected homeless record	Student Information > Program Participation > Homeless
	Date field, 10 characters (MM/DD/YYYY)	Homeless.endDate
Homeless child/youth enrolled in district and unaccompanied	Reports 'Y' if the student has an active homeless record for the specified district and they are marked as unaccompanied.	Student Information > Program Participation > Homeless > Unaccompanied Youth
	Else report 'N'. Alphabetic, 1 character	Homeless.unaccompaniedYouth
Shelters, transitional housing, and awaiting foster care up to 12/10/2016	Reports 'Y' if the student's Primary Night Time Residence is marked as Shelter, Transitional Housing, or Awaiting Foster Care AND the homeless record is on or before 12/10/2016. Else report 'N' Alphabetic, 1 character	Student Information > Program Participation > Homeless > Primary Night Time Residence Homeless.primaryNighttimeResidence
Shelters and transitional housing after 12/10/2016	Reports 'Y' if the student's Primary Night Time Residence is marked as Shelter or Transitional Housing AND the homeless record is after 12/10/2016. Else report 'N' Alphabetic, 1 character	Student Information > Program Participation > Homeless > Primary Night Time Residence Homeless.primaryNighttimeResidence
Doubled-Up	Reports 'Y' if the student's Primary Night Time Residence is marked as Doubled-Up. Else report 'N'	Student Information > Program Participation > Homeless > Primary Night Time Residence
	Alphabetic, 1 character	Homeless.primaryNighttimeResidence



Data Element	Description	Location
Hotels/Motels	Reports 'Y' if the Primary Night Time Residence status is marked as Hotels/Motels. Else report 'N'	Student Information > Program Participation > Homeless > Primary Night Time Residence Homeless.primaryNighttimeResidence
	Alphabetic, 1 character	, , ,
Unsheltered	Reports 'Y' if the Primary Night Time Residence status is marked as Unsheltered. Else report 'N'	Student Information > Program Participation > Homeless > Primary Night Time Residence
	Alphabetic, 1 character	Homeless.primaryNighttimeResidence
Migratory children/youth	Reports 'Y' if the student enrolled in the school has a non-expired migrant record that overlaps the selected calendar year. Else report 'N'	Student Information > Program Participation > Migrant Migrant.lastQualifyingArrivalDate Migrant.eligibilityExpirationDate
	Alphabetic, 1 character	
Children with disabilities (IDEA)	Reports 'Y' if the student enrolled in the school has a locked IEP AND has start and end date that overlap the selected calendar year AND	Student Information > Special Education > General > Documents Plan.startDate Plan.endDate
	The student's Special Ed Status (Student Information > General > Enrollments > Special Ed Fields) is marked as "Yes". If it is marked as "No" and the Special Ed Exit Date contains a date <i>on or after</i> the enrollment start date for the selected calendar, then <i>do</i> include in the total count. Otherwise, do <i>not</i> include in the total count. Else report 'N'	
	Alphabetic, 1 character	



Data Element	Description	Location
Limited English Proficient (LEP) Students	Reports 'Y' if the student enrolled in the school has an English Learners (EL) record with a Program Status of "EL" or "Exited EL". AND The EL record has a start date on any date on or before the enrollment end date (or calendar end date if the enrollment end date is null) on the selected calendar OR an end date on any date on or after the enrollment start date on the selected calendar. Else reports 'N' Alphabetic, 1 character	Student Information > Program Participation > English Learners (EL) Lep.identifiedDate Lep.exitDate
Receiving Services from McKinney-Vento Homeless Assistance Act Subgrant	Reports 'Y' if the student has received services from the McKinney-Vento Homeless Assistance Act Subgrant (See Section D - DE11 and DE12). Else reports 'N' Alphabetic, 1 character	Student Information > Program Participation > Homeless > Homeless Served Homeless.homelessServed