

## **Enrollments (Nebraska)**

Last Modified on 10/21/2024 8:20 am CD7

General Enrollment Information | State Reporting Fields | Special Education Fields

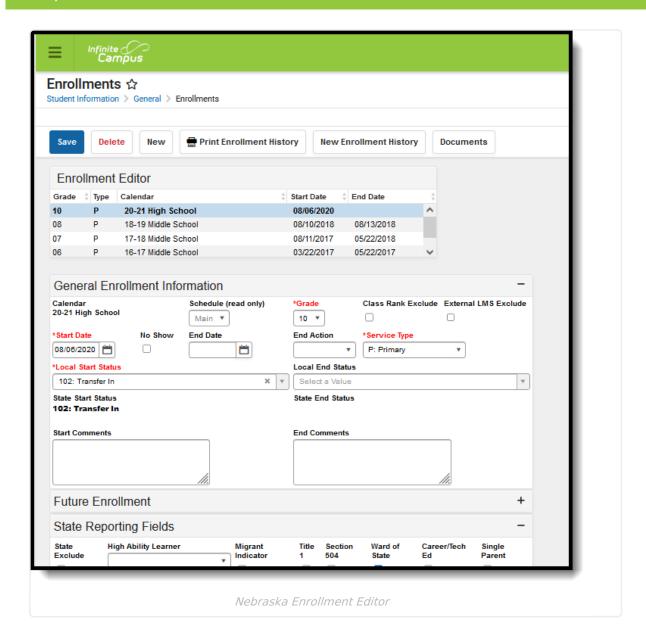
Tool Search: Enrollments

The Enrollment tool displays all occurrences of a student's enrollment in the district. Because this is a historical view, this list could be long.

Enrollments are listed by grade level first, then by enrollment start date. To reorder the list of enrollments, click the blue headers in the Enrollments Editor list. Enrollment records can be sorted by Grade, Calendar, Start Date, or End Date.

See the core Enrollments article for information on necessary tool rights, available Ad hoc fields, and guidance on adding and printing Enrollment records.

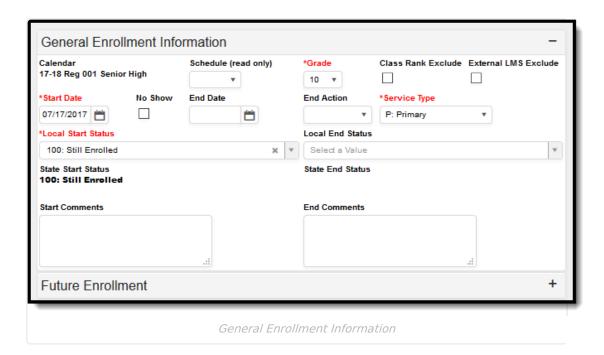




## **General Enrollment Information**

The General Enrollment Information editor describes the calendar, schedule, grade, start/end date and reason for the creation or ending of the enrollment record.





The following table describes each field within the General Enrollment Information editor:

Field	Description
Calendar	The calendar assigned to the enrollment record.
Schedule	The schedule assigned to the enrollment record.
Grade	The student's grade level.
Class Rank Exclude	Excludes the enrollment record from being included in class rank calculations.
Start Date	The start date of the enrollment record.
No Show	Indicates the student was a no show. This field will often exclude the enrollment record from being included in state reports.
End Date	The end date of the enrollment record.
End Action	Indicates whether the student was promoted, demoted or retained following the end of the enrollment record.
Service Type	Indicates the type of service the student receives.
Start Status	Indicates the reason for starting a new enrollment record.



Field	Description
End Status	Indicates the reason for ending the enrollment record.
	The following end statuses allow class rank to be calculated on the student transcript:  • 210 - Completer with Regular Diploma  • 211 - Completer Diploma Alt Graduation Credentials  • 299 - End of School Year
Start Comments	Comments about creating the enrollment record.
End Comments	Comments about ending the enrollment record.

## **State Reporting Fields**

The State Reporting Fields editor contains data elements used in state reporting extracts and federal reporting.

The following are fields that display in Nebraska State Reports. Field names which are underlined display as dropdown lists in the product with a list of available options appearing below the table.

The Reports Used In column details which state reports draw from each field. Each report name is a link that leads to that report's page, which includes tables of options for each field if they appear as dropdown lists in Campus.

Field	Description	Database Location
State Exclude	Excludes the enrollment record from being included in state and federal reports.	Enrollment.stateExclude
High Ability Learner	Indicates whether the student is participating in gifted and talented programming.	Enrollment.giftedTalented
Title 1	Indicates if the student is served by Targeted Assistance or a School-wide Title 1 program.	Enrollment.title1
Section 504	Indicates if the student is a qualified individual under Section 504 of the Rehabilitation Act.	Enrollment.section504
Ward of State	Indicates if the student is considered a Ward of the State.	Enrollment.stateWard



Field	Description	Database Location
Single Parent	Indicates if the student is a Single Parent.	Enrollment.singleParent
Directory Opt Out	Indicates if the student has opted out of the Directory Information.	
Immigrant	Indicates the student's immigrant status.	Enrollment.immigrant
Targeted Assistance	Indicates the student receives a majority of Title 1 services at a non-public school.	Enrollment.targetedAssistance
Home District	Reports the student's district of residence based on the student's household address.	Enrollment.residentDistrict
Serving District	Reports the school district where the student receives services.	Enrollment.servingDistrict
Enrollment Options	Identifies students who may be taking courses outside of their home district/school or residing outside of their school/district boundaries.	Enrollment.options
School of Assignment	Indicates the school to which the student is assigned.	CustomStudent.value Enrollment.schoolofAssignment
Resident School	Indicates the school number the student should attend based on their address. This is required when the student is contracted in or contracted out.	Enrollment.facilityCode
Expected Grad High School	Indicates the High School from which the student is expected to graduate.	
Secondary School	When this field is populated, reports the student's information to this new school as an override to the current school.	
Resident Status	Indicates the student's resident status in the district.	Enrollment.stateAid
Admission Status	Indicates the student's current admission status.	Enrollment.stateFundingCode



Field	Description	Database Location
Percent Enrolled	Reports the full-time equivalent for this student's assignment to a school for services or instruction in whole numbers.	Enrollment.percentEnrolled
Homeless	Indicates the homeless status of the student.	Enrollment.homeless
Homeless Start Date	Entered date reflects when the student became homeless.	CustomStudent.value Enrollment.homelessStartDate
District Accountable	Indicates if the student should be considered in district-level Adequate Yearly Progress (AYP) calculations.	CustomStudent.value Enrollment.districtAccountable
School Accountable	Indicates if the student should be considered in school-level AYP calculations.	CustomStudent.value Enrollment.schoolAccountable
AYP Grade	Indicates the grade that is used for AYP calculations.	CustomStudent.value Enrollment.aypGrade
Title 1		
Reading	Indicates the student received/is receiving Title 1 Reading or English Language Arts services at any time during the school year.	Enrollment.title1Reading
Math	Indicates the student received/is receiving Title 1 Math services at any time during the school year.	Enrollment.title1Math
Science	Indicates the student received/is receiving Title 1 Science services at any time during the school year.	Enrollment.title1Science
Civics	Indicates the student received/is receiving Title 1 Social Studies services at any time during the school year.	Enrollment.title1Civics
History	Indicates the student received/is receiving Title 1 History services at any time during the school year.	Enrollment.title1History
Geography	Indicates the student received/is receiving Title 1 Geography services at any time during the school year.	Enrollment.title1Geography

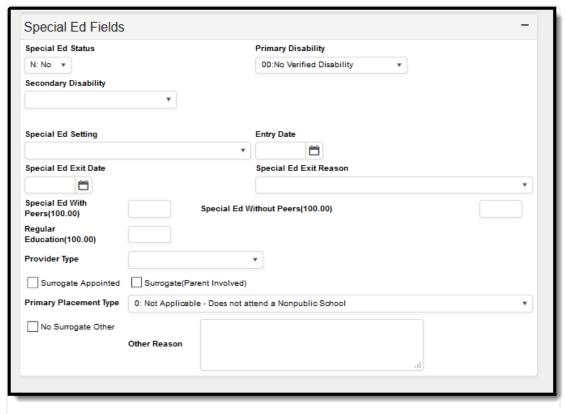


Field	Description	Database Location
Guidance Counseling	Indicates the student received/is receiving Title 1 Guidance Counseling services at any time during the school year.	Enrollment.title1GuidanceCounseling
Health	Indicates the student received/is receiving Title 1 Health services at any time during the school year.	Enrollment.title1Health
Nutrition	Indicates the student received/is receiving Title 1 Nutrition services at any time during the school year.	Enrollment.title1Nutrition
Social Work	Indicates the student received/is receiving Title 1 Social Work services at any time during the school year.	Enrollment.title1SocialWork
Early Childhood Education	Indicates the student received/is receiving Title 1 Early Childhood Education services at any time during the school year.	Enrollment.title1EarlyChildhoodEd
Voc/Career	Indicates the student received/is receiving Title 1 Vocational/Career services at any time during the school year.	Enrollment.title1VocationalCareer
Support Other	Indicates the student received/is receiving other Title 1 services at any time during the school year.	Enrollment.title1SupportOther
Support Other Desc.	Describes the other Title 1 service the student receives.	Enrollment.title1SupportDescription

## **Special Education Fields**

The Special Ed Fields editor contains all Special Education items that need to be indicated on a student's enrollment record for state and local reporting purposes.





Special Ed Fields

Field	Description	Database Location
Special Ed Status	Identifies the student as receiving special education services for the selected enrollment.	Enrollment.specialEdStatus
Primary Disability	Reports the student's main disability for which the student is receiving services.	Enrollment.disability1
Secondary Disability	Reports the student's secondary disability for which the student is receiving services.	Enrollment.disablity2
Tertiary Disability	Reports the student's third disability for which the student is receiving services.	Enrollment.disability3
Vision Disability	Indicates the student's vision impairment.  • Blind  • Legally Blind  • Partially Blind	Enrollment.disability4



Field	Description	<b>Database Location</b>
Hearing Disability	Indicates the student's hearing impairment.  • Deaf (Severe/Profound)  • Hard of Hearing (Mild/Moderate)	Enrollment.disability5
Special Ed Setting	Selection indicates where the student's special education services are administered.	Enrollment.specialEdSetting
Special Ed Exit Date	The date the student stopped receiving special education services.	Enrollment.spedExitDate
Special Ed Exit Reason	Lists the reason the student stopped receiving special education services.	Enrollment.spedExitReason
Special Ed with Peers (100.00)	Indicates the percentage of time the student receives special education services with other students.	Enrollment.spedWithRegEdPeer
Special Ed without Peers (100.00)	Indicates the percentage of time the student receives special education services without other students.	Enrollment.spedWithoutRegEdPeer
Regular Education (100.00)	Indicates the amount of time the student receives regular education instruction.	Enrollment.regularEducation
Provider Type	Indicates the type of school where the student receives instruction.  • 1 - Resident School or District  • 2 - Another School or District  • 3 - Other Provider	Enrollment.providerType
Surrogate (Parent Involved)	Indicates that a surrogate was appointed to a student receiving special education services and the student's parent is also involved.	Enrollment.noSurrogateParent
Primary Placement Type	Designates the nonpublic placement status of special education students.	Enrollment.primaryPlacementType